2017-2018 BUDGET



CITY COUNCIL Christopher T. Eveleth, Mayor Susan J. Osika, Mayor Pro-Tem Loreen F. Bailey Burton D. Fox Elaine M. Greenway Daniel Law Robert J. Teich, Jr.

INDEX

MANAGER'S LETTER	Introduction
COMMUNITY PROFILE	1
LOCAL GOVERNMENT PRIMER	2-4
GRAPHIC PRESENTATIONS	
Population	5
General Fund Revenues	6-7
General Fund Expenditures	8

GENERAL FUND

Revenues	9
Expenditures By Department	10
Financial Summary	11

Department Narratives/Expenditure Detail:

•

City Council	12-13
City Manager	14-15
Finance	16-17
Assessing	18-19
Attorney	20-21
Clerk	22-23
Human Resources	24-25
Treasurer	26-27
Information Technology	28-29
Buildings and Grounds Maintenance	30-31
General Administration	32-33
Police	34-35
Fire and Emergency Medical	36-37
Building and Safety	38-39
Public Works	40-41
Leaf/Brush Collection	42-43
Parking	44-46
Community Development	47-48
Parks	49-51
Transfers and Other Financing Uses	52

INDEX

SPECIAL REVENUE FUNDS

Major Street Narrative	53
Revenue By Class	54
Expenditure By Line Item	55-57
Local Street Narrative	58
Revenue By Line Item	59
Expenditure By Line Item	60
Map of Trunklines, Major, and Local Streets	61
Community Development Block Grant Fund Narrative	62
Revenue By Class	63
Expenditure By Line Item	64
Façade Narritive	65
Revenue By Class	66
Expenditure By Line Item	67
Housing Narrative	68
Revenue By Class	69
Expenditure By Line Item	70
Historical Commission Narrative	71 72
Revenue By Class	72
Expenditure By Line Item	73

DEBT SERVICES FUNDS

General Obligation Debt	74-75

ENTERPRISE FUNDS

Fund Narratives/Expenditure Detail:

Transportation	76-78
Sewer	79-82
Water	83-87
Wastewater	88-91
Fleet Maintenance	92-94

.

COMPONENT UNITS

Fund Narratives/Expenditure Detail:

Brownfield Authority:District 3	95
Brownfield Authority:District 9	96
Brownfield Authority:District 11	97
Brownfield Authority: District 12	98
Brownfield Authority: District 17	99
Brownfield Authority Revenue by Source	100
Brownfield Authority Expense by District	101
Downtown Development Authority	102-105

CAPTIAL PROJECT FUNDS

Street Program



301 W. MAIN · OWOSSO, MICHIGAN 48867-2958 · (989) 725-0599 · FAX (989) 723-8854

April 3, 2017

Dear Honorable Mayor and Councilmembers:

This constitutes my recommendations to be reviewed as the proposed financial and operations plan and enhanced budget proposal allocating resources and defining expenditure priorities. Pursuant to the *Charter of the City of Owosso*, I transmit a recommended budget for the Fiscal Year (FY) 2017-18, beginning July 1, 2017. The council will now hold a public hearing at least one week before adoption.

Basis of Budgeting

The FY2017-18 budget incorporates the *Michigan Uniform Chart of Accounts* as required under Michigan Public Act 451 of 1982 as amended.

Each section of the budget lists FY2015-16 actual, FY2016-17 budget, FY2016-17 year-to-date (July 1, 2016 thru January 31, 2017, and proposed FY2017-18 budget. The budget format provides a basis for a comparative analysis of expenditures and appropriations by fund, department, activity, and line item classification.

Owosso's financial structure is made up of the general fund and many funds which have specific purposes, generally being for legal and accounting purposes and not for budgetary purposes. Those which require addressing are major and local streets; historical; downtown development; brownfield redevelopment; building authority; and water supply, sewerage disposal and wastewater collection and treatment.

Other funds of the city can be characterized as trust and agency funds and may be excluded from primary budget consideration.

The basis of budgeting is the same as the basis of accounting used in the city's audited financial statements, except for enterprise funds (water, wastewater and wastewater treatment). Enterprise funds are budgeted on a modified acccrual basis but are audited on a full accrual basis.

General Fund budget, which supports many day-to-day activities of the city, is \$7,409,531, representing a decrease of \$313,519 from the current year's budget, prior to some anticipated amendments to the current budget. The proposed general fund budget is balanced by adding \$117,717 to the general fund balance.

General fund capital outlays for FY2017-18 include voting equipment, server upgrades and a police vehicle. From the fleet maintenance fund, more than \$452,540 is budgeted for new trucks and equipment (two double axle dump trucks with scrapers, two single axle dump trucks with scrapers, a one and a half ton dump truck, a trailer mounted vacuum excavator, a grooming lawnmower and new radios). A mini-fire pumper was proposed for this year's budget: however, the total cost would have meant using fund balance. Instead the mini-pumper will be purchased next year, using \$105,000 of the \$117,717 of additional fund balance from this budget.

Setting the Stage for Fiscal Year 2017-18

The local economy appears to be improving in the area of employment. This is beginning to spill over into the real estate market with the average home sale price increasing by 1.6%. Income from property taxes will increase an estimated \$111,200 in the coming fiscal year.

Constitutional state revenue sharing is expected to increase by \$15,279 and statutory now known as local community stabilization by \$123,000. Service charge revenues have increased because of ambulance revenues, but so have ambulance operating expenses.

Financial difficulties are only going to continue and will actually increase, as this is part of the structural problem with the municipal finance model in Michigan, defined by these and other factors:

- no upside for a built-up, older community with no open land;
- no big development to boost revenue from local taxation;
- no substantial increase in taxable value of property;
- tax abatements which reduced annual income;
- property tax cannot, by Michigan constitution, ever return to past levels;
- state constitutional limitations and the Headlee Amendment rollbacks do not provide for sufficient millage rate restoration even by voter initiative or approval; and
- our only option is to work within inflation-based revenue growth.

Other funds

Street funding has improved with the approval of the \$10,000,000 bond issue. State gas and weight tax revenues should remain about the same as in 2016-17 at \$1,114,000. State compensation for trunkline maintenance is being cut by \$14,400 to \$39,600. The city has as aggressive street reconstruction and resurfacing program:

Chipman Street, South Street to Stewart Street	\$1,080,000
Stewart Street, Chestnut Street to Chipman Street	\$714,400
Chipman Street, Oliver Street to King Street	\$113,100
Chipman Street, Spring Street to Harding Street	\$93,800
Oliver Street, Washington Street to Oak Street	\$1,077,000
Center Street, King Street to North Street	\$178,000
Total	\$3,256,300

Water and wastewater funds remain stable as far as operations go. The water fund includes replacing the Hintz well \$125,000 and water main replacements in conjunction with street projects:

Chipman Street, South Street to Stewart Street	\$450,000
Stewart Street, Chestnut Street to Chipman Street	\$450,000
Chipman Street, Oliver Street to King Street	\$27,000
Oliver Street, Washington Street to Gould Street	\$715,000
Total	\$1,532,000

The water fund will see approximately \$2,068,000 in capital outlays with over \$1.6-million for water main replacements, the Hintz Road well replacement, and sanitary sewer overflow measures. The wasterwater fund includes \$972,000 in capital outlay including \$410,000 for the primary clarifier rehabilitation which is underway, sludge thickener rehabilitation and SCADA monitoring. The sewer fund has approximately \$694,310 in capital outlays including sewer upgrades, lift station upgrades, a portable generator and sanitary sewer overflow monitoring equipment.

Fiscal Practices

The budgets of the past few years and this coming year are mostly about staying on course toward meeting the city's primary goals, addressing its priorities, and making significant progress even in difficult times.

The financial and operating plan has the objective of ensuring that this local government can provide the necessary governmental services essential to the public health, safety and welfare on an ongoing and sustainable basis and protects the continued financial viability of this local government.

Having completed FY2015-16 with a positive cash flow and an excellent end-of-year financial report (audit), the city should seek a Standard & Poor's bond rating upgrade from A to AA. This would allow the city to borrow money at a reduced cost.

I respectfully submit this budget.

Donald D. Crawford

Donald D. Crawford City Manager

COMMUNITY PROFILE

The name Owosso was adapted in 1840 from the name of a famous Chippewa Indian chieftain called "Wasso".

Owosso, the largest city in Shiawassee County, with a population of 15,194 (2010 Census) and area equal to 4.45 square miles, is a widely diversified industrial and commercial center in the midst of a highly agricultural county.

It became an incorporated city in 1859, and early founders and planners may have had an eye to the future of the community. Shade trees were planted in the early days, and Owosso's many tree-lined streets testify to the thoughtfulness of these plantings.

The main streets, now the business district of the community, were planned wide enough to alleviate congestion, so prevalent in other cities.

Owosso is an attractive place in which to live and work, and its short distance from other major Michigan markets make it an ideal mid-Michigan location for commerce and industry.

There are 120 acres of parks and playgrounds in Owosso, as well as two auditoriums for the performing arts, an outdoor amphitheater, and an art museum. Recreation in the area includes a four-mile river walkway, roller-skating rink, skate boarding, an in-city lake for fishing, golf courses and many other facilities for sports and fitness.

Within a 90 minutes' drive of Owosso lie Lansing, Flint and Detroit, offering area residents enhanced educational, cultural, and recreational opportunities, including access to professional sporting events.

LOCAL GOVERNMENT PRIMER FOR CITIZENS

The City of Owosso operates under the council-manager form of government. Simply stated, all power is concentrated in the city council that employs a city manager to implement its policies and oversee the day to day operations of the city.

The limits of local government authority are determined by the state constitution, statutes, and the charter approved by voters in 1964. City council exercises this authority through the adoption of ordinances and policies, including the annual budget. Some provisions of the charter and ordinances establish other boards and commissions with responsibility for making recommendations or decisions concerning city policies and overseeing certain programs and activities of the city. The City also participates in several regional boards and commissions which implement regional agreements that cooperatively provide services for the entire area. In Owosso, the boards and commissions are:

BOARD OR COMMISSION	PURPOSE
Board of Review	Hears appeals from property owners regarding their tax assessments
Brownfield Redevelopment Authority	Uses financing mechanisms to redevelop obsolete and contaminated industrial and commercial properties
Building Authority	Finances construction of public improvements on which lease revenues can be generated
Building Board of Appeals	Makes decisions concerning variances from the provisions of various construction codes
Cable Access Advisory Commission	An advisory body with regard to all aspects of the public access cable service in the City of Owosso
Downtown Development Authority	Plans for and promotes the central business district
Downtown Historic District Commission	Oversees implementation of the State Historic District encompassing the downtown
Employees Retirement System Board of Trustees	Oversees the administration of the City retirement system, including investment of its funds
Historical Commission	Oversees Curwood Castle, Gould House, Comstock Cabin, Paymaster building and

Local Development Finance Authority

Mid-County Wastewater Treatment Plant Review Board

Owosso Parks and Recreation Commission

Planning Commission

Shiawassee Airport Board

Shiawassee Area Transportation Agency (SATA)

Shiawassee Council on Aging

Shiawassee District Library

Westown Corridor Improvement Authority

Zoning Board of Appeals

collection of historical artifacts

Fosters industrial development through the use of financing mechanisms necessary to develop supportive public infrastructure

Makes decisions concerning the Plant governed by the 1977 Agreement between the Cities of Corunna and Owosso and the Townships of Caledonia and Owosso

Plans for quality park and recreation opportunities based upon cost, efficiency and community need

Makes recommendations to City Council regarding the zoning ordinance and zoning map

Oversees all areas of operation of the Owosso Community Airport

Owns, operates and finances public transit systems in conjunction with other municipalities

Provides services to area senior citizens

Offers a variety of formats, materials, and services to provide for the informational and educational needs of the community members and to encourage the appreciation of reading

Plans for and promotes the revitalization and redevelopment of commercial properties located in the Westown Corridor Improvement District

Makes decisions concerning variances from the provisions of the zoning ordinance

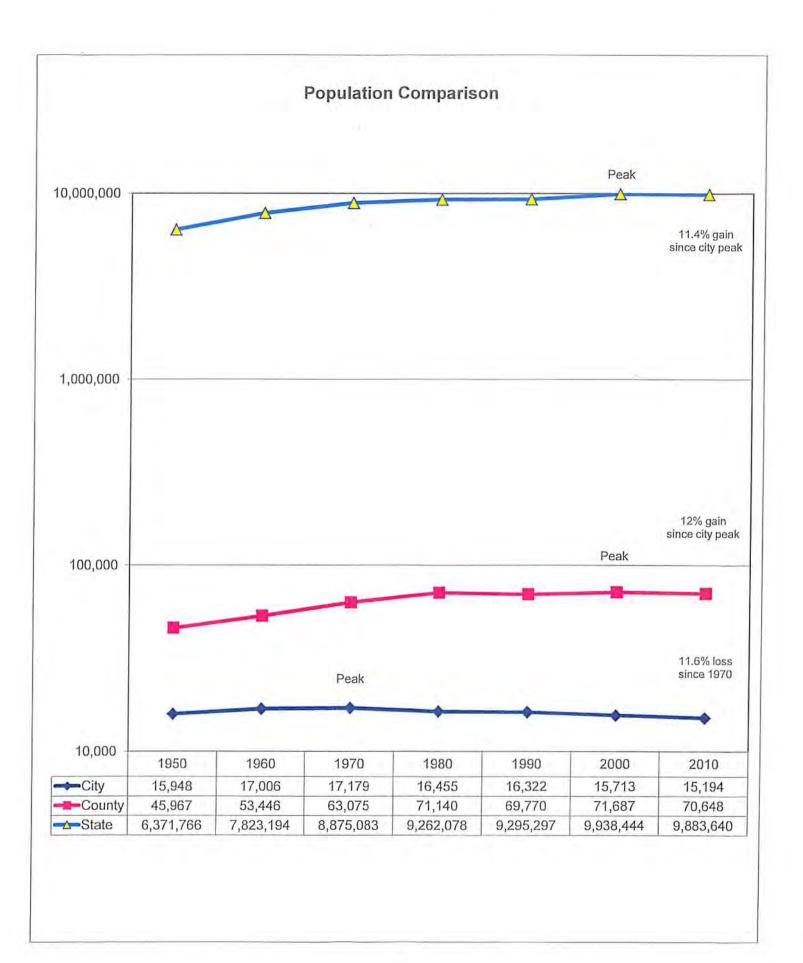
These boards and commissions include citizens from the community and offer an opportunity for residents to become involved in city government.

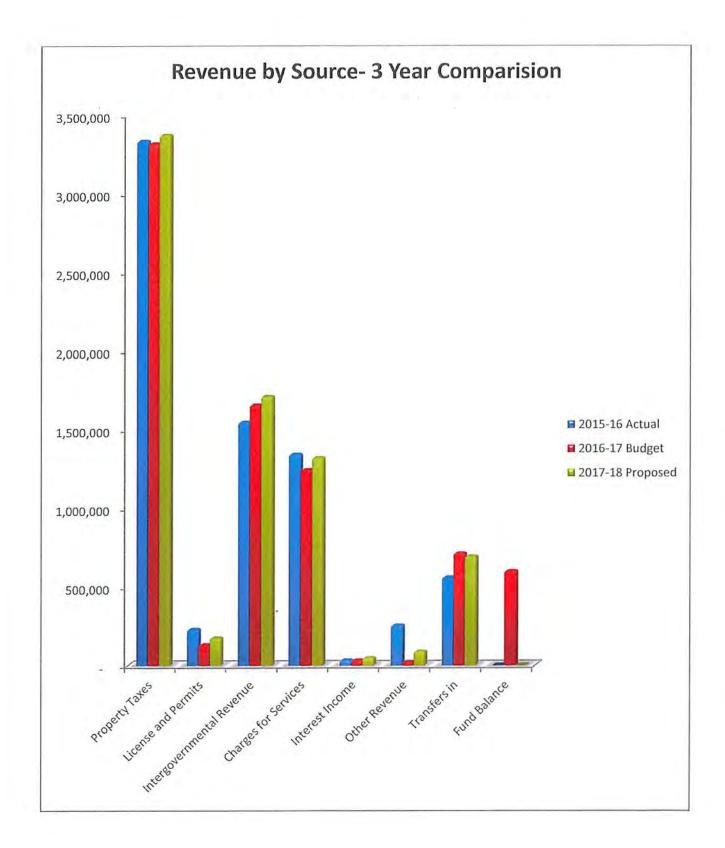
On occasion the City Council will establish ad-hoc committees who, unlike the boards and commissions referenced above are not long standing committees but instead are established to serve and carry out a specific purpose for the council. In May 2008 the City Council established The Blue Ribbon Committee, a group of community residents appointed by the City Council for the purpose of creating a cohesive forward vision for the City of Owosso. This committee set a vision for Owosso's future and defined a strategic direction for attaining that vision so that each citizen may enjoy a high quality of life and a strong sense of place and pride in our community. The Blue Ribbon Committee successfully completed its work and presented its report to the City Council on January 5, 2009.

Citizen involvement and input is an important component of the democratic system of government. Many of the major decisions that the city council makes follow public hearings in which citizens comment is received. In fact, public hearings are the first item on the city council's agenda for its meetings. After public hearings, citizens are also provided two opportunities to make comments to the council about any issue of interest to them. Further, residents may choose to write to council or staff members, call them with their questions or concerns, or comment through the City website at www.ci.owosso.mi.us.

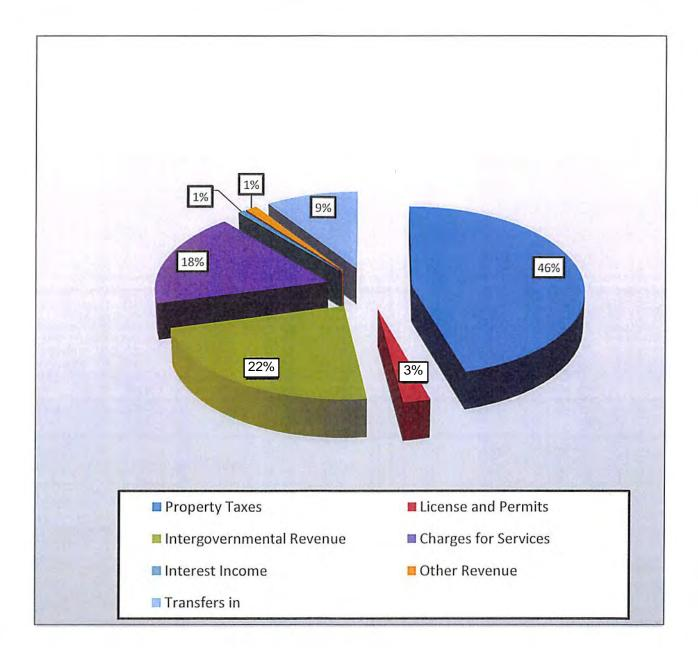
Once the city council has enacted an ordinance or established a policy, it is the job of the city manager to insure that it is implemented. In many cases, this will involve directing staff employed for that purpose and overseeing their actions. Many of the decisions of the city council involve the basic municipal services which the city is in the business of providing –public safety, streets and roads, parks, utilities and the like. As a result, much of the activity of city staff is for the purpose of insuring that these services are effectively provided.

To pay the bills associated with its operations, the city must generate revenue. While most people think of the property tax as the primary source of money for city operations, in fact this tax only covers the cost of providing police and fire services. Other major sources of funding for the city are water and sewer charges and the local share of state taxes, such as the gas and weight tax and sales tax. These taxes and fees comprise the majority of the dollars necessary to finance city operations.

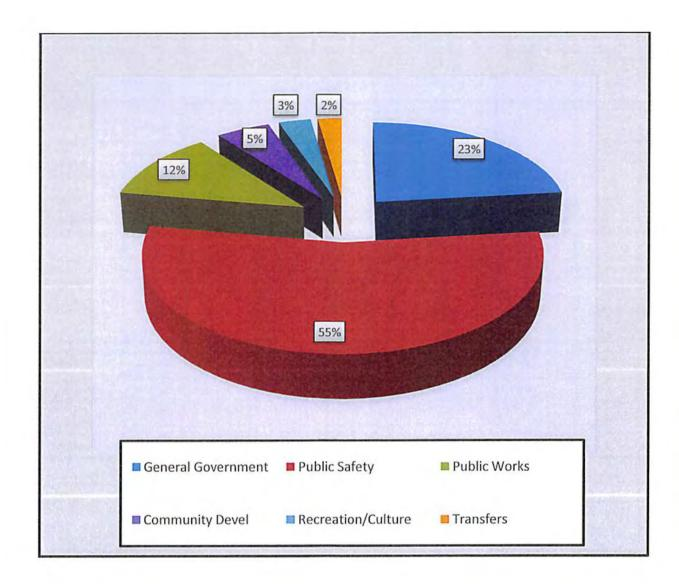




GENERAL FUND BUDGETED REVENUE BY SOURCE AS A PERCENTAGE OF TOTAL REVENUE



GENERAL FUND BUDGETED EXPENDITURES AS A PERCENTAGE OF TOTAL EXPENSE



	2015-16 ACTIVITY	2016-17 ORIGINAL	2016-17 ACTIVITY	2017-18 REQUESTED
DESCRIPTION		BUDGET	THRU 01/31/17	BUDGET
Fund 101-GENERAL FUND				
GENERAL PROPERTY TAX	3,217,009	3,208,800	3,312,992	3,320,00
FRAILER PARK TAXES	865	800	519	80
NDUSTRIAL/COMMERCIAL FACILITIES TAX	28,114	21,400	28,480	21,65
OBSOLETE PROPERTY REHAB TAXES(OPRA)	234	1,875	1,954	1,95
NEIGHBORHOOD ENTERPRISE ZONE REHAB TAXES	358	-	9,122	-
ADMINISTRATION FEES	69,413	67,500	50,744	68,90
COLLECTION & INTEREST ON TAXES	18,472	18,500	5,467	18,50
PERMITS-BUILDING	143,155	70,000	72,464	107,74
LIQUOR LICENSES	9,052	9,600	9,706	9,70
PERMITS-ELECTRICAL	23,950	17,500	15,870	18,00
PERMITS-PLUMBING & MECHANICAL	49,985	33,000	38,005	38,00
MISCELLANEOUS LICENSES	3,205	2,300	873	2,00
PERMITS-HANDGUNS	880	650	435	50
	33	50	-	
DOG LICENSES		59,000	122,917	63,7
LOCAL COMMUNITY STABILIZATION SHARE	1,546,703	1,598,200	817,329	1,587,6
REVENUE SHARING-CONSTITUTIONAL	1,540,703 9,500	1,558,200	3,000	11,0
VACANT PROPERTY REGISTRATION/INSPECTION	9,300 70,712	62,000	31,863	62,0
CHARGE FOR SERVICES RENDERED		2,000	741	2,0
DUPLICATING SERVICES	1,900		225	2,0
RENTAL REGISTRATION	1,325	1,100		253,0
AMBULANCE CHARGES	253,987	225,000		2,4
AMBULANCE CHARGES	2,100	2,400		2,4 340,8
AMBULANCE MILEAGE CHARGES	340,873	295,000		
AMBULANCE/ ADVANCED LIFE SUPPORT CHARGES	486,003	475,000		475,0
FIRE SERVICES	4,000	1,000		3,0
CHARGE FOR SERVICES - SALES	5,347	6,000		5,0
CABLE TELEVISION FRANCHISE FEES	114,130	115,000	58,428	114,0
TREE PLANTING	250	-	-	-
RECREATION	598	550		5
PARKING VIOLATIONS	6,577	6,800		6,5
PARKING LEASE INCOME	16,623	13,900		15,0
ORDINANCE FINES & COSTS	26,392	25,800		26,0
DRUG FORFEITURES-ADJUDICATED	-	-	677	-
INTEREST INCOME	35,023	35,000	25,231	49,0
INTEREST INCOME-RESTRICTED ASSETS	3	-	1	-
RENTAL INCOME	1,265	1,500	740	1,5
SALE OF FIXED ASSETS	3,157	5,000	77,112	5,0
DONATIONS-PRIVATE	3,265	10,000	25	-
DONATIONS-CATS	-	-	2,772	2,7
INSURANCE REFUNDS	235,700	-	-	75,0
RECOVERY OF BAD DEBTS	5,205	4,500	4,374	4,5
MISCELLANEOUS	8,249	2,500	799	2,5
WASTEWATER UTIL. ADMIN REIMB	176,002	211,450	72,129	211,4
CITY UTILITIES ADMIN REIMB	268,500	365,900		365,9
DDA/OBRA REIMBURSEMENT	2,825	4,475		4,4
ACT 51 ADMIN REIMBURSEMENT	113,125	131,000		110,9
		600,000		-
APPROPRIATION OF FUND BALANCE	-	000,000		

DESCRIPTION	2015-16 ACTIVITY	2016-17 Original Budget	2016-17 ACTIVITY THRU 01/31/17	2017-18 REQUESTED BUDGET
APPROPRIATIONS - FUND 101				
Dept 101-CITY COUNCIL	3,144	4,300	1,737	4,300
Dept 171-CITY MANAGER	129,339	136,900	74,819	164,384
Dept 201-FINANCE	119,021	165,550	58,772	245,648
Dept 209-ASSESSING	110,989	122,700	62,485	119,576
Dept 210-CITY ATTORNEY	127,192	140,000	61,792	120,000
Dept 215-CLERK	175,866	262,975	135,675	197,890
Dept 226-HUMAN RESOURCES	174,802	222,425	104,630	216,609
Dept 253-TREASURY	257,528	242,950	141,409	98,712
Dept 258-INFORMATION & TECHNOLOGY	106,086	193,900	77,756	127,995
Dept 265-BUILDING & GROUNDS	80,800	106,650	51,492	100,468
Dept 299-GENERAL ADMIN	374,065	309,750	347,285	304,621
Dept 300-POLICE	1,841,254	2,042,150	1,059,107	2,066,691
Dept 335-FIRE	1,931,040	2,202,475	1,002,033	1,900,570
Dept 370-BUILDING AND SAFETY	185,849	209,400	113,815	235,950
Dept 441-PUBLIC WORKS	556,244	566,900	521,183	588,607
Dept 528-LEAF AND BRUSH COLLECTION	199,482	261,000	32, 9 17	229,000
Dept 585-PARKING	115,604	46,000	11,644	49,000
Dept 728-COMMUNITY DEVELOPMENT	104,411	119,775	59,510	134,344
Dept 756-PARKS	205,414	189,850	83,721	220,900
Dept 966-TRANSFERS OUT	148,149	177,400	25,580	166,550
Dept 999-OTHER FIN USES-FUND BALANCE	-	-	-	117,717
APPROPRIATIONS - GENERAL FUND	6,946,279	7,723,050	4,027,362	7,409,531

GENERAL FUND 2017-2018 FINANCIAL SUMMARY

Estimated Revenue Sources

Property Taxes	\$ 3,431,801
License and Permits	175,978
Intergovernmental Revenue	1,651,454
Charges for Services	1,318,873
Interest Income	49,000
Other Revenue	89,700
Transfers In	692,725
Other Finance Sources-Fund Balance Building	

Total Budgeted Revenue Sources

\$ 7,409,531

Estimated Expenditures

Council City Manager Finance Assessing City Attorney City Clerk Human Resources Treasury Information Technology Building/Grounds General Admin Police Fire Building/Planning Public Works Leaf & Brush Collection Parking Community Development Parks Transfers Out Other Finance Uses-Fund Balance Total Budgeted Expenditures	 \$ 4,300 164,384 245,648 119,576 120,000 197,890 216,609 98,712 127,995 100,468 304,621 2,066,691 1,900,570 235,950 588,607 229,000 49,000 134,344 220,900 166,550 117,717 	<u>\$ 7,409,531</u>
Budgeted Net Revenue (Expenditures)		\$-
Estimated Fund Balance		
Fund Balance at June 30, 2016 (Audited)		\$ 4,449,096
Estimated Change in Fund Balance at June 30, 2017		600,000
Estimated Fund Balance at June 30, 2016		\$ 3,849,096
Estimated Change in Fund Balance at June 30, 2017		117,717
Estimated Fund Balance at June 30, 2017		\$ 3,966,813

community and the operation of its city government promote ned promote ned promote ned pursue Set policies for service delivery and governance Pursue Receive citizen input through public hearings and other means 1 Employ a city manager and city attorney and appoint boards and commissions 20 Adopt an annual budget 20 Approve major purchases and capital improvements 1 Council MEMBERS E Christopher Eveleth, mayor Susan J. Osika, mayor pro-tem Lori F. Bailey Daniel Law Burton D. Fox 2	CAPITAL OUTI 017-18 20	to city residents. enhance vosso.
Set policies for service delivery and governance the Receive citizen input through public hearings and other means 20 Employ a city manager and city attorney and appoint boards and commissions 20 Adopt an annual budget 20 Approve major purchases and capital improvements 5 Christopher Eveleth, mayor Susan J. Osika, mayor pro-tem Lori F. Bailey Daniel Law Burton D. Fox 5	CAPITAL OUT 017-18 20 -	vosso. L <mark>AY</mark>
hearings and other means Employ a city manager and city attorney and appoint boards and commissions Adopt an annual budget Approve major purchases and capital improvements Council MEMBERS E Christopher Eveleth, mayor Susan J. Osika, mayor pro-tem Lori F. Bailey Daniel Law Burton D. Fox	<u>017-18 20</u> -	
attorney and appoint boards and commissions Adopt an annual budget Approve major purchases and capital improvements Christopher Eveleth, mayor Susan J. Osika, mayor pro-tem Lori F. Bailey Daniel Law Burton D. Fox	-	<u>18-19</u> <u>2019-20</u>
Approve major purchases and capital improvements COUNCIL MEMBERS Christopher Eveleth, mayor Susan J. Osika, mayor pro-tem Lori F. Bailey Daniel Law Burton D. Fox	S	
E Christopher Eveleth, mayor Susan J. Osika, mayor pro-tem Lori F. Bailey Daniel Law Burton D. Fox	0	
E Christopher Eveleth, mayor Susan J. Osika, mayor pro-tem Lori F. Bailey Daniel Law Burton D. Fox	Date T	erm
Christopher Eveleth, mayor Susan J. Osika, mayor pro-tem Lori F. Bailey Daniel Law Burton D. Fox		pires
Susan J. Osika, mayor pro-tem Lori F. Bailey Daniel Law Burton D. Fox		2018
Daniel Law Burton D. Fox	2016 2	2020
Burton D. Fox	2016 2	2020
	2016 2	2020
Elaine N. Greenway		2018
		2018
Robet J. Teich Jr	2014 2	2018
BUDGET SUMMARY	1	
		POSED
	<u>20</u>	<u>17-18</u>
Personnel 2,120 2,600	-	2,600
Operating 1,024 1,700		1,700
COL Total 3,144 4,300		

		2015-16 ACTIVITY	2016-17 ORIGINAL	2016-17 ACTIVITY	2017-18 REQUESTED
GL NUMBER	DESCRIPTION		BUDGET	THRU 01/31/17	BUDGET
Dept 101-CITY COUNC					
101-101-704.000	BOARDS & COMMISSIONS	2,120	2,600	1,070	2,600
101-101-728.000	OPERATING SUPPLIES	1,024	1,200	667	1,200
101-101-860.000	EDUCATION & TRAINING	-	500	-	500
101-101-978.000	EQUIPMENT	-	-	-	-
Totals for dept 101-Cl	TY COUNCIL	3,144	4,300	1,737	4,300

OFF			YMANA	the second s		0
SER	VICE DESCRI	JION	0	PERATIONA	L PLAN 2017-1	8
* Policy initiat	ion, evaluation a	nd	Cont	inue to implem	ent council's goa	ls to
implementat	ion				es to the public,	
				•	city departments efficiently to achie	
Staff superv	ision		WOI		goals.	
Strategic pla	inning			CAPITAI	OUTLAY	
					. OOTLAT	
* Personnel a	dministration			2017-18	<u>2018-19</u>	<u>2019-20</u>
				-	-	-
[•] Financial ove	ersight					
i manolar ove	isigni					
[•] Community	relations and info		Total			
			FFING SUMM	ARY	-	
- Martine de la procession de la constanción de la constanción de la constanción de la constanción de la consta		CURRENT		PROPOSED		
		<u>2016-17</u>		<u>2017-18</u>		
	City Manager	1		1		
	Oity Manager	I		Ţ		
		BU	IDGET SUMMA	RY		
		ACTUAL	ADOPTED	AMENDED	PROPOSED	
		<u>2016-17</u>	<u>2016-17</u>	<u>2016-17</u>	2017-18	
	Personnel	125,027	131,200	-	131,284	
	Operating	4,312	5,700	-	33,100	
	COL		-		- 164,384	
	Total	129,339	136,900	-	104.564	

	2015-16 ACTIVITY	2016-17 Original	2016-17 ACTIVITY	2017-18 REQUESTED
DESCRIPTION		BUDGET	THRU 01/31/17	BUDGET
Dept 171-CITY MANAGER				
SALARIES	96,386	99,350	58,170	98,775
WAGES	-	-	-	
ACCRUED SICK LEAVE	888	950	-	3,217
SOCIAL SECURITY (FICA)	7,670	9,100	4,446	8,051
HEALTH INSURANCE	3,066	3,500	-	3,250
DENTAL INSURANCE	490	550	285	485
LIFE INSURANCE	297	800	173	300
DISABILITY INSURANCE	902	1,000	615	1,102
UNEMPLOYMENT INSURANCE	21	25	-	18
DEFINED CONTRIBUTION	15,051	15,500	8,726	15,786
WORKERS' COMPENSATION	256	425	198	300
OPERATING SUPPLIES	107	1,000	52	400
CONTRACTUAL SERVICES	-	-	-	28,000
MEMBERSHIPS & DUES	1,077	1,000	834	1,000
EDUCATION & TRAINING	3,128	3,700	1,320	3,700
EQUIPMENT	-	-	-	
TOTAL	129,339	136,900	74,819	164,384

.

۰.

.

Implement pooled cash efficiencies to better account for cash on balance sheet * Investments Improve financial processes throughout the City * Debt management CAPITAL OUTLAY * Budget 2017-18 2018-19 * Accounts payable - - *Debt issuance and reporting Total - Total - - Example 2016-17 2017-18 Finance Director 1 1 Accountant* 1 1 Accountant* 1 1 Total 2 3			FINANCE			
* Purchasing * Purchasing * Purchasing * Risk management * Risk management * Investments * Investments * Investments * Debt management * Budget * Accounts payable * Accounts payable * Debt issuance and reporting * Debt issuance and reporting * Total Total CURRENT PROPOSED 2016-17 2017-18 7 Finance Director Accts Payable 1 1 1 Accountant* Total 2 3 *Accountant* Total 2 3 *Accountant* CURRENT PROPOSED 2016-17 2017-18 Acctuant* 1 Total 2 3 *Accountant* CURRENT PROPOSED 2016-17 2017-18 * CURRENT PROPOSED 2016-17 2017-18 * CURRENT PROPOSED 2016-17 CURRENT PROPOSED 2015-16 2016-17 2017-18 Personnel 67,513 71,750 - 236,285 Operating 51,508 93,800 - 9,364 COL	SERVICE DESCRIPT	ION	C	PERATIONA	L PLAN 2017-18	3
* Purchasing * Risk management * Risk management * Investments * Investments * Debt management * Budget * Accounts payable * Accounts payable * Debt issuance and reporting Total CURRENT PROPOSED 2016-17 2017-18 Finance Director 1 1 1 Accts Payable 1 Total 2 3 *Accountant* Total 2 3 *Accountant* CURRENT PROPOSED 2016-17 2017-18 Finance Director 1 1 1 Accts Payable 1 1 1 Accts Payable 1 Accountant* CURRENT PROPOSED 2016-17 2017-18 Finance Director Accts Payable 1 Accountant* CURRENT PROPOSED 2016-17 2017-18 Finance Director Accts Payable 1 Accountant* CURRENT Presonnel CURRENT Presonnel CURRENT Personnel CURRENT Personnel CURRENT Personnel CURRENT Personnel COL CURRENT PROPOSED PROPOSED 2016-17 2017-18 Personnel COL CURRENT PROPOSED PROPOSED PROPOSED 2015-16 2016-17 2017-18 Personnel COL CURRENT PROPOSED 2015-17 2017-18 Personnel CURRENT PROPOSED 2015-16 2016-17 2017-18 PER PROPOSED 2015-16 PROPOSED PROPOS	Accounting and financial reporti	ng	Improve			greater
* Risk management Implement pooled cash efficiencies to better account for cash on balance sheet * Investments Improve financial processes throughout the City * Debt management Improve financial processes throughout the City * Budget 2017-18 2018-19 * Accounts payable - - * Debt issuance and reporting Total - Total - - STAFFING SUMMARY 2017-18 ZOUGE-17 2017-18 Proposed 1 Accts Payable 1 Total - Accountant* 1 Total 1 Accountant* 1 Total 2 *Accountant moved from Treasury Department to Finance Department in 2017-18 *Accountant moved from Treasury Department to Finance Department in 2017-18 *Accountant moved from Treasury Department to Finance Department in 2017-18 Personnel 67,513 71,750 - 206,285 Operating 51,508 93,800 - 9,364 COL - - - -				utilization of	BS&A software	
* Risk management * Investments * Debt management * Debt management * Budget * Accounts payable * Accounts payable * Debt issuance and reporting * Debt issuance and reporting * Debt issuance and reporting * Total Total Total Total CURRENT PROPOSED 2016-17 2017-18 Finance Director 1 1 1 Accts Payable 1 1 Accountant* Total CURRENT PROPOSED 2016-17 2017-18 Finance Director 1 1 1 Accts Payable 1 1 1 Acccuntant* CURRENT PROPOSED 2016-17 2017-18 Accountant* AccTUAL ADOPTED AMENDED PROPOSED 2015-18 2016-17 2017-18 Personnel 67,513 71,750 - 206,285 Operating 51,508 93,800 - 9,364 COL	* Purchasing		luculou		h efficienciae to b	
* Debt management * Budget * Accounts payable * Accounts payable * Debt issuance and reporting Total Total Total Total Total Total Total Total Total Total Total Total Total	* Risk management			•		
* Budget * Accounts payable * Accounts payable * Debt issuance and reporting Total Total Total Total Total Total Total Total CURRENT PROPOSED 2016-17 2017-18 Finance Director 1 1 1 Accts Payable 1 1 Accts Payable 1 1 Accountant* Total 2 3 *Accountant moved from Treasury Department to Finance Department in 2017-18 BUDGET SUMMARY ACTUAL ADOPTED AMENDED PROPOSED 2015-16 2016-17 2017-18 Personnel 67,513 71,750 - 236,285 Operating 51,508 93,800 - 9,364 COL	* Investments		Improve	financial proce	esses throughout t	he City
* Budget * Accounts payable * Accounts payable * Debt issuance and reporting Total Total Total Total Total Total Total Total CURRENT PROPOSED 2016-17 2017-18 Finance Director 1 1 1 Accts Payable 1 1 Acces Payable 1 1 Accountant* Total 2 3 *Accountant moved from Treasury Department to Finance Department in 2017-18 BUDGET SUMMARY ACTUAL ADOPTED AMENDED PROPOSED 2015-16 2016-17 2017-18 Personnel 67,513 71,750 - 236,285 Operating 51,508 93,800 - 9,364 COL	* Debt management					
* Accounts payable * Debt issuance and reporting Total Total Total Total Total Total Total Total 2016-17 2017-18 Finance Director 1 1 1 Accts Payable 1 1 Accountant* <u>1</u> Total 2 3 *Accountant moved from Treasury Department to Finance Department in 2017-18 Total 2 3 *Accountant moved from Treasury Department to Finance Department in 2017-18 PEROPOSED 2016-17 2017-18 PEROPOSED 2017-18 1 Accts Payable 1 3 Accountant moved from Treasury Department to Finance Department in 2017-18 Personnel 67,513 71,750 - 236,285 Operating 51,508 93,800 - 9,364 COL	Dont management			CAPITAL	OUTLAY	
* Accounts payable * Debt issuance and reporting Total Total Total Total 2016-17 2017-18 Finance Director 1 1 1 Accts Payable 1 1 Accts Payable 1 1 Accountant* 1 Total 2 3 *Accountant moved from Treasury Department to Finance Department in 2017-18 Total 2 3 *Accountant moved from Treasury Department to Finance Department in 2017-18 Personnel 67,513 71,750 - 236,285 Operating 51,508 93,800 - 9,364 COL	* Budget			agantan di bartan manang kutaka ng panang kanan ang kanang kanang kanang kanang kanang kanang kanang kanang ka		ute more and over a referencement of the
Debt issuance and reporting Total STAFFING SUMMARY CURRENT PROPOSED 2016-17 2017-18 Finance Director 1 1 Accts Payable 1 1 Accountant 1 Total 2 3 *Accountant moved from Treasury Department to Finance Department in 2017-18 SUDGET SUMMARY Personnel 67,513 71,750 - 236,285 Operating 51,508 93,800 - 9,364 COL				<u>2017-18</u>	2018-19	<u>2019-2</u>
Total - - STAFFING SUMMARY CURRENT PROPOSED 2016-17 2017-18 Finance Director 1 1 Accts Payable 1 1 Accountant* 1 1 Total 2 3 *Accountant moved from Treasury Department to Finance Department in 2017-18 BUDGET SUMMARY ACTUAL ADOPTED AMENDED PROPOSED 2015-16 2016-17 2017-18 2017-18 Personnel 67,513 71,750 - 236,285 Operating 51,508 93,800 - 9,364 COL - - - - -	* Accounts payable			-		
STAFFING SUMMARY CURRENT PROPOSED 2016-17 2017-18 Pinance Director 1 1 Accts Payable 1 1 Accts Payable 1 1 Accountant* 1 1 Total 2 3 *Accountant moved from Treasury Department to Finance Department in 2017-18 BUDGET SUMMARY ACTUAL ADOPTED AMENDED PROPOSED 2015-16 2016-17 2016-17 2017-18 Personnel 67,513 71,750 - 236,285 Operating 51,508 93,800 - 9,364 COL - -	*Debt issuance and reporting					
STAFFING SUMMARY CURRENT PROPOSED 2016-17 2017-18 Pinance Director 1 1 Accts Payable 1 1 Accts Payable 1 1 Accountant* 1 1 Total 2 3 *Accountant moved from Treasury Department to Finance Department in 2017-18 BUDGET SUMMARY ACTUAL ADOPTED AMENDED PROPOSED 2015-16 2016-17 2016-17 2017-18 Personnel 67,513 71,750 - 236,285 Operating 51,508 93,800 - 9,364 COL - -						
STAFFING SUMMARY CURRENT PROPOSED 2016-17 2017-18 Pinance Director 1 1 Accts Payable 1 1 Accts Payable 1 1 Accountant* 1 1 Total 2 3 *Accountant moved from Treasury Department to Finance Department in 2017-18 BUDGET SUMMARY ACTUAL ADOPTED AMENDED PROPOSED 2015-16 2016-17 2017-18 Personnel 67,513 71,750 - 236,285 Operating 51,508 93,800 - 9,364 COL - -			Total			
CURRENT PROPOSED 2016-17 2017-18 Finance Director 1 Accts Payable 1 Accountant* 1 Accountant* 1 Total 2 BUDGET SUMMARY Accountant moved from Treasury Department to Finance Department in 2017-18 BUDGET SUMMARY Accountant Q015-16 2016-17 2017-18 Personnel 67,513 71,750 - 236,285 Operating 51,508 93,800 - 9,364 COL - - - -			Total			
2016-17 2017-18 Finance Director 1 Accts Payable 1 Accts Payable 1 Accountant* 1 Total 2 *Accountant moved from Treasury Department to Finance Department in 2017-18 *Accountant moved from Treasury Department to Finance Department in 2017-18 Personnel ACTUAL ADOPTED AMENDED PROPOSED 2015-16 2016-17 2016-17 2017-18 Personnel 67,513 71,750 - 236,285 Operating 51,508 93,800 - 9,364 COL - - - - -		ST	AFFING SUMM	ARY		
Finance Director 1 1 Accts Payable 1 1 Accountant* 1 1 Total 2 3 *Accountant moved from Treasury Department to Finance Department in 2017-18 *Accountant moved from Treasury Department to Finance Department in 2017-18 PROPOSED 2015-16 2016-17 2016-17 2015-16 2016-17 2016-17 2015-16 2016-17 2016-17 Personnel 67,513 71,750 - Operating 51,508 93,800 - 9,364 COL - - - -	1					
Accts Payable 1 1 Accountant* 1 1 Total 2 3 *Accountant moved from Treasury Department to Finance Department in 2017-18 Subget SUMMARY *Accountant moved from Treasury Department to Finance Department in 2017-18 Accountant and a countant in 2017-18 Personnel ACTUAL ADOPTED AMENDED PROPOSED 2015-16 2016-17 2016-17 2017-18 Personnel 67,513 71,750 - 236,285 Operating 51,508 93,800 - 9,364 COL - - - - -			<u>2016-17</u>		<u>2017-18</u>	
Accountant* 1 Total 2 3 *Accountant moved from Treasury Department to Finance Department in 2017-18 Subsection Subsection BUDGET SUMMARY ACTUAL ADOPTED AMENDED PROPOSED 2015-16 2016-17 2016-17 2017-18 Personnel 67,513 71,750 - 236,285 Operating 51,508 93,800 - 9,364 COL - - - -	Finance Director		1		1	
Total23*Accountant moved from Treasury Department to Finance Department in 2017-18BUDGET SUMMARYACTUAL ADOPTED AMENDED PROPOSED2015-162016-172015-162016-172015-162016-172016-172017-18Personnel67,51371,750-236,285Operating51,50893,800-9,364COL	Accts Payable		1		1	
Accountant moved from Treasury Department to Finance Department in 2017-18 BUDGET SUMMARY ACTUAL ADOPTED AMENDED PROPOSED 2015-16 2016-17 2016-17 2017-18 Personnel 67,513 71,750 - 236,285 Operating 51,508 93,800 - 9,364 COL - - - -	Accountant				1	
ACTUAL ADOPTED AMENDED PROPOSED 2015-16 2016-17 2016-17 2017-18 Personnel 67,513 71,750 - 236,285 Operating 51,508 93,800 - 9,364 COL - - - -	Total		2		3	
ACTUAL ADOPTED AMENDED PROPOSED 2015-16 2016-17 2016-17 2017-18 Personnel 67,513 71,750 - 236,285 Operating 51,508 93,800 - 9,364 COL - - - -	*Accountant moved from Treasury Depart	tment to Finance	e Department in 2017	7-18		
2015-162016-172016-172017-18Personnel67,51371,750-236,285Operating51,50893,800-9,364COL		Bl	JDGET SUMMA	RY		
Personnel67,51371,750-236,285Operating51,50893,800-9,364COL		ACTUAL	ADOPTED	AMENDED	PROPOSED	
Operating 51,508 93,800 - 9,364 COL - - - - -		<u>2015-16</u>	<u>2016-17</u>	<u>2016-17</u>		
COL	Personnel	67,513	71,750	-	236,285	
	Operating	51,508	93,800	-	9,364	
Total 119,021 165,550 - 245,649	COL	-	-	-	-	
	Total	119,021	165,550	-	245,649	

DESCRIPTION BUDGET THRU 01/31/17 BUDGET Dept 201-FINANCE SALARIES 38,493 40,500 23,247 172,713 SOCIAL SECURITY (FICA) 2,740 3,100 1,650 13,461 HEALTH INSURANCE 12,406 12,950 3,190 30,244 DENTAL INSURANCE 490 550 285 1,456 OPTICAL INSURANCE 60 75 35 181 LIFE INSURANCE 147 175 85 1,097 DISABILITY INSURANCE 284 375 262 2,018 UNEMPLOYMENT INSURANCE 21 25 - 54 RETIREMENT 12,500 13,550 8,422 12,547 DEFINED CONTRIBUTION - - - 2,064 WORKERS' COMPENSATION 272 450 195 450 OPERATING SUPPLIES 1,618 3,500 951 3,500 CONTRACTUAL SERVICES 49,740 88,000 20,450 2,314 MEMBERSHIPS		2015-16	2016-17	2016-17	2017-18
Dept 201-FINANCE SALARIES 38,493 40,500 23,247 172,713 SOCIAL SECURITY (FICA) 2,740 3,100 1,650 13,461 HEALTH INSURANCE 12,406 12,950 3,190 30,244 DENTAL INSURANCE 490 550 285 1,456 OPTICAL INSURANCE 60 75 35 181 LIFE INSURANCE 147 175 85 1,097 DISABILITY INSURANCE 21 25 - 54 RETIREMENT 12,500 13,550 8,422 12,547 DEFINED CONTRIBUTION - - - 2,064 WORKERS' COMPENSATION 272 450 195 450 OPERATING SUPPLIES 1,618 3,500 951 3,500 CONTRACTUAL SERVICES 49,740 88,000 20,450 2,314 MEMBERSHIPS & DUES 150 300 - 550 EDUCATION & TRAINING - 2,000 - 3,000 <td></td> <td>ACTIVITY</td> <td>ORIGINAL</td> <td>ACTIVITY</td> <td>REQUESTED</td>		ACTIVITY	ORIGINAL	ACTIVITY	REQUESTED
SALARIES 38,493 40,500 23,247 172,713 SOCIAL SECURITY (FICA) 2,740 3,100 1,650 13,461 HEALTH INSURANCE 12,406 12,950 3,190 30,244 DENTAL INSURANCE 490 550 285 1,456 OPTICAL INSURANCE 60 75 35 181 LIFE INSURANCE 147 175 85 1,097 DISABILITY INSURANCE 384 375 262 2,018 UNEMPLOYMENT INSURANCE 21 25 - 54 RETIREMENT 12,500 13,550 8,422 12,547 DEFINED CONTRIBUTION - - 2,064 WORKERS' COMPENSATION 272 450 195 450 OPERATING SUPPLIES 1,618 3,500 951 3,500 CONTRACTUAL SERVICES 49,740 88,000 20,450 2,314 MEMBERSHIPS & DUES 150 300 - 550 EDUCATION & TRAINING - <	DESCRIPTION		BUDGET	THRU 01/31/17	BUDGET
SALARIES 38,493 40,500 23,247 172,713 SOCIAL SECURITY (FICA) 2,740 3,100 1,650 13,461 HEALTH INSURANCE 12,406 12,950 3,190 30,244 DENTAL INSURANCE 490 550 285 1,456 OPTICAL INSURANCE 60 75 35 181 LIFE INSURANCE 147 175 85 1,097 DISABILITY INSURANCE 384 375 262 2,018 UNEMPLOYMENT INSURANCE 21 25 - 54 RETIREMENT 12,500 13,550 8,422 12,547 DEFINED CONTRIBUTION - - 2,064 WORKERS' COMPENSATION 272 450 195 450 OPERATING SUPPLIES 1,618 3,500 951 3,500 CONTRACTUAL SERVICES 49,740 88,000 20,450 2,314 MEMBERSHIPS & DUES 150 300 - 550 EDUCATION & TRAINING - <					
SOCIAL SECURITY (FICA) 2,740 3,100 1,650 13,461 HEALTH INSURANCE 12,406 12,950 3,190 30,244 DENTAL INSURANCE 490 550 285 1,456 OPTICAL INSURANCE 60 75 35 181 LIFE INSURANCE 147 175 85 1,097 DISABILITY INSURANCE 384 375 262 2,018 UNEMPLOYMENT INSURANCE 21 25 - 54 RETIREMENT 12,500 13,550 8,422 12,547 DEFINED CONTRIBUTION - - - 2,064 WORKERS' COMPENSATION 272 450 195 450 OPERATING SUPPLIES 1,618 3,500 951 3,500 CONTRACTUAL SERVICES 49,740 88,000 20,450 2,314 MEMBERSHIPS & DUES 150 300 - 550 EDUCATION & TRAINING - - - -	Dept 201-FINANCE				
HEALTH INSURANCE12,40612,9503,19030,244DENTAL INSURANCE4905502851,456OPTICAL INSURANCE607535181LIFE INSURANCE147175851,097DISABILITY INSURANCE3843752622,018UNEMPLOYMENT INSURANCE2125-54RETIREMENT12,50013,5508,42212,547DEFINED CONTRIBUTION2,064WORKERS' COMPENSATION272450195450OPERATING SUPPLIES1,6183,5009513,500CONTRACTUAL SERVICES49,74088,00020,4502,314MEMBERSHIPS & DUES150300-550EDUCATION & TRAINING-2,000-3,000EQUIPMENT	SALARIES	38,493	40,500	23,247	172,713
DENTAL INSURANCE 490 550 285 1,456 OPTICAL INSURANCE 60 75 35 181 LIFE INSURANCE 147 175 85 1,097 DISABILITY INSURANCE 384 375 262 2,018 UNEMPLOYMENT INSURANCE 21 25 - 54 RETIREMENT 12,500 13,550 8,422 12,547 DEFINED CONTRIBUTION - - - 2,064 WORKERS' COMPENSATION 272 450 195 450 OPERATING SUPPLIES 1,618 3,500 951 3,500 CONTRACTUAL SERVICES 49,740 88,000 20,450 2,314 MEMBERSHIPS & DUES 150 300 - 550 EDUCATION & TRAINING - - - -	SOCIAL SECURITY (FICA)	2,740	3,100	1,650	13,461
OPTICAL INSURANCE 60 75 35 181 LIFE INSURANCE 147 175 85 1,097 DISABILITY INSURANCE 384 375 262 2,018 UNEMPLOYMENT INSURANCE 21 25 - 54 RETIREMENT 12,500 13,550 8,422 12,547 DEFINED CONTRIBUTION - - 2,064 WORKERS' COMPENSATION 272 450 195 450 OPERATING SUPPLIES 1,618 3,500 951 3,500 CONTRACTUAL SERVICES 49,740 88,000 20,450 2,314 MEMBERSHIPS & DUES 150 300 - 550 EDUCATION & TRAINING - 2,000 - 3,000	HEALTH INSURANCE	12,406	12,950	3,190	30,244
LIFE INSURANCE 147 175 85 1,097 DISABILITY INSURANCE 384 375 262 2,018 UNEMPLOYMENT INSURANCE 21 25 - 54 RETIREMENT 12,500 13,550 8,422 12,547 DEFINED CONTRIBUTION - - - 2,064 WORKERS' COMPENSATION 272 450 195 450 OPERATING SUPPLIES 1,618 3,500 951 3,500 CONTRACTUAL SERVICES 49,740 88,000 20,450 2,314 MEMBERSHIPS & DUES 150 300 - 550 EDUCATION & TRAINING - 2,000 3,000 3,000	DENTAL INSURANCE	490	550	285	1,456
DISABILITY INSURANCE 384 375 262 2,018 UNEMPLOYMENT INSURANCE 21 25 - 54 RETIREMENT 12,500 13,550 8,422 12,547 DEFINED CONTRIBUTION - - - 2,064 WORKERS' COMPENSATION 272 450 195 450 OPERATING SUPPLIES 1,618 3,500 951 3,500 CONTRACTUAL SERVICES 49,740 88,000 20,450 2,314 MEMBERSHIPS & DUES 150 300 - 550 EDUCATION & TRAINING - 2,000 - 3,000	OPTICAL INSURANCE	60	75	35	181
UNEMPLOYMENT INSURANCE 21 25 - 54 RETIREMENT 12,500 13,550 8,422 12,547 DEFINED CONTRIBUTION - - - 2,064 WORKERS' COMPENSATION 272 450 195 450 OPERATING SUPPLIES 1,618 3,500 951 3,500 CONTRACTUAL SERVICES 49,740 88,000 20,450 2,314 MEMBERSHIPS & DUES 150 300 - 550 EDUCATION & TRAINING - 2,000 - 3,000 EQUIPMENT - - - -	LIFE INSURANCE	147	175	85	1,097
RETIREMENT 12,500 13,550 8,422 12,547 DEFINED CONTRIBUTION - - - 2,064 WORKERS' COMPENSATION 272 450 195 450 OPERATING SUPPLIES 1,618 3,500 951 3,500 CONTRACTUAL SERVICES 49,740 88,000 20,450 2,314 MEMBERSHIPS & DUES 150 300 - 550 EDUCATION & TRAINING - 2,000 3,000 EQUIPMENT - - - -	DISABILITY INSURANCE	384	375	262	2,018
DEFINED CONTRIBUTION - - 2,064 WORKERS' COMPENSATION 272 450 195 450 OPERATING SUPPLIES 1,618 3,500 951 3,500 CONTRACTUAL SERVICES 49,740 88,000 20,450 2,314 MEMBERSHIPS & DUES 150 300 - 550 EDUCATION & TRAINING - 2,000 - 3,000 EQUIPMENT - - - -	UNEMPLOYMENT INSURANCE	21	25	-	54
WORKERS' COMPENSATION 272 450 195 450 OPERATING SUPPLIES 1,618 3,500 951 3,500 CONTRACTUAL SERVICES 49,740 88,000 20,450 2,314 MEMBERSHIPS & DUES 150 300 - 550 EDUCATION & TRAINING - 2,000 - 3,000 EQUIPMENT - - - -	RETIREMENT	12,500	13,550	8,422	12,547
OPERATING SUPPLIES 1,618 3,500 951 3,500 CONTRACTUAL SERVICES 49,740 88,000 20,450 2,314 MEMBERSHIPS & DUES 150 300 - 550 EDUCATION & TRAINING - 2,000 - 3,000 EQUIPMENT - - - -	DEFINED CONTRIBUTION	-	-	-	2,064
CONTRACTUAL SERVICES 49,740 88,000 20,450 2,314 MEMBERSHIPS & DUES 150 300 - 550 EDUCATION & TRAINING - 2,000 - 3,000 EQUIPMENT - - - -	WORKERS' COMPENSATION	272	450	195	450
MEMBERSHIPS & DUES 150 300 - 550 EDUCATION & TRAINING - 2,000 - 3,000 EQUIPMENT - - - - -	OPERATING SUPPLIES	1,618	3,500	951	3,500
EDUCATION & TRAINING - 2,000 - 3,000 EQUIPMENT -	CONTRACTUAL SERVICES	49,740	88,000	20,450	2,314
EQUIPMENT	MEMBERSHIPS & DUES	150	300	-	550
	EDUCATION & TRAINING	-	2,000	-	3,000
TOTAL 119,021 165,550 58,772 245,648	EQUIPMENT	-	-	-	-
	TOTAL	119,021	165,550	58,772	245,648

.

	AS	SESSIN	G		
SERVICE DESCR	RIPTION	O	PERATIONAL	PLAN 2017-18	3
Maintain a system of asses in accordance with accepte appraisal models and the c of Michigan Tax Act Process and audit persona statements Maintain name, mailing add homestead information on Respond to inquiries from t agencies and departments	d mass urrent state I property dress and all real property	5-10% of b Scan old Coordinate comm Conduct th	oth commercia I deeds and oth documents into e with county e ercial and indu- ne annual asse te 14-point revi- state tax co	6 of residential p l and industrial p ner valuable asse assessing.net. qualization depa strial appraisal st ssing process as ew and required ommission. OUTLAY	roperties. essing rtment a tudy. a outlined
Provide methodology to bo	ard of review				
* Represent the city in tax tril * Maintain accurate and up to	ounal cases o date property		<u>2017-18</u> -	<u>2018-19</u> -	<u>2019-20</u> -
personal property in the city	the second se				
personal property in the city Maintain system of field (ph verification of property infor Maintain record of legally a	/ nysical) mation llowable taxable	Total	-	÷	
personal property in the city Maintain system of field (ph verification of property infor	/ nysical) mation llowable taxable STA	Total	(The second s		
Maintain system of field (pr verification of property infor Maintain record of legally a	nysical) mation llowable taxable STA CURRENT		ADOPTED	-	-
personal property in the city Maintain system of field (ph verification of property infor Maintain record of legally a	/ nysical) mation llowable taxable STA		(The second s		
personal property in the city Maintain system of field (ph verification of property infor Maintain record of legally a	nysical) mation llowable taxable STA CURRENT		ADOPTED	-	
personal property in the city Maintain system of field (ph verification of property infor Maintain record of legally a value	nysical) mation llowable taxable STA CURRENT		ADOPTED		-
personal property in the city Maintain system of field (ph verification of property infor Maintain record of legally a value	nysical) mation llowable taxable STA CURRENT <u>2016-17</u> 1 1		ADOPTED <u>2017-18</u> 1 1	-	
personal property in the city Maintain system of field (ph verification of property infor Maintain record of legally a value Assessor	nysical) mation llowable taxable STA CURRENT <u>2016-17</u> 1 1	FFING SUMMA	ADOPTED <u>2017-18</u> 1 1	PROPOSED	
personal property in the city Maintain system of field (ph verification of property infor Maintain record of legally a value	nysical) mation llowable taxable STA CURRENT <u>2016-17</u> 1 1 BU	FFING SUMMA	ADOPTED <u>2017-18</u> 1 1 RY	- PROPOSED <u>2017-18</u>	
personal property in the city Maintain system of field (ph verification of property infor Maintain record of legally a value	nysical) mation llowable taxable STA CURRENT <u>2016-17</u> 1 1 <u>1</u> BU ACTUAL	FFING SUMMA	ADOPTED <u>2017-18</u> 1 1 1 RY AMENDED		
personal property in the city Maintain system of field (ph verification of property infor Maintain record of legally a value Assessor Total Personnel	nysical) mation llowable taxable STA CURRENT <u>2016-17</u> 1 1 <u>BU</u> ACTUAL <u>2015-16</u>	FFING SUMMA DGET SUMMA ADOPTED 2016-17	ADOPTED <u>2017-18</u> 1 1 1 RY AMENDED	2017-18	
personal property in the city Maintain system of field (ph verification of property infor Maintain record of legally a value Assessor Total	nysical) mation llowable taxable STA CURRENT <u>2016-17</u> 1 1 <u>1</u> BU ACTUAL <u>2015-16</u> 101,342	ADOPTED 2016-17 108,900	ADOPTED <u>2017-18</u> 1 1 1 RY AMENDED	<u>2017-18</u> 105,777	

	2015-16	2016-17	2016-17	2017-18
	ACTIVITY	ORIGINAL	ACTIVITY	REQUESTED
DESCRIPTION		BUDGET	THRU 01/31/17	BUDGET
Dept 209-ASSESSING				
SALARIES	66,975	70,800	38,843	70,104
BOARDS & COMMISSIONS	1,150	1,250	500	1,250
SOCIAL SECURITY (FICA)	5,408	5,700	3,000	5,612
HEALTH INSURANCE	3,066	3,500	-	3,250
DENTAL INSURANCE	490	525	285	485
OPTICAL INSURANCE	112	125	65	112
LIFE INSURANCE	518	550	303	519
DISABILITY INSURANCE	690	725	471	844
UNEMPLOYMENT INSURANCE	21	25	-	18
RETIREMENT	22,500	25,000	12,150	23,169
WORKERS' COMPENSATION	412	700	300	414
OPERATING SUPPLIES	4,400	6,500	3,457	6,500
ADVERTISING	31	500	-	500
CONTRACTUAL SERVICES	4,076	5,000	2,581	5,000
EQUIPMENT MAINTENANCE	-	250	-	250
MEMBERSHIPS & DUES	410	300	260	300
EDUCATION & TRAINING	730	1,250	270	1,250
EQUIPMENT		-	-	
TOTAL ASSESSING	110,989	122,700	62,485	119,576

		ATT	ORNEY	
SERVICE I	DESCRIPTION	1	C	PERATIONAL PLAN 2017-18
Draft adoptions, amendi repeals of city ordinance				pare and review legal documents and esent the City's interests in contracts.
Preparation of legal doc	uments		*F	Prosecute violations of ordinances and state laws.
* Provide legal advice to c	council and staf	f		and state laws.
Prosecution of persons violating ordinances	accused of			
* Advise on tax tribunal ca	ISES			CAPITAL OUTLAY
				Not Applicable
		STAFFIN	G SUMMAR	Y
		CURRENT		PROPOSED
		2016-17		2017-18
Contractual		1		1
Total		1		1
Total				
		BUDGET	SUMMARY	
	ACTUAL	ADOPTED	AMENDED	PROPOSED
	ACTUAL <u>2015-16</u>			22.1.1.1.1.1.
Administrati	<u>2015-16</u> ve 58,180	ADOPTED	AMENDED	PROPOSED
	<u>2015-16</u> ve 58,180	ADOPTED <u>2016-17</u>	AMENDED	PROPOSED <u>2017-18</u>

	2015-16 ACTIVITY	2016-17 ORIGINAL	2016-17 ACTIVITY	2017-18 REQUESTED
DESCRIPTION	~~~~ ~~~~~~~~~~~~~~~~~~~~~~~~~~~~~~~~~	BUDGET	THRU 01/31/17	BUDGET
OPERATING SUPPLIES	-	-		-
PROFESSIONAL SERVICES: ADMINISTRATIVE	58,180	70,000	27,507	60,000
PROFESSIONAL SERVICES: POLICE/COURT	69,012	70,000	34,285	60,000
EDUCATION & TRAINING	-	-	•	-
TOTAL CITY ATTORNEY	127,192	140,000	61,792	120,000

		CLERK			
SERVICE DESCRI	IPTION	OPE	RATIONAL P	LAN 2017-18	
* Administer local, state and federal elections		Continue the task of scanning historical documents and implement records retention program Develop a process for handling City contracts electronically			
Act as clerk to the City Council and Employees' Retirement System Board				agenda process new election equip	ment
* Assign, track and codify all of the City Code	enactment's			ool students regard ly the election prod	
			CAPITAL O	UTLAY	
Record, categorize and maintain all permanent records of the City Develop and administer records retention program		Laserfishe User License Voting Machines	<u>2017-18</u> 5,000 3,000	<u>2018-19</u>	<u>2019-20</u>
Assist in the administration web page and FaceBook page		Total –	8,000		-
		TAFFING SUMMAF	RY		
CURRENT <u>2016-17</u>			Participation of the Area and a second		
			PROPOSED 2017-18		
City Clerk Deputy Clerk					
Deputy Clerk					
Deputy Clerk Temporary	<u>2016-17</u> 1 1 1 3	BUDGET SUMMAR	<u>2017-18</u> 1 1 2		
Deputy Clerk Temporary Total	2016-17 1 1 1 3 ACTUAL 2015-16	ADOPTED <u>2016-17</u>	<u>2017-18</u> 1 1 2	PROPOSED 2017-18 150-200	
Deputy Clerk Temporary	2016-17 1 1 1 3 ACTUAL	ADOPTED	2017-18 1 1 2 Y AMENDED		

	2015-16 ACTIVITY	2016-17 ORIGINAL	2016-17 ACTIVITY	2017-18 REQUESTED
DESCRIPTION		BUDGET	THRU 01/31/17	BUDGET
Dept 215-CLERK				
SALARIES	100,212	102,900	62,581	105,946
ELECTIONS	1,621	48,000	35,989	-
SOCIAL SECURITY (FICA)	7,357	7,900	4,637	8,105
HEALTH INSURANCE	18,405	19,200	4,561	19,071
DENTAL INSURANCE	748	850	434	744
OPTICAL INSURANCE	90	100	53	91
LIFE INSURANCE	640	675	373	642
DISABILITY INSURANCE	1,011	1,050	688	1,239
UNEMPLOYMENT INSURANCE	41	50	-	36
RETIREMENT	33,000	34,600	19,540	33,171
WORKERS' COMPENSATION	244	450	198	264
OPERATING SUPPLIES	1,053	4,200	597	8,550
ADVERTISING	3,309	3,600	1,139	3,600
CONTRACTUAL SERVICES	3,210	26,200	-	7,310
EQUIPMENT MAINTENANCE	4,505	4,700	4,505	100
MEMBERSHIPS & DUES	370	400	380	420
EDUCATION & TRAINING	50	600	-	600
EQUIPMENT	-	7,500	-	8,000
TOTAL CLERK	175,866	262,975	135,675	197,890

•

.

SERVICE DESCR	OPERATIONAL PLAN 2017-18				
Union contract administration		* Develo	p a yearly perf	ormance evaluat	ion.
				lness program.	
* Fringe benefit administration	<u></u>			contract negotia	tions.
				onnel Manual. i into BS&A HR.	
* Payroll		E	iter information	I INIO BSAA HK.	
* Hiring, orientation and oversig evaluations	ght on				
* Reporting to state and federa	lagencies		CAPITAL		
* Employee relations			2017-18	2018-19	2019-20
* Employee relations			2017-10	2010 10	2010 20
* Union negotiations				-	
•		TOTAL	÷.	÷	+
* Represent the city in grievand and arbitration					
		ING SUMMAR			
	CURRENT		PROPOSED		
	2016-17		2017-18		
Human Resource	S				
Human Resource Director	es 1		1		
	es 1		1		
	es 1 1		1 1		
Director	1 1 2		1 1 2		
Director Clerical	1 1 2	GET SUMMARY			
Director Clerical	1 1 2 BUDO ACTUAL	ADOPTED	AMENDED	PROPOSED	
Director Clerical Total	1 1 2 BUDO ACTUAL 2015-16	ADOPTED 2016-17		<u>2017-18</u>	
Director Clerical Total Personnel	1 1 2 ACTUAL <u>2015-16</u> 161,070	ADOPTED <u>2016-17</u> 182,775	AMENDED	<u>2017-18</u> 185,109	
Director Clerical Total	1 1 2 BUDO ACTUAL 2015-16	ADOPTED <u>2016-17</u> 182,775 5,400	AMENDED	<u>2017-18</u> 185,109 4,000	
Director Clerical Total Personnel Supplies Other	1 1 2 ACTUAL <u>2015-16</u> 161,070	ADOPTED <u>2016-17</u> 182,775 5,400 26,500	AMENDED	<u>2017-18</u> 185,109	
Director Clerical Total Personnel Supplies	1 1 2 ACTUAL <u>2015-16</u> 161,070 625	ADOPTED <u>2016-17</u> 182,775 5,400	AMENDED	<u>2017-18</u> 185,109 4,000	

	2015-16 ACTIVITY	2016-17 ORIGINAL	2016-17 ACTIVITY	2017-18 REQUESTED
DESCRIPTION		BUDGET	THRU 01/31/17	BUDGET
Dept 226-HUMAN RESOURCES				
SALARIES	120,284	135,600	71,647	133,570
ACCRUED SICK LEAVE	-	900	-	-
SOCIAL SECURITY (FICA)	9,770	11,000	5,441	10,867
HEALTH INSURANCE	7,997	8,950	-	8,476
DENTAL INSURANCE	1,572	1,725	914	1,558
OPTICAL INSURANCE	223	250	130	223
LIFE INSURANCE	747	800	437	748
DISABILITY INSURANCE	1,238	1,275	845	1,514
UNEMPLOYMENT INSURANCE	41	100	-	36
RETIREMENT	16,350	18,400	9,406	24,632
DEFINED CONTRIBUTION	2,528	3,200	-	3,150
WORKERS' COMPENSATION	320	· 575	252	336
OPERATING SUPPLIES	625	5,400	347	4,000
ADVERTISING	954	1,000	835	1,000
CONTRACTUAL SERVICES	10,643	21,000	13,298	21,000
EQUIPMENT MAINTENANCE	-	500	-	1,500
MISCELLANEOUS	-	500	-	500
MEMBERSHIPS & DUES	555	500	300	500
EDUCATION & TRAINING	955	3,000	778	3,000
EQUIPMENT	-	7,750	-	-
TOTAL HUMAN RESOURCES	174,802	222,425	104,630	216,609

	and the second se	ASURE			
SERVICE DESCR	IPTION	OP	ERATIONAL	PLAN 2017-18	3
Billing, collection and record receipts, including taxes, spe assessments, and water and Collection agent for state edu	*Staff Training and Development *Update Tax Records *Update Retirement System Records *Improve Efficiency *Promote Exceptional Customer Service				
county taxes, district library RESD, SATA and public sch	ools				
Delinquent accounts follow u	ıp, including		CAPITAL	OUTLAY	
personal property & invoices					
Information source for title of	ffices,		<u>2017-18</u> -	<u>2018-19</u> -	<u>2019-20</u> -
realtors and homeowners					
System; disburse monthly ch	ecks to				
pensioners, report to Owosso Retirement System board; co	o Employee's ompile		-		•
System; disburse monthly ch pensioners, report to Owosso Retirement System board; co monthly statements	o Employee's ompile STAFF	Total		-	
pensioners, report to Owosso Retirement System board; co	o Employee's ompile		- PROPOSED 2017-18		
pensioners, report to Owosso Retirement System board; co	o Employee's ompile STAFF CURRENT		PROPOSED	-	
pensioners, report to Owosso Retirement System board; co monthly statements	o Employee's ompile CURRENT <u>2016-17</u>		PROPOSED 2017-18		
pensioners, report to Owosso Retirement System board; co monthly statements Treasurer	o Employee's ompile CURRENT <u>2016-17</u> 1.00		PROPOSED 2017-18 1.00	-	-
pensioners, report to Owosso Retirement System board; co monthly statements Treasurer Deputy	o Employee's ompile CURRENT <u>2016-17</u> 1.00 1.00		PROPOSED 2017-18 1.00 -	-	-
pensioners, report to Owosso Retirement System board; co monthly statements Treasurer Deputy Clerical	o Employee's ompile CURRENT <u>2016-17</u> 1.00 1.00 0.80		PROPOSED 2017-18 1.00 - 0.80	-	-
pensioners, report to Owosso Retirement System board; co monthly statements Treasurer Deputy Clerical Part-time	D Employee's CURRENT 2016-17 1.00 1.00 0.80 0.30 3.10		PROPOSED 2017-18 1.00 - 0.80 0.30 2.10	-	-
pensioners, report to Owosso Retirement System board; co monthly statements Treasurer Deputy Clerical Part-time	D Employee's CURRENT 2016-17 1.00 1.00 0.80 0.30 3.10	ING SUMMAR	PROPOSED 2017-18 1.00 - 0.80 0.30 2.10	PROPOSED	-
pensioners, report to Owosso Retirement System board; co monthly statements Treasurer Deputy Clerical Part-time	D Employee's Dompile STAFF CURRENT <u>2016-17</u> 1.00 1.00 0.80 0.30 3.10 BUDG	EING SUMMAR	PROPOSED <u>2017-18</u> 1.00 - 0.80 0.30 2.10 Y	- PROPOSED <u>2017-18</u>	
pensioners, report to Owosso Retirement System board; co monthly statements Treasurer Deputy Clerical Part-time	D Employee's Dompile STAFF CURRENT <u>2016-17</u> 1.00 1.00 0.80 0.30 3.10 BUDG ACTUAL	SET SUMMAR ADOPTED	PROPOSED <u>2017-18</u> 1.00 - 0.80 0.30 2.10 Y AMENDED		-
pensioners, report to Owosso Retirement System board; co monthly statements Treasurer Deputy Clerical Part-time Total	D Employee's Description Desc	SET SUMMAR ADOPTED 2016-17	PROPOSED <u>2017-18</u> 1.00 - 0.80 0.30 2.10 Y AMENDED	2017-18	-
pensioners, report to Owosso Retirement System board; co monthly statements Treasurer Deputy Clerical Part-time Total Personnel	D Employee's D Employee's D EMPLOYER CURRENT <u>2016-17</u> 1.00 1.00 0.80 0.30 3.10 BUDG ACTUAL <u>2015-16</u> 244,173	SET SUMMAR ADOPTED 2016-17 220,250	PROPOSED <u>2017-18</u> 1.00 - 0.80 0.30 2.10 Y AMENDED	<u>2017-18</u> 81,562	-

DECONDEND	2015-16 ACTIVITY	2016-17 ORIGINAL BUDGET	2016-17 ACTIVITY THRU 01/31/17	2017-18 REQUESTED BUDGET
DESCRIPTION		BODGET	THEO 01/31/17	BODGET
Dept 253-TREASURY				
SALARIES	145,348	140,200	79,718	65,002
ACCRUED SICK LEAVE	13,000	-	23,963	-
SOCIAL SECURITY (FICA)	12,060	10,750	7,899	4,973
HEALTH INSURANCE	22,160	24,100	4,299	9,100
DENTAL INSURANCE	868	1,025	417	375
OPTICAL INSURANCE	105	150	51	74
LIFE INSURANCE	984	1,100	395	450
DISABILITY INSURANCE	1,382	1,400	703	816
UNEMPLOYMENT INSURANCE	62	100	21	26
RETIREMENT	47,650	40,200	15,467	-
DEFINED CONTRIBUTION	162	600	308	546
WORKERS' COMPENSATION	392	625	243	200
OPERATING SUPPLIES	565	7,400	936	1,400
CONTRACTUAL SERVICES	11,110	11,750	6,822	12,700
EQUIPMENT MAINTENANCE	-	750	-	750
MEMBERSHIPS & DUES	370	300	-	300
EDUCATION & TRAINING	1,324	2,500	49	2,000
OVER & SHORT	(14)	-	118	-
EQUIPMENT	-	-	-	-
TOTAL TREASURY	257,528	242,950	141,409	98,712

SERVICE DES		TION TECHNOLOGY OPERATIONAL PLAN 2017-18				
					iries/services	
* Maintain and troubleshoot the LAN		* Migrate to BS&A AccessMyGov for online inquiries/services * Eliminate server 2003 operating system				
(Local Area Network) & WAN (Wide Area				ware over 7 years		
Network) installed at 5	locations			r older than 6 years		
* Maintain and troublesho	not user computer		· · · · · · · · · · · · · · · · · · ·	fective use of con		
workstations	of user computer			pping tools for de		
Workstations				al servers to virtua		
* Maintain firewall softwa	re for			Communications/F		
network security		r atom a apaulo				
notifolit ocounty			CAPITAL	OUTLAY		
* Oversee and maintain i	nternet and					
internet e-mail			2017-18	2018-19	2019-20	
		Symantec	2,400	2,400	2,400	
* Oversee digital telephor	ne system	Server	10,000			
	7	Cisco system	5,000	20,000	15,000	
* Purchase, standardize a	and refine all	Symantec	2,400			
application software on	the networks	BS&A	900			
		Projector	2,500			
* Coordinate computer ed	ducation and	Total	23,200	22,400	17,400	
training for city personne						
		AFFING SUMMA				
	CURRENT		PROPOSED			
	2016-17		2017-18			
Director	0		0			
Contractua	I 0.4		0.4			
Hourly	0		0			
Total	0.4		0.4			
	В	UDGET SUMMAR	RY			
	ACTUAL	ADOPTED	AMENDED	PROPOSED		
	ACTUAL		001017	2017 10		
	<u>2015-16</u>	2016-17	2016-17	2017-18		
Personnel		<u>2016-17</u> -	2016-17	-		
Personnel Operating			<u>2016-17</u> -	104,795		
	<u>2015-16</u> -	- 172,000 21,900	<u>2016-17</u> - -	-		

	2015-16	2016-17	2016-17	2017-18
	ACTIVITY	ORIGINAL	ACTIVITY	REQUESTED
DESCRIPTION		BUDGET	THRU 01/31/17	BUDGET
Dept 258-INFORMATION & TECHNOLOGY				
WORKERS' COMPENSATION	-	-	-	-
OPERATING SUPPLIES	3,060	10,000	2,758	5,000
CONTRACTUAL SERVICES	76,287	135,000	35,401	99,295
EQUIPMENT MAINTENANCE	482	500	225	500
LEASE	26,257	26,500	26,257	-
EQUIPMENT	-	21,900	13,115	23,200
TOTAL-INFORMATION & TECHNOLOGY	106,086	193,900	77,756	127,995

SERVICE DESCRI	TION	OP	ERATIONAL	PLAN 2017-18	
*Maintenance of city hall *Maintenance of City building *Maintenance of Public Safet *Major maintenance of Shiav District Library	ty Building	Maintain public build management practi	-		e with best
		1	CAPITAL	OUTLAY	
			<u>2017-18</u> -	<u>2018-19</u> -	<u>2019-20</u> -
		Total STAFFING SUMM/	- ARY	•	-
	CURRENT		PROPOSED		
	2016-17		2017-18		
Custodian	1		1		
Total	1		1	÷	
	Public	Works Crews As As	signed		
		BUDGET SUMMA	RY		
	ACTUAL	ADOPTED	AMENDED	PROPOSED	
	2015-16	2016-17	2016-17	2017-18	
Personnel	42,293	60,150		55,678	
Operating	38,507	46,500		44,790	
COL	- 80,800	106,650		100,468	

	2015-16 ACTIVITY	2016-17 ORIGINAL	2016-17 ACTIVITY	2017-18 REQUESTED
DESCRIPTION		BUDGET	THRU 01/31/17	BUDGET
/				
Dept 265-BUILDING & GROUNDS				
WAGES	23,243	29,800	13,802	29,874
ACCRUED SICK LEAVE	-	-	-	1,668
OTHER COMPENSATION	5,150	6,050	4,624	700
SOCIAL SECURITY (FICA)	2,147	2,300	1,805	2,467
HEALTH INSURANCE	2,289	6,300	1,486	6,169
DENTAL INSURANCE	350	525	285	485
OPTICAL INSURANCE	42	75	35	60
LIFE INSURANCE	47	100	46	79
DISABILITY INSURANCE	(47)	-	-	-
UNEMPLOYMENT INSURANCE	20	25	-	18
RETIREMENT	8,778	13,550	7,490	13,214
WORKERS' COMPENSATION	274	1,425	708	944
OPERATING SUPPLIES	1,576	2,500	546	2,500
CONTRACTUAL SERVICES	-	5,000	-	
ELECTRICITY	18,109	22,000	9,999	20,000
GAS	3,785	7,500	1,565	4,000
TELEPHONE	328	500	196	290
WATER & SEWER	2,532	3,000	1,552	3,000
BUILDING MAINTENANCE	8,341	4,000	6,970	12,000
EQUIPMENT RENTAL	3,836	2,000	383	3,000
SYSTEM IMPROVEMENTS	-	-	-	-
COL - BUILDING IMPROVEMENTS	-	-	-	-
EQUIPMENT		-	-	-
TOTAL BUILDING & GROUNDS	80,800	106,650	51,492	100,468

.

•

GENERAL ADMINISTRATION

MISSION

To contribute to the framework of community life in Owosso by providing vital municipal programs, services and infrastructure

STRATEGIES

- Retain a team of public servants focused on the city's mission and committed to dependability, fairness, professionalism and efficiency in the delivery of friendly, personalized service.
- Provide services and infrastructure that are reliable, technologically advanced, support new development and meet the changing needs of individual and corporate citizens.
- 3) Establish policies, undertake programs and engage in relationships that enhance Owosso's image as an attractive, well-maintained, progressive small town.
- 4) Maintain a strong financial system that uses public resources efficiently in accomplishing city goals.

SERVICE DESCRIPTION

* This fund accounts for supplies and activities serving all other city departments. Includes printing services, property and liability insurance, membership to Michigan Municipal League and Chamber of Commerce

	B	UDGET SUM	IMARY	
	ACTUAL	ADOPTED	AMENDED	PROPOSED
	2015-16	2016-17	2016-17	2017-18
Personnel		÷		-
Other	372,563	307,250		302,121
COL	1,502	2,500		2,500
Total	374,065	309,750	-	304,621

	2015-16 ACTIVITY	2016-17 ORIGINAL	2016-17 ACTIVITY	2017-18 REQUESTED
DESCRIPTION	***************	BUDGET	THRU 01/31/17	BUDGET
Dept 299-GENERAL ADMIN				
WORKERS' COMPENSATION	135	200	39	200
OPERATING SUPPLIES	16,097	22,000	9,318	22,000
INSURANCE & BONDS	134,610	127,000	269,637	132,662
CONTRACTUAL SERVICES	6,009	10,000	24,891	10,030
TELEPHONE	5,918	9,000	3,685	5,814
EQUIPMENT MAINTENANCE	504	550	504	500
BAD DEBT EXPENSE	168,322	98,000	195	90,000
MISCELLANEOUS	2,785	2,000	801	2,500
MEMBERSHIPS & DUES	38,183	38,500	38,215	38,415
LAND	1,502	2,500	-	2,500
EQUIPMENT	-	-	-	-
TOTALS GENERAL ADMIN	374,065	309,750	347,285	304,621

		POLICE			
SERVICE DE	SCRIPTION	OPI	ERATIONAL	PLAN 2017-18	
*Patrol - Suppress illeg enforce state and city *Traffic - enforce traffic investigation, and traf	laws codes, accident	The goal of the Owosso impartial police, fire and 2017-2018 budget year community policing.	EMS service to	the citizens of Owo	
*Continue officer educa	ation				
*Investigate crimes wit	hin city limits				
* Records managemer	nt and retention		CAPITAL C	DUTLAY	
		Variation in the	2017-18	2018-19	<u>2019-20</u>
*Community relations a	and crime prevention	2017 Ford SUV	42,500	43,000	80,000
		Coban Interview Rm Insta	9,000		
*Court administration c	luties	BS&A Field Module	5,000	a de la cara	No we
1		Motorola Radios		10,000	10,000
*School crossing guard	d program				
*Parking enforcement					
Parking enforcement		Total	56,500	53,000	90,000
		STAFFING SUMMA	ARY		
		CURRENT		PROPOSED	
		2016-2017		2017-2018	
Director		0.5		0.5	
Lieutena	int	1		1	
Sergean	ts	3		3	
Patrolme	en	12		12	
Detective	es/Sergeant	2		2	
Clerical		1.5		1.5	
P.T. Coo	le/Parking Enfrcmnt			0.6	
Janitor		0.5		0.5	
P.T. Res		0		0	
	ss/Guards	19		19	
	T Officer			1	
Total		41.1	DV	41.1	
	ACTUAL	ADOPTED	AMENDED	PROPOSED	
	2015-16	2016-17	2016-17	2017-18	
Doroopp	and the second second second second	100 m 1 m 1 m 1 m 1 m 1 m 1 m 1	2010-11	1,822,857	
Personn Other	1,620,007 164,063	197,700	<u>.</u>	187,334	
COL	57,184	92,000		56,500	

	2015-16	2016-17	2016-17	2017-18
DECONDEND	ACTIVITY	ORIGINAL		REQUESTED
DESCRIPTION	an ba ar ar ar an at at bh bh hh an an an an ar an ar ar ar ar ar	BUDGET	THRU 01/31/17	BUDGET
Dept 300-POLICE	1 011 000	1 127 500	677 441	1 140 422
SALARIES	1,011,900	1,127,500	622,441	1,140,433
SALARIES-MAGNET	73,834	65,500	36,737	69,047
WAGES	20,856	24,000	9,549	21,600
OVERTIME	31,530	43,100	24,492	45,000
WAGES - TEMPORARY	600	-	-	4 450
UNIFORMS	1,150	1,200	1,450	1,450
	19,263	6,500	5,546	6,600
CROSSING GUARDS	43,372	50,000	21,811	42,000
SOCIAL SECURITY (FICA)	26,403	29,000	15,373	28,300
HEALTH INSURANCE	218,480	218,800	53,571	229,915
DENTAL INSURANCE	10,719	11,500	6,310	11,000
OPTICAL INSURANCE	1,176	1,600	698	1,300
LIFE INSURANCE	3,646	4,200	2,254	3,900
DISABILITY INSURANCE	3,895	6,650	2,870	5,050
PHYSICALS	453	500	50	500
UNEMPLOYMENT INSURANCE	585	500	53	520
RETIREMENT	52,000	40,400	45,677	75,000
MUNICIPAL EMPLOYEES RETIREMENT	78,338	91,000	68,621	120,500
DEFINED CONTRIBUTION	2,527	3,500	1,448	2,142
WORKERS' COMPENSATION	19,280	27,000	14,848	18,600
OPERATING SUPPLIES	18,857	14,000	6,192	14,000
UNIFORMS & CLEANING	7,888	10,000	6,703	9,000
GAS & OIL	25,271	40,000	14,139	25,000
WITNESS JURY FEES	12	300	-	200
WRECKER SERVICE	-	300	250	300
CONTRACTUAL SERVICES	59,695	80,000	34,698	80,000
ELECTRICITY	9,405	9,600	5,618	9,600
GAS	4,133	5,800	1,748	5,800
TELEPHONE	5,894	6,000	3,040	5,500
WATER & SEWER	2,520	2,700	1,367	2,734
REFUSE	424	500	210	500
BUILDING MAINTENANCE	3,306	5,000	2,228	6,000
EQUIPMENT MAINTENANCE	1,025	1,000	56	1,000
EQUIP MAINT - MOBILE	19,976	15,000	10,849	20,000
MISCELLANEOUS	216	400	152	300
MEMBERSHIPS & DUES	515	600	425	2,400
EDUCATION & TRAINING	4,926	6,500	1,135	5,000
BUILDING ADD & IMPROVEMENTS	-	50,000	-	-
EQUIPMENT	57,184	42,000	36,498	56,500
TOTAL POLICE	1,841,254	2,042,150	1,059,107	2,066,691

	FIRE L	DEPARTM	ENI		
SERVICE DESCRIP	TION		CAPITAL O	UTLAY	
			2017-18	<u>2018-19</u>	2019-20
Prevention - Inspect new	M	lini Pumper		210,000	
construction and enforce fire	codes P	ickup Equip Install	15,000		
of existing commercial and ind	dustrial F	ire Hoses	10,000	10,000	10,00
sites as time permits	N	lotorola Radios	-	10,000	
Save lives and property from	fire N	ew Station Sign			
destruction	A	mbulance		180,000	
Respond to hazardous mater	ial 1	2-Lead		27,000	
ncidents and vehicle accident	ts S	CUBA's			175,00
Training - Establish and supe	ervise				
continuing education to maint	ain				
certification	T	he Mini Pumper sci	neduled to be	purchased in 20	18-19
Education - Provide information	on to w	ill be purchased us	ing \$100,000 i	in committed fur	nd balance
public on fire prevention	fr	om the 2017-2018	budget surplus	S	
Investigation - First line invest	tigation				
of suspected arson cases					
Ambulance - Provide advance	ed				
and the second second second second	IT.	otal	25,000	437,000	185,00
emergency medical care Delliver Public Safety service resolve issues an	OPERA es in an equitab	FIONAL PLAN 20	17-18 Iner and to pa	rtner with our co	mmunity to
Delliver Public Safety service	OPERA es in an equitab	FIONAL PLAN 20 le and efficient mar	17-18 Iner and to pa	rtner with our co	mmunity to
Delliver Public Safety service	OPERA es in an equitab nd problems whil	FIONAL PLAN 20 le and efficient mar	17-18 Iner and to pa ity and securit	rtner with our co	mmunity to
Delliver Public Safety service	OPERA es in an equitab nd problems whil	TIONAL PLAN 20 le and efficient mar le ensuring the safe	17-18 Iner and to pa ity and securit	rtner with our co	mmunity to
Delliver Public Safety service	OPERA es in an equitab nd problems whil	TIONAL PLAN 20 le and efficient mar le ensuring the safe	17-18 Iner and to pa Ity and securit	rtner with our co	mmunity to
Delliver Public Safety service resolve issues an	OPERA es in an equitab nd problems while STA CURRENT 2016-17	TIONAL PLAN 20 le and efficient mar le ensuring the safe	17-18 Iner and to party and securit	rtner with our co	mmunity to
Delliver Public Safety service resolve issues an	OPERA es in an equitab nd problems while STA CURRENT 2016-17 0.5	TIONAL PLAN 20 le and efficient mar le ensuring the safe	17-18 Iner and to part by and securit Y PROPOSED 2017-18 0.5	rtner with our co	mmunity to
Delliver Public Safety service resolve issues an Director Captains	OPERA es in an equitab nd problems while STA CURRENT 2016-17 0.5 3	TIONAL PLAN 20 le and efficient mar le ensuring the safe	17-18 Iner and to party and security PROPOSED 2017-18 0.5 3	rtner with our co	mmunity to
Delliver Public Safety service resolve issues an Director Captains Lieutenants	OPERA es in an equitab nd problems while STA CURRENT 2016-17 0.5 3 3	TIONAL PLAN 20 le and efficient mar le ensuring the safe	17-18 Iner and to part by and securit Y PROPOSED 2017-18 0.5 3 3	rtner with our co	mmunity to
Delliver Public Safety service resolve issues an Director Captains Lieutenants Clerical	OPERA es in an equitab nd problems while STA CURRENT 2016-17 0.5 3 3 0.5	TIONAL PLAN 20 le and efficient mar le ensuring the safe	17-18 Iner and to party and security PROPOSED <u>2017-18</u> 0.5 3 3 0.5	rtner with our co	mmunity to
Delliver Public Safety service resolve issues an Director Captains Lieutenants Clerical Mechanics/Fire	OPERA es in an equitab nd problems while STA CURRENT 2016-17 0.5 3 3 0.5 3 3	TIONAL PLAN 20 le and efficient mar le ensuring the safe	Y PROPOSED 2017-18 0.5 3 0.5 3 0.5 3	rtner with our co	mmunity to
Delliver Public Safety service resolve issues and Director Captains Lieutenants Clerical Mechanics/Fire Fire Fighters	OPERA es in an equitab nd problems while STA CURRENT 2016-17 0.5 3 3 0.5 3 9	TIONAL PLAN 20 le and efficient mar le ensuring the safe	Y PROPOSED 2017-18 0.5 3 0.5 3 9	rtner with our co	mmunity to
Delliver Public Safety service resolve issues an Director Captains Lieutenants Clerical Mechanics/Fire Fire Fighters Reserves	OPERA es in an equitab nd problems while STA CURRENT 2016-17 0.5 3 0.5 3 0.5 3 9 10	TIONAL PLAN 20 le and efficient mar le ensuring the safe	Y PROPOSED 2017-18 0.5 3 0.5 3 0.5 3	rtner with our co	mmunity to
Delliver Public Safety service resolve issues and Director Captains Lieutenants Clerical Mechanics/Fire Fire Fighters	OPERA es in an equitab nd problems while STA CURRENT 2016-17 0.5 3 3 0.5 3 9 10 29	TIONAL PLAN 20 le and efficient mar le ensuring the safe	Y PROPOSED 2017-18 0.5 3 0.5 3 9 10 29	rtner with our co	mmunity to
Delliver Public Safety service resolve issues an Director Captains Lieutenants Clerical Mechanics/Fire Fire Fighters Reserves	OPERA es in an equitab nd problems while STA CURRENT 2016-17 0.5 3 3 0.5 3 9 10 29	FFING SUMMAR	Y PROPOSED 2017-18 0.5 3 0.5 3 9 10 29	rtner with our co	mmunity to
Delliver Public Safety service resolve issues an Director Captains Lieutenants Clerical Mechanics/Fire Fire Fighters Reserves	OPERA es in an equitab nd problems while STA CURRENT 2016-17 0.5 3 0.5 3 0.5 3 9 10 29 BU	FFING SUMMAR	17-18 aner and to participation and securit Y PROPOSED 2017-18 0.5 3 0.5 3 0.5 3 0.5 3 0.5 3 0.5 3 9 10 29	rtner with our co y of our citizens.	mmunity to
Delliver Public Safety service resolve issues an Director Captains Lieutenants Clerical Mechanics/Fire Fire Fighters Reserves	OPERA es in an equitab nd problems while STA CURRENT 2016-17 0.5 3 0.5 3 0.5 3 0.5 3 9 10 29 BU ACTUAL	FFING SUMMAR	17-18 aner and to participation antipation antipation Y PROPOSED 2017-18 0.5 3 0.5 3 0.5 3 0.5 3 9 10 29 C AMENDED	rtner with our co y of our citizens.	mmunity to
Delliver Public Safety service resolve issues and Director Captains Lieutenants Clerical Mechanics/Fire Fire Fighters Reserves Total	OPERA es in an equitab nd problems while CURRENT 2016-17 0.5 3 0.5 3 0.5 3 0.5 3 9 10 29 29 BU ACTUAL 2015-16	FFING SUMMAR	17-18 aner and to participation antipation antipation Y PROPOSED 2017-18 0.5 3 0.5 3 0.5 3 0.5 3 9 10 29 C AMENDED	rtner with our co y of our citizens.	mmunity to
Delliver Public Safety service resolve issues and Director Captains Lieutenants Clerical Mechanics/Fire Fire Fighters Reserves Total Personnel	OPERA es in an equitab nd problems while CURRENT 2016-17 0.5 3 0.5 3 0.5 3 0.5 3 9 10 29 80 ACTUAL 2015-16 1,530,818	FFING SUMMAR DGET SUMMAR ADOPTED <u>2016-17</u> 1,648,800	17-18 aner and to participation antipation antipation Y PROPOSED 2017-18 0.5 3 0.5 3 0.5 3 0.5 3 9 10 29 C AMENDED	rtner with our co y of our citizens. PROPOSED <u>2017-18</u> 1,634,070	mmunity to

	2015-16 ACTIVITY	2016-17 ORIGINAL	2016-17 ACTIVITY	2017-18 REQUESTED
DESCRIPTION		BUDGET	THRU 01/31/17	BUDGET
Dept 335-FIRE				
SALARIES	968,300	983,500	570,419	1,010,280
WAGES	545	3,000	-	
OVERTIME	101,666	130,000	83,030	121,000
WAGES - TEMPORARY	29	3,000	23	50
MEAL ALLOWANCE	13,585	13,700	12,105	13,500
UNIFORMS	1,300	1,800	1,200	1,800
ACCRUED SICK LEAVE	8,378	9,200	4,509	8,100
SOCIAL SECURITY (FICA)	19,553	20,000	13,032	21,150
HEALTH INSURANCE	229,335	252,000	54,860	262,000
DENTAL INSURANCE	7,673	8,700	4,203	7,850
OPTICAL INSURANCE	1,167	2,000	690	1,250
LIFE INSURANCE	3,154	4,600	2,603	4,740
DISABILITY INSURANCE	8,765	10,200	5,505	9,600
PHYSICALS	1,632	5,000	1,659	2,500
UNEMPLOYMENT INSURANCE	405	900	47	378
RETIREMENT	141,000	154,500	83,617	143,800
DEFINED CONTRIBUTION	2,467	2,300	1,443	2,072
WORKERS' COMPENSATION	21,864	44,400	19,034	24,000
OPERATING SUPPLIES	7,038	14,500	8,687	15,000
SUPPLIES	31,249	30,000	10,989	30,000
UNIFORMS & CLEANING	11,061	14,500	7,838	14,500
GAS & OIL	19,297	28,000	11,155	20,000
CONTRACTUAL SERVICES	81,082	70,000	28,921	70,000
ELECTRICITY	11,087	12,000	6,467	11,000
GAS	4,133	6,000	1,748	4,500
TELEPHONE	1,903	2,800	1,274	2,000
WATER & SEWER	2,520	2,600	1,367	2,000
REFUSE	424	500	210	500
BUILDING MAINTENANCE	5,794	9,000	2,145	9,000
EQUIPMENT MAINTENANCE	4,973	6,000	679	5,000
EQUIP MAINT - MOBILE	46,493	35,000	17,199	35,000
EDUCATION & TRAINING	3,805	8,500	1,465	23,000
BUILDING ADD & IMPROVEMENTS	-	66,275	-	
EQUIPMENT	169,363	248,000	43,910	25,000
TOTAL FIRE	1,931,040	2,202,475	1,002,033	1,900,570

SERVIC	E DESCRIPTIO	ON	0	PERATIONA	L PLAN 2017-1	8
Review and approvincluding consultati and zoning requirer inspections for safe compliance; plan re	on on building c ments and ety and building					
Ordinance enforce complaints	ment in respons	e to		CADITA	LOUTLAY	
		10.4425.40		T 1 41 1 4515	2018-19	2019-20
Consult on existing relation to construct costs		perties in	Staff Computer	<u>2017-18</u> 1,500	2010-19	2013-20
Analysis of privatel properties as to coo Report to city coun construction activity	de compliance cil and manager	ment on				
Pre-purchase inspe	ection service		- Total	1,500		
Pre-purchase inspe	ection service	STA	Total FFING SUMMA		-	
Pre-purchase inspe	ection service	STA CURRENT	NR 11 Y 12 72		-	
Pre-purchase inspe	ection service		NR 11 Y 12 72	RY		
		CURRENT	NR 11 Y 12 72	PROPOSED	-	
Buildir	ng Inspector	CURRENT <u>2016-17</u> 1	NR-11 2 12.72	RY PROPOSED 2017-18 1	-	
Buildir Clerica	ng Inspector al	CURRENT 2016-17 1 0.75	NR-11 2 12.72	PROPOSED		
Buildir Clerica Contra	ng Inspector	CURRENT <u>2016-17</u> 1	NR-11 2 12.72	RY PROPOSED <u>2017-18</u> 1 0.9		
Clerica Contra	ng Inspector al actual	CURRENT 2016-17 1 0.75 2	NR-11 2 12.72	RY PROPOSED 2017-18 1 0.9 2		
Buildir Cleric: Contra Code	ng Inspector al actual	CURRENT 2016-17 1 0.75 2 0.5 4.25	NR-11 2 12.72	RY PROPOSED 2017-18 1 0.9 2 0.6 4.5		
Buildir Cleric: Contra Code	ng Inspector al actual	CURRENT 2016-17 1 0.75 2 0.5 4.25	FFING SUMMA	RY PROPOSED 2017-18 1 0.9 2 0.6 4.5	PROPOSED	
Buildir Cleric: Contra Code	ng Inspector al actual	CURRENT 2016-17 1 0.75 2 0.5 4.25 BU	FFING SUMMA	RY PROPOSED 2017-18 1 0.9 2 0.6 4.5 RY		
Buildir Cleric: Contra Code	ng Inspector al actual Enforcement	CURRENT 2016-17 1 0.75 2 0.5 4.25 8U ACTUAL	FFING SUMMA	RY PROPOSED <u>2017-18</u> 1 0.9 2 0.6 4.5 RY AMENDED	PROPOSED	
Buildir Clerica Contra Code Total	ng Inspector al actual Enforcement –	CURRENT 2016-17 1 0.75 2 0.5 4.25 4.25 BU ACTUAL 2015-16	FFING SUMMA	RY PROPOSED <u>2017-18</u> 1 0.9 2 0.6 4.5 RY AMENDED	PROPOSED 2017-18	
Buildir Clerica Contra Code Total	ng Inspector al actual Enforcement –	CURRENT 2016-17 1 0.75 2 0.5 4.25 4.25 BU ACTUAL 2015-16 129,467	FFING SUMMA DGET SUMMAI ADOPTED <u>2016-17</u> 176,700	RY PROPOSED <u>2017-18</u> 1 0.9 2 0.6 4.5 RY AMENDED	PROPOSED 2017-18 82,750	

DESCRIPTION	2015-16 ACTIVITY	2016-17 ORIGINAL BUDGET	2016-17 ACTIVITY THRU 01/31/17	2017-18 REQUESTED BUDGET
Dept 370-BUILDING AND SAFETY				
SALARIES	86,673	123,525	27,513	57,539
WAGES	-	-	6,400	-
ACCRUED SICK LEAVE	4,718	-	-	-
SOCIAL SECURITY (FICA)	7,103	9,950	2,592	4,402
HEALTH INSURANCE	16,314	32,825	3,345	17,530
DENTAL INSURANCE	1,159	1,500	507	785
OPTICAL INSURANCE	126	250	44	110
LIFE INSURANCE	390	850	124	140
DISABILITY INSURANCE	678	1,500	310	439
UNEMPLOYMENT INSURANCE	79	100	11	38
RETIREMENT	9,000	-	-	-
DEFINED CONTRIBUTION	2,843	5,200	764	1,412
WORKERS' COMPENSATION	384	1,000	348	355
OPERATING SUPPLIES	3,793	4,000	999	4,000
CONTRACTUAL SERVICES	51,104	25,000	70,512	146,000
TELEPHONE	562	500	346	500
EQUIPMENT MAINTENANCE	-	100	_	100
LEASE	-	-	-	-
MISCELLANEOUS	-	100	-	100
MEMBERSHIPS & DUES	808	1,000	-	500
EDUCATION & TRAINING	115	2,000	-	500
COL - BUILDING IMPROVEMENTS	-	-	-	-
EQUIPMENT	-	-	-	1,500
TOTAL BUILDING AND SAFETY	185,849	209,400	113,815	235,950

	PUB	LIC WORK			
SERVICE DESCRIPT	ION	OPE	RATIONAL P	PLAN 2017-18	
Street sweeping - 120 curb miles Street Maint - signage, debris rep repairs, off-street right-of-way re Removal of snow and ice of over streets & alleys Street Light Maintenance - city or Paint striping of streets and park Storm sewer inspection and main Storm Sewer catch basin repair of Tree planting, trimming and remo	moval, street pairs r 70 miles of wned ing lots ntenance & replace	Maintain street pro requirements. Develop an Asset	ement, safety,a ograms in acco Management F anagement prac	nd construction p rdance with state Plan for enhancing ctices, and in the i	oractices. regulatory
Fleet Motor Pool			CAPITAL O		0040.00
Respond to citizen service reque Coordinate projects for volunteer	r		<u>2017-18</u> -	<u>2018-19</u> -	<u>2019-20</u> -
organizations to perform public s		- Fotal		•	-
		AFFING SUMMAR			
	STA CURRENT 2016-17	AFFING SUMMAR	PROPOSED 2017-18		
Director Supervisory Clerical Technical Skilled Operators Summer Season	CURRENT	AFFING SUMMAR	PROPOSED		
Supervisory Clerical Technical Skilled Operators	CURRENT 2016-17 0.3 1 1 1 1 7	AFFING SUMMAR	PROPOSED 2017-18 0.3 1 1 1 1 7		
Supervisory Clerical Technical Skilled Operators Summer Season	CURRENT 2016-17 0.3 1 1 1 7 2 2	AFFING SUMMAR	PROPOSED <u>2017-18</u> 0.3 1 1 1 7 3 13.3		
Supervisory Clerical Technical Skilled Operators Summer Season	CURRENT 2016-17 0.3 1 1 1 7 2 2		PROPOSED <u>2017-18</u> 0.3 1 1 1 7 3 13.3	PROPOSED 2017-18 239,907 348,700	

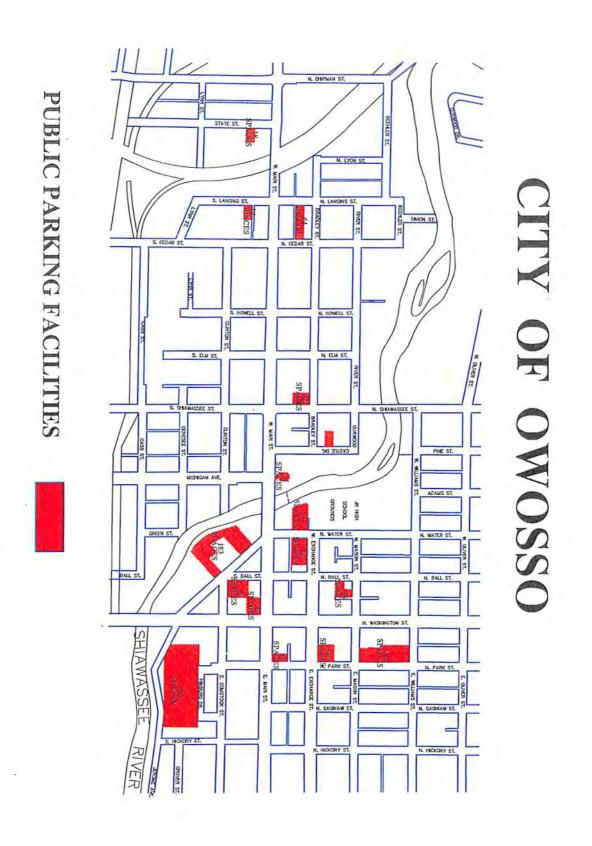
	2015-16 ACTIVITY	2016-17 ORIGINAL	2016-17 ACTIVITY	2017-18 REQUESTED
DESCRIPTION		BUDGET	THRU 01/31/17	BUDGET
Dept 441-PUBLIC WORKS				
SALARIES	77,815	78,700	49,375	61,345
WAGES	38,405	42,000	100,782	97,000
WAGES - TEMPORARY	2,999	-	5,677	5,000
OTHER COMPENSATION	6,997	10,100	37,484	-
SOCIAL SECURITY (FICA)	8,602	10,025	21,899	12,496
HEALTH INSURANCE	16,365	36,900	28,624	28,700
DENTAL INSURANCE	843	2,025	2,855	2,000
OPTICAL INSURANCE	160	350	358	260
LIFE INSURANCE	249	525	693	700
DISABILITY INSURANCE	1,114	925	1,989	1,600
UNEMPLOYMENT INSURANCE	265	175	29	68
RETIREMENT	25,549	26,150	38,472	21,740
DEFINED CONTRIBUTION	8,914	1,300	6,428	4,498
WORKERS' COMPENSATION	(151)	4,725	12,369	4,500
OPERATING SUPPLIES	1,668	4,000	1,180	4,000
GAS & OIL	1,323	3,000	650	3,000
CONTRACTUAL SERVICES	1,951	5,000	1,395	6,000
ELECTRICITY	8,097	20,000	4,547	18,000
GAS	4,157	8,000	1,373	7,000
TELEPHONE	4,570	5,000	2,518	5,500
WATER & SEWER	972	1,000	464	1,200
REFUSE	1,527	2,000	614	2,000
STREET LIGHTING	189,423	200,000	95,067	200,000
DISPOSAL AREA(LANDFILL)	89,716	-	79,364	20,000
BUILDING MAINTENANCE	5,459	7,000	1,008	7,000
STORM SEWER MAINTENANCE	25,349	26,000	4,839	26,000
TREES & GARDEN	(200)	1,000	-	2,500
MISCELLANEOUS OPERATIONS	134	4,000	173	4,000
EQUIPMENT RENTAL	32,293	30,000	1 9, 339	35,000
EDUCATION & TRAINING	1,310	6,000	1,618	6,000
SAFETY TRAINING	369	1,000	-	1,500
COL - BUILDING IMPROVEMENTS	-	30,000	-	
TOTAL PUBLIC WORKS	556,244	566,900	521,183	588,607

		RUSH C			
SERVICE DESCR	IPTION	(OPERATIONA	L PLAN 2017-1	8
ecrease incidence of leaf b		F	Provide leaf pick	up to city residen	ts
/ making available the picku			Provide mont	hly brush pickup	
Il leaves from all four quadr the city	ants		1 TOVIGE MON	ing brach plottap	
the only	5				
rocess more than 15,000 c aves	ubic yard of				
	-				
rovide leaf and brush drop-	off area		CADITA	LOUTLAY	
city residents			2017-18	2018-19	2019-20
		– Fotal			
		FFING SUMM	- ARY	-	
	STA		- ARY PROPOSED	-	
				-	
Full time	STA CURRENT <u>2016-17</u>		PROPOSED 2017-18		
Full time	STA CURRENT 2016-17 PUBLIC WOR	FFING SUMM	PROPOSED <u>2017-18</u> ASSIGNED	-	
Full time	STA CURRENT 2016-17 PUBLIC WOR	FFING SUMM	PROPOSED <u>2017-18</u> ASSIGNED	PROPOSED	
Full time	STA CURRENT 2016-17 PUBLIC WOR	FFING SUMM	PROPOSED 2017-18 ASSIGNED	- PROPOSED 2017-18	
Full time	STA CURRENT 2016-17 PUBLIC WOR	KS CREWS AS	PROPOSED 2017-18 ASSIGNED ARY AMENDED	<u>2017-18</u> 77,000	
	STA CURRENT <u>2016-17</u> PUBLIC WOR DUBLIC WOR BU ACTUAL <u>2015-16</u>	FFING SUMM	PROPOSED 2017-18 ASSIGNED ARY AMENDED	2017-18	
Personnel	STA CURRENT 2016-17 PUBLIC WOR DUBLIC WOR BU ACTUAL 2015-16 89,321	RKS CREWS AS DGET SUMM ADOPTED 2016-17 94,000	PROPOSED 2017-18 ASSIGNED ARY AMENDED	<u>2017-18</u> 77,000	

	2015-16	2016-17	2016-17	2017-18
	ACTIVITY	ORIGINAL	ACTIVITY	REQUESTED
DESCRIPTION		BUDGET	THRU 01/31/17	BUDGET
Dept 528-LEAF AND BRUSH COL	LECTION			
WAGES	49,909	47,000	7,535	47,000
OTHER COMPENSATION	8,119	0	0	-
SOCIAL SECURITY (FICA)	0	0	0	-
FRINGES	31,293	47,000	0	30,000
OPERATING SUPPLIES	1,678	2,000	159	2,000
CONTRACTUAL SERVICES	4,500	20,000	9,000	20,000
SITE MAINTENANCE	0	0	0	-
EQUIPMENT RENTAL	103,983	145,000	16,223	130,000
TOTAL LEAF AND BRUSH	199,482	261,000	32,917	229,000

	PA	ARKING			
SERVICE DESCRIPTI	the second se		RATIONAL P	LAN 2017-18	
Sweeping, paint striping, snow removal, crack sealing & lighting 14 parking lots and over 500 stree spaces	of	Maintain parking fac ment practices. E and traffic	nsure markings		ith ADA
TORU DIO			CAPITAL O	JTLAY	
	P. State		2017-18	2018-19	2019-20
				-	
		otal	-	-	
	PUBLIC WOR	KS CREWS AS AS	SSIGNED		
	BUDO	GET SUMMARY			
	BUDO	GET SUMMARY ADOPTED	AMENDED	PROPOSED	
		ADOPTED 2016-17	AMENDED 2016-17	2017-18	
Personnel	ACTUAL	ADOPTED <u>2016-17</u> 23,000		<u>2017-18</u> 24,000	
Personnel Operating	ACTUAL 2015-16	ADOPTED 2016-17		2017-18	
	ACTUAL <u>2015-16</u> 24,035	ADOPTED <u>2016-17</u> 23,000		<u>2017-18</u> 24,000	

DESCRIPTION	2015-16 ACTIVITY	2016-17 ORIGINAL BUDGET	2016-17 ACTIVITY THRU 01/31/17	2017-18 REQUESTED BUDGET
Dept 585-PARKING				
WAGES	13,558	11,000	3,042	12,000 ·
OTHER COMPENSATION	2,147	2,700	-	2,700
FRINGES	8,330	9,300	-	9,300
OPERATING SUPPLIES	8,717	4,000	2,434	4,500
CONTRACTUAL SERVICES	2,351	1,000	-	2,000
MAINTENANCE	2,098	2,000	124	2,000
EQUIPMENT RENTAL	15,825	16,000	6,044	16,500
SYSTEM IMPROVEMENTS	62,578	-	-	-
TOTAL PARKING	115,604	46,000	11,644	49,000



Z

CC	OMMUN	ITY DE	/ELOP	MENT		
SERVICE DESCRIPTION						
* Community analysis, design and planning for all types of land use				an Update		
* Staff support for planning commission and zoning board of appeals and brownfield authority	Zoning Ordinance Update Streamlining of zoning and planning processes					
	Comple	tion of Redeve	lopment Rea	dy Community	Engagement	Process
			CAPITAL	OUTLAY		
* Industrial, residential and commercial redevelopment	<u>2017-18</u> -	<u>2018-19</u> -	<u>2019-20</u> -	<u>2020-21</u> -	<u>2021-22</u>	<u>2022-23</u> -
* Administrative oversight of assessing and building departments						
* Grants coordinator		3	-	•		
	ST	AFFING SU	MMARY			
		CURRENT 2016-17		PROPOSED 2017-18		
Director		1		1		
Asst. Com. Dev.		0.5		0		
Clerical		0.25		0.1		
DDA				0.4		
Total		1.75		1.5		
	B	UDGET SUN	IMARY			
	ACTUAL	ADOPTED	AMENDED	PROPOSED		
	2015-16	2016-17	2016-17	2017-18		
	00 204	108,175		93,264		
Personnel	96,294	100,175				
Personnel Operating COL	96,294 8,117	11,600	t de la companya de	41,080		

	2015-16 ACTIVITY	2016-17 ORIGINAL	2016-17 ACTIVITY	2017-18 REQUESTED
DESCRIPTION		BUDGET	THRU 01/31/17	BUDGET


Dept 728-COMMUNITY DEVELO	PMENT			
SALARIES	71,496	82,800	46,290	75,324
WAGES - TEMPORARY	223	-	338	-
ACCRUED SICK LEAVE	1,998	1,000	171	-
SOCIAL SECURITY (FICA)	5,736	6,700	3,476	6,103
HEALTH INSURANCE	10,913	11,000	529	6,985
DENTAL INSURANCE	386	1,150	46	120
OPTICAL INSURANCE	43	200	5	20
LIFE INSURANCE	535	675	339	525
DISABILITY INSURANCE	751	900	525	877
UNEMPLOYMENT INSURANCE	21	50	-	20
RETIREMENT	1,000	-	106	-
DEFINED CONTRIBUTION	2,980	3,350	1,592	3,060
WORKERS' COMPENSATION	212	350	240	230
OPERATING SUPPLIES	950	1,500	308	1,500
CONTRACTUAL SERVICES	2,120	5,000	2,119	34,580
EQUIPMENT MAINTENANCE	-	100	-	-
MEMBERSHIPS & DUES	1,811	1,000	869	1,000
EDUCATION & TRAINING	3,236	4,000	2,557	4,000
TOTAL COMMUNITY DEVEL	104,411	119,775	59,510	134,344

	F	PARKS					
SERVICE DESCRIPTIO	N	OPER	RATIONAL P	LAN 2017-18			
* Mow all parks, including soccer fields, amphitheater and ball diamonds on a twice weekly schedule; mow more than 120 acre	F	aintain exisiting fac Plan by identifing ca mplementing safety	pital improvem	ent needs, and d	Irafting and		
		CAPITAL OUTLAY 2017-18 2018-19 2					
			2017-18	2018-19	2019-20		
	N	one	-	-			
* Coordinate volunteer organizations and seasonal employees to enhance facilities							
* Maintain park pavillions, tennis cou volleyball courts, basketball courts fields, ball fields, and playground e	, soccer						
	Тс	otal	-		÷		
	STAF	FING SUMMARY					
Two Public Works employees and tv F	Public Works c	mp employees main crews and seasonal GET SUMMARY		95.			
	BUD	GET SUMMART					
	BUD ACTUAL	ADOPTED	AMENDED	PROPOSED			
	and the second second		AMENDED 2016-17	PROPOSED 2017-18			
	ACTUAL	ADOPTED					
a second	ACTUAL 2015-16	ADOPTED 2016-17		<u>2017-18</u>			
Personnel	ACTUAL <u>2015-16</u> 104,552	ADOPTED <u>2016-17</u> 103,850		<u>2017-18</u> 108,350			

DESCRIPTION	2015-16 ACTIVITY	2016-17 ORIGINAL BUDGET	2016-17 ACTIVITY THRU 01/31/17	2017-18 REQUESTED BUDGET
Dept 756-PARKS				
WAGES	57,191	56,000	21,240	60,000
OTHER COMPENSATION	9,722	1,350	-	1,350
FRINGES	37,639	46,500	-	47,000
OPERATING SUPPLIES	1,104	3,000	299	3,000
CONTRACTUAL SERVICES	10,952	6,000	2,893	10,000
ELECTRICITY	8,536	12,000	4,676	11,000
GAS	-	-	-	50
WATER & SEWER	3,707	5,000	7,005	7,000
REFUSE	557	1,000	234	1,000
BUILDING MAINTENANCE	14,017	-	5,931	15,000
BENTLEY PARK RENOVATION	-	-	-	1,000
BLDG MAINTENANCE-BALLFIELDS	4,248	-	1,735	2,000
TREES & GARDEN	(700)	1,000	733	2,500
EMERSON GROVE TREE PLANTING	-	-	-	-
EQUIPMENT RENTAL	53,766	58,000	38,975	60,000
TOTAL PARKS	200,739	189,850	83,721	220,900

.

CITY OF OWOSSO PARKS



Hugh Parker Soccer Field

Grand Avenue Park

Skate Park

	2015-16 ACTIVITY	2016-17 ORIGINAL	2016-17 ACTIVITY	2017-18 REQUESTED
DESCRIPTION		BUDGET	THRU 01/31/17	BUDGET
Dept 966-TRANSFERS OUT				
TRANSFER TO HISTORICAL COMMISSION	44,070	43,850	25,580	33,000
TRANSFER TO AIRPORT	8,723	7,000	-	7,000
TRANSFER-RETIREMENT	95,356	126,550	-	126,550
TOTAL TRANSFERS OUT	148,149	177,400	25,580	166,550
Dept 999-OTHER FINANCING USES				
OTHER FINANCING USES- FUND BALANCE	-	-	-	117,717
TOTAL OTHER FINANCING USES	-	-	-	117,717
APPROPRIATIONS - FUND 101	6,946,279	7,723,050	4,027,362	7,409,531

	SERVICE	E DESCRIPT	ION	
	* Storm se	ewer & catch b	pasin	
	* Street maint			
		affic control		
		* Bridges		
	* Snow	and ice contr	ol	
		* Trees		
*	Sidewalk main	ntenance - cit	y property	
5	STREET IMP	ROVEMENT	PLAN	
August -		2017-18	2018-19	2019-20
		÷		-
	STAFFI	- NG SUMMA	- RY	
	STAFFI CURRENT	NG SUMMA	- RY PROPOSED	
		- NG SUMMA	a little and a second sec	-
ENGINEER, SUPEI	CURRENT 2016-17		PROPOSED 2017-18	
	CURRENT <u>2016-17</u> RVISOR, CAD	OPERATOR	PROPOSED <u>2017-18</u> , SUPPORT A	AS ASSIGNED
ENGINEER, SUPER	CURRENT <u>2016-17</u> RVISOR, CAD	OPERATOR	PROPOSED <u>2017-18</u> , SUPPORT A	AS ASSIGNED
	CURRENT <u>2016-17</u> RVISOR, CAD (S and PUBLI	OPERATOR	PROPOSED <u>2017-18</u> , SUPPORT A CREWS AS A	AS ASSIGNED
	CURRENT <u>2016-17</u> RVISOR, CAD (S and PUBLI	OPERATOR	PROPOSED <u>2017-18</u> , SUPPORT A CREWS AS A	AS ASSIGNED
PUBLIC WORK	CURRENT <u>2016-17</u> RVISOR, CAD (S and PUBLIC BUDGI ACTUAL <u>2015-16</u>	OPERATOR C UTILITIES (ET SUMMAR ADOPTED <u>2016-17</u>	PROPOSED <u>2017-18</u> , SUPPORT A CREWS AS A	AS ASSIGNED SSIGNED
PUBLIC WORK	CURRENT <u>2016-17</u> RVISOR, CAD (S and PUBLIC BUDGI ACTUAL <u>2015-16</u> 95,503	OPERATOR C UTILITIES (ET SUMMAR ADOPTED <u>2016-17</u> 621,625	PROPOSED <u>2017-18</u> , SUPPORT A CREWS AS A CREWS AS A	AS ASSIGNED SSIGNED PROPOSED 2017-18
PUBLIC WORK Construction Maintenance	CURRENT <u>2016-17</u> RVISOR, CAD (S and PUBLIC BUDGI ACTUAL <u>2015-16</u> 95,503 441,012	O OPERATOR C UTILITIES (ET SUMMAR ADOPTED <u>2016-17</u> 621,625 640,900	PROPOSED <u>2017-18</u> , SUPPORT A CREWS AS A CREWS AS A	AS ASSIGNED SSIGNED PROPOSED 2017-18 - 442,440
PUBLIC WORK Construction Maintenance Engineering	CURRENT <u>2016-17</u> RVISOR, CAD (S and PUBLIC BUDGI ACTUAL <u>2015-16</u> 95,503 441,012 150,284	O OPERATOR C UTILITIES (ET SUMMAR ADOPTED <u>2016-17</u> 621,625 640,900 167,500	PROPOSED <u>2017-18</u> , SUPPORT A CREWS AS A CREWS AS A	AS ASSIGNED SSIGNED PROPOSED <u>2017-18</u> - 442,440 171,375
PUBLIC WORK Construction Maintenance	CURRENT <u>2016-17</u> RVISOR, CAD (S and PUBLIC BUDGI ACTUAL <u>2015-16</u> 95,503 441,012	O OPERATOR C UTILITIES (ET SUMMAR ADOPTED <u>2016-17</u> 621,625 640,900	PROPOSED <u>2017-18</u> , SUPPORT A CREWS AS A CREWS AS A	AS ASSIGNED SSIGNED PROPOSED 2017-18 - 442,440

	2015-16 ACTIVITY	2016-17 ORIGINAL	2016-17 ACTIVITY	2017-18 REQUESTED
DESCRIPTION		BUDGET	THRU 01/31/17	BUDGET
Fund 202 - MAJOR STREET FU	ND			
GRANT-FEDERAL	-	352,000	352,000	375,000
STATE SOURCES	39,977	29,600	-	29,600
TRUNKLINE MAINTENANCE	48,028	54,000	349	39,378
GAS & WEIGHT TAX	794,054	963,400	334,677	815,000
MISCELLANEOUS	120,233	22,500	-	
SPECIAL ASSESSMENT	26,331	74,325	26,322	26,300
ESTIMATED REVENUES	1,028,623	1,495,825	713,348	1,285,278
=		•		

•

.

.

	2015-16 ACTIVITY	2016-17 ORIGINAL	2016-17 ACTIVITY	2017-18 REQUESTED
DESCRIPTION		BUDGET	THRU 01/31/17	BUDGET
Fund 202 - MAJOR STREET FUND				
OPERATING SUPPLIES	192	-	185	-
CONTRACTUAL SERVICES	95,311	621,625	515,413	-
TRANSFER TO STREETS				375,000
TOTAL	95,503	621,625	515,598	375,000
Dept 463-STREET MAINTENANCE				
WAGES	35,876	34,500	16,771	31,000
FRINGES	29,127	34,500	-	29,000
OPERATING SUPPLIES	17,620	10,000	23,631	20,000
CONTRACTUAL SERVICES	77,794	274,325	46,070	80,000
EQUIPMENT RENTAL	53,375	60,500	26,839	55,000
TOTAL	213,792	413,825	113,311	215,000
Dept 473-BRIDGE MAINTENANCE				
WAGES	17	500	-	500
FRINGES	14	500	-	500
OPERATING SUPPLIES	-	50	-	100
CONTRACTUAL SERVICES	3,283	700	-	700
EQUIPMENT RENTAL	9	300	-	500
TOTAL	3,323	2,050	-	2,300
Dept 474-TRAFFIC SERVICES-MAIN	TENANCE			
WAGES	1,618	2,000	141	2,000
FRINGES	1,324	2,00Ö	-	2,000
OPERATING SUPPLIES	1,498	3,000	210	3,500
CONTRACTUAL SERVICES	14,320	15,000	627	15,000
UTILITIES	1,675	3,500	53	3,500
EQUIPMENT RENTAL	1,397	1,500	76	1,500
TOTAL	21,832	27,000	1,107	27,500
Dept 478-SNOW & ICE CONTROL				
WAGES	21,295	20,000	-	20,000
FRINGES	17,430	20,000	-	20,000
OPERATING SUPPLIES	44,462	50,000	-	50,000
EQUIPMENT RENTAL	42,252	35,000	-	35,000
TOTAL	125,439	125,000	-	125,000

DESCRIPTION BUDGET THRU 01/31/17 BUDGET Dept 480-TREE TRIMMING WAGES 6,697 8,000 3,430 8,000 PRINCES 5,481 8,000 - 8,000 OPERATING SUPPLIES 100 1,000 1,833 1,000 CONTRACTUAL SERVICES - - - 5,000 EQUIPMENT RENTAL 12,475 8,500 35,845 65,500 TOTAL 24,753 25,500 10,940 30,500 Dept 482-ADMINISTRATION & ENGINEERING SALARIES 55,685 56,000 35,845 65,500 SOCIAL SECURITY (FICA) 4,267 4,800 2,743 5,625 MENTAL INSURANCE 4,301 5,300 1,085 5,300 DENTAL INSURANCE 184 175 96 175 DISABILITY INSURANCE 310 350 193 400 RETIREMENT 9,600 3,200 6,770 11,600 WORKERS' COMPENSATION 412 600 147 500		2015-16 ACTIVITY	2016-17 ORIGINAL	2016-17 ACTIVITY	2017-18 REQUESTED
WAGES 6,697 8,000 3,430 8,000 FRINGES 5,481 8,000 - 8,000 OPERATING SUPPLIES 100 1,000 1,833 1,000 CONTRACTUAL SERVICES - - 5,000 EQUIPMENT RENTAL 12,475 8,500 5,677 8,500 TOTAL 24,753 25,500 10,940 30,500 Dept 482-ADMINISTRATION & ENGINEERING - - - 5,000 SALARIES 55,685 56,000 35,845 65,500 SOCIAL SECURITY (FICA) 4,267 4,800 2,743 5,625 OPTICAL INSURANCE 289 525 158 525 OPTICAL INSURANCE 36 50 19 50 DIFTAL INSURANCE 184 175 96 175 DISABILITY INSURANCE 1310 350 193 400 RETIREMENT 9,600 32,00 6,770 11,600 WORKERS' COMPENSATION 412 600	DESCRIPTION				
FRINGES 5,481 8,000 - 8,000 OPERATING SUPPLIES 100 1,000 1,833 1,000 CONTRACTUAL SERVICES - - - 5,000 EQUIPMENT RENTAL 12,475 8,500 36,577 8,500 TOTAL 24,753 25,500 10,940 30,500 Dept 482-ADMINISTRATION & ENGINEERING 5 5 56,805 56,000 35,845 65,500 SOCIAL SECURITY (FICA) 4,267 4,800 2,743 5,625 HEALTH INSURANCE 289 525 158 525 OPTICAL INSURANCE 36 50 19 50 LIFE INSURANCE 310 350 193 400 RETIREMENT 9,600 3,200 6,770 11,600 WORKERS' COMPENSATION 412 600 147 500 PROFESSIONAL SERVICES: ADMIN 200 500 - 200 CONTRIBUTION-GF ADMIN 75,000 96,000 56,000 81,500 <td>Dept 480-TREE TRIMMING</td> <td></td> <td> # # # # # # # # #</td> <td></td> <td></td>	Dept 480-TREE TRIMMING		# # # # # # # # #		
OPERATING SUPPLIES 100 1,000 1,833 1,000 CONTRACTUAL SERVICES - - - 5,000 EQUIPMENT RENTAL 12,475 8,500 5,677 8,500 TOTAL 24,753 25,500 10,940 30,500 Dept 482-ADMINISTRATION & ENGINEERING 5	WAGES	6,697	8,000	3,430	8,000
CONTRACTUAL SERVICES - - 5,000 EQUIPMENT RENTAL 12,475 8,500 5,677 8,500 TOTAL 24,753 25,500 10,940 30,500 Dept 482-ADMINISTRATION & ENGINEERING 54,625 56,000 35,845 65,500 SOCIAL SECURITY (FICA) 4,267 4,800 2,743 5,625 DENTAL INSURANCE 4,301 5,300 1,085 5,300 DENTAL INSURANCE 289 525 158 525 OPTICAL INSURANCE 184 175 96 175 DISABILITY INSURANCE 310 350 193 400 RETIREMENT 9,600 3,200 6,770 11,600 WORKERS' COMPENSATION 412 600 147 500 PROFESSIONAL SERVICES: ADMIN 200 500 - 200 CONTRIBUTION-GF ADMIN 75,000 96,000 56,000 81,500 TOTAL 150,284 167,500 103,056 171,375 Dept 484-TRUNKL	FRINGES	5,481	8,000	-	8,000
EQUIPMENT RENTAL TOTAL 12,475 8,500 5,677 8,500 TOTAL 24,753 25,500 10,940 30,500 Dept 482-ADMINISTRATION & ENGINEERING SALARIES 55,685 56,000 35,845 65,500 SOCIAL SECURITY (FICA) 4,267 4,800 2,743 5,625 HEALTH INSURANCE 289 525 158 525 OPTICAL INSURANCE 36 50 19 50 LIFE INSURANCE 184 175 96 175 DISABILITY INSURANCE 310 350 193 400 RETIREMENT 9,600 3,200 6,770 11,600 WORKERS' COMPENSATION 412 600 147 500 PROFESSIONAL SERVICES: ADMIN 200 500 - 200 CONTRIBUTION-GF ADMIN 75,000 96,000 56,000 81,500 TOTAL 150,284 167,500 103,056 171,375 Dept 484-TRUNKLINE SUPERVISOR 34,699 252,650 174,475	OPERATING SUPPLIES	100	1,000	1,833	1,000
TOTAL 24,753 25,500 10,940 30,500 Dept 482-ADMINISTRATION & ENGINEERING SALARIES 55,685 56,000 35,845 65,500 SOCIAL SECURITY (FICA) 4,267 4,800 2,743 5,625 HEALTH INSURANCE 289 525 158 525 OPTICAL INSURANCE 36 50 19 50 DISABILITY INSURANCE 310 350 193 400 RETIREMENT 9,600 3,200 6,770 11,600 WORKERS' COMPENSATION 412 600 147 500 PROFESSIONAL SERVICES: ADMIN 200 500 - 200 CONTRIBUTION-GF ADMIN 75,000 96,000 56,000 81,500 TOTAL 150,284 167,500 103,056 171,375 Dept 484-TRUNKLINE SUPERVISOR 4,371 5,900 383 4,500 TOTAL 198,514 65,800 34,699 252,650 TOTAL 198,514 65,800 34,699 252,650	CONTRACTUAL SERVICES	-	-	-	5,000
Dept 482-ADMINISTRATION & ENGINEERING SALARIES 55,685 56,000 35,845 65,500 SOCIAL SECURITY (FICA) 4,267 4,800 2,743 5,625 HEALTH INSURANCE 289 525 158 525 OPTICAL INSURANCE 36 50 19 50 LIFE INSURANCE 184 175 96 175 DISABILITY INSURANCE 310 350 193 400 RETIREMENT 9,600 3,200 6,770 11,600 WORKERS' COMPENSATION 412 600 147 500 PROFESSIONAL SERVICES: ADMIN 200 500 - 200 CONTRIBUTION-GF ADMIN 75,000 96,000 56,000 81,500 TOTAL 150,284 167,500 103,056 171,375 Dept 484-TRUNKLINE SUPERVISOR SALARIES 4,371 5,900 383 4,500 TOTAL 198,514 65,800 34,699 252,650 TOTAL 198,514 65,800 34,699	EQUIPMENT RENTAL	12,475	8,500	5,677	8,500
SALARIES 55,685 56,000 35,845 65,500 SOCIAL SECURITY (FICA) 4,267 4,800 2,743 5,625 HEALTH INSURANCE 4,301 5,300 1,085 5,300 DENTAL INSURANCE 289 525 158 525 OPTICAL INSURANCE 36 50 19 50 LIFE INSURANCE 184 175 96 175 DISABILITY INSURANCE 310 350 193 400 RETIREMENT 9,600 3,200 6,770 11,600 WORKERS' COMPENSATION 412 600 147 500 PROFESSIONAL SERVICES: ADMIN 200 500 - 200 CONTRIBUTION-GF ADMIN 75,000 96,000 56,000 81,500 TOTAL 150,284 167,500 103,056 171,375 Dept 484-TRUNKLINE SUPERVISOR 5,400 34,699 252,650 TOTAL 198,514 65,800 34,699 252,650 TOTAL 198,514	TOTAL	24,753	25,500	10,940	30,500
SALARIES 55,685 56,000 35,845 65,500 SOCIAL SECURITY (FICA) 4,267 4,800 2,743 5,625 HEALTH INSURANCE 4,301 5,300 1,085 5,300 DENTAL INSURANCE 289 525 158 525 OPTICAL INSURANCE 36 50 19 50 LIFE INSURANCE 184 175 96 175 DISABILITY INSURANCE 310 350 193 400 RETIREMENT 9,600 3,200 6,770 11,600 WORKERS' COMPENSATION 412 600 147 500 PROFESSIONAL SERVICES: ADMIN 200 500 - 200 CONTRIBUTION-GF ADMIN 75,000 96,000 56,000 81,500 TOTAL 150,284 167,500 103,056 171,375 Dept 484-TRUNKLINE SUPERVISOR 5,400 34,699 252,650 TOTAL 198,514 65,800 34,699 252,650 Dept 485-LOCAL STREET TRANSFER	Dept 482-ADMINISTRATION & ENG	INEERING			
SOCIAL SECURITY (FICA) 4,267 4,800 2,743 5,625 HEALTH INSURANCE 4,301 5,300 1,085 5,300 DENTAL INSURANCE 289 525 158 525 OPTICAL INSURANCE 36 50 19 50 LIFE INSURANCE 184 175 96 175 DISABILITY INSURANCE 310 350 193 400 RETIREMENT 9,600 3,200 6,770 11,600 WORKERS' COMPENSATION 412 600 147 500 PROFESSIONAL SERVICES: ADMIN 200 500 - 200 CONTRIBUTION-GF ADMIN 75,000 96,000 56,000 81,500 TOTAL 150,284 167,500 103,056 171,375 Dept 484-TRUNKLINE SUPERVISOR 5,900 383 4,500 TOTAL 4,371 5,900 383 4,500 Dept 485-LOCAL STREET TRANSFER TRANSFER TO LOCAL STREET TRANSFER 900 - 900 TOTAL	•		56,000	35,845	65,500
HEALTH INSURANCE 4,301 5,300 1,085 5,300 DENTAL INSURANCE 289 525 158 525 OPTICAL INSURANCE 36 50 19 50 LIFE INSURANCE 184 175 96 175 DISABILITY INSURANCE 310 350 193 400 RETIREMENT 9,600 3,200 6,770 11,600 WORKERS' COMPENSATION 412 600 147 500 PROFESSIONAL SERVICES: ADMIN 200 500 - 200 CONTRIBUTION-GF ADMIN 75,000 96,000 56,000 81,500 TOTAL 150,284 167,500 103,056 171,375 Dept 484-TRUNKLINE SUPERVISOR 5,800 34,699 252,650 TOTAL 4,371 5,900 383 4,500 Dept 485-LOCAL STREET TRANSFER TRANSFER TO LOCAL STREET 198,514 65,800 34,699 252,650 TOTAL 198,514 65,800 34,699 252,650 Dept 48		•		-	•
DENTAL INSURANCE 289 525 158 525 OPTICAL INSURANCE 36 50 19 50 LIFE INSURANCE 184 175 96 175 DISABILITY INSURANCE 310 350 193 400 RETIREMENT 9,600 3,200 6,770 11,600 WORKERS' COMPENSATION 412 600 147 500 PROFESSIONAL SERVICES: ADMIN 200 500 - 200 CONTRIBUTION-GF ADMIN 75,000 96,000 56,000 81,500 TOTAL 150,284 167,500 103,056 171,375 Dept 484-TRUNKLINE SUPERVISOR 5,900 383 4,500 SALARIES 4,371 5,900 383 4,500 TOTAL 198,514 65,800 34,699 252,650 TOTAL 198,514 65,800 34,699 252,650 TOTAL 198,514 65,800 34,699 252,650 TOTAL 198,514 65,800	· ·	-	•		
OPTICAL INSURANCE 36 50 19 50 LIFE INSURANCE 184 175 96 175 DISABILITY INSURANCE 310 350 193 400 RETIREMENT 9,600 3,200 6,770 11,600 WORKERS' COMPENSATION 412 600 147 500 PROFESSIONAL SERVICES: ADMIN 200 500 - 200 CONTRIBUTION-GF ADMIN 75,000 96,000 56,000 81,500 TOTAL 150,284 167,500 103,056 171,375 Dept 484-TRUNKLINE SUPERVISOR 5 343 4,500 TOTAL 4,371 5,900 383 4,500 Dept 485-LOCAL STREET TRANSFER 198,514 65,800 34,699 252,650 TOTAL 198,514 65,800 34,699 252,650 Dept 486-TRUNKLINE SURFACE MAINTENANCE 198,514 65,800 34,699 252,650 Dept 486-TRUNKLINE SURFACE MAINTENANCE 5 1,500 800 800		-	•	-	
LIFE INSURANCE 184 175 96 175 DISABILITY INSURANCE 310 350 193 400 RETIREMENT 9,600 3,200 6,770 11,600 WORKERS' COMPENSATION 412 600 147 500 PROFESSIONAL SERVICES: ADMIN 200 500 - 200 CONTRIBUTION-GF ADMIN 75,000 96,000 56,000 81,500 TOTAL 150,284 167,500 103,056 171,375 Dept 484-TRUNKLINE SUPERVISOR SALARIES 4,371 5,900 383 4,500 TOTAL 4,371 5,900 383 4,500 Dept 485-LOCAL STREET TRANSFER TRANSFER TO LOCAL STREET 198,514 65,800 34,699 252,650 TOTAL 198,514 65,800 34,699 252,650 Dept 486-TRUNKLINE SURFACE MAINTENANCE WAGES 719 900 - 900 FRINGES 5 1,500 - 800 EQUIPMENT RENTAL 629 600 - 000 TOTAL 1,942 3,900 - 3,200 Dept 488-TRUNKLINE SWEEPING & FLUSHING WAGES 756 400 - 700 FRINGES 619 400 - 700 EQUIPMENT RENTAL 1,398 1,600 - 1,600		36	50	19	50
RETIREMENT 9,600 3,200 6,770 11,600 WORKERS' COMPENSATION 412 600 147 500 PROFESSIONAL SERVICES: ADMIN 200 500 - 200 CONTRIBUTION-GF ADMIN 75,000 96,000 56,000 81,500 TOTAL 150,284 167,500 103,056 171,375 Dept 484-TRUNKLINE SUPERVISOR 5,900 383 4,500 SALARIES 4,371 5,900 383 4,500 TOTAL 4,371 5,900 383 4,500 Dept 485-LOCAL STREET TRANSFER TRANSFER TO LOCAL STREET 198,514 65,800 34,699 252,650 TOTAL 198,514 65,800 34,699 252,650 Dept 486-TRUNKLINE SURFACE MAINTENANCE WAGES 719 900 - 900 FRINGES 589 900 - 900 - 900 OPERATING SUPPLIES 5 1,500 - 800 - 600 EQUIPMENT RENTAL 629		184	175	96	175
WORKERS' COMPENSATION 412 600 147 500 PROFESSIONAL SERVICES: ADMIN 200 500 - 200 CONTRIBUTION-GF ADMIN 75,000 96,000 56,000 81,500 TOTAL 150,284 167,500 103,056 171,375 Dept 484-TRUNKLINE SUPERVISOR 5 383 4,500 SALARIES 4,371 5,900 383 4,500 TOTAL 4,371 5,900 383 4,500 Dept 485-LOCAL STREET TRANSFER TRANSFER TO LOCAL STREET 198,514 65,800 34,699 252,650 TOTAL 198,514 65,800 34,699 252,650 Dept 486-TRUNKLINE SURFACE MAINTENANCE WAGES 719 900 - 900 PRINGES 589 900 - 900 900 - 900 OPERATING SUPPLIES 5 1,500 - 800 EQUIPMENT RENTAL 629 600 - 600 TOTAL 1,942 3,900 -	DISABILITY INSURANCE	310	350	193	400
Dept PROFESSIONAL SERVICES: ADMIN 200 500 - 200 CONTRIBUTION-GF ADMIN 75,000 96,000 56,000 81,500 TOTAL 150,284 167,500 103,056 171,375 Dept 484-TRUNKLINE SUPERVISOR 5,900 383 4,500 SALARIES 4,371 5,900 383 4,500 TOTAL 4,371 5,900 383 4,500 Dept 485-LOCAL STREET TRANSFER TRANSFER TO LOCAL STREET 198,514 65,800 34,699 252,650 TOTAL 198,514 65,800 34,699 252,650 Dept 486-TRUNKLINE SURFACE MAINTENANCE WAGES 719 900 - 900 PRINGES 589 900 - 900 - 900 - 900 - 900 - 900 - 900 - 900 - 900 - 900 - 900 - 900 - 900 - 1,9142	RETIREMENT	9,600	3,200	6,770	11,600
CONTRIBUTION-GF ADMIN 75,000 96,000 56,000 81,500 TOTAL 150,284 167,500 103,056 171,375 Dept 484-TRUNKLINE SUPERVISOR 4,371 5,900 383 4,500 TOTAL 4,371 5,900 383 4,500 Dept 485-LOCAL STREET TRANSFER 4,371 5,900 383 4,500 Dept 485-LOCAL STREET TRANSFER 198,514 65,800 34,699 252,650 TOTAL 198,514 65,800 34,699 252,650 Dept 486-TRUNKLINE SURFACE MAINTENANCE WAGES 719 900 - 900 FRINGES 589 900 - 900 900 - 900 OPERATING SUPPLIES 5 1,500 - 800 - 600 - 600 - 600 - 3,200 - 3,200 - 3,200 - 3,200 - 3,200 - 3,200 - 3,200 - 3,200 - 3,200	WORKERS' COMPENSATION	412	600	147	500
TOTAL 150,284 167,500 103,056 171,375 Dept 484-TRUNKLINE SUPERVISOR 4,371 5,900 383 4,500 SALARIES 4,371 5,900 383 4,500 TOTAL 4,371 5,900 383 4,500 Dept 485-LOCAL STREET TRANSFER 4,371 5,900 383 4,500 Dept 485-LOCAL STREET TRANSFER 198,514 65,800 34,699 252,650 TOTAL 198,514 65,800 34,699 252,650 Dept 486-TRUNKLINE SURFACE MAINTENANCE WAGES 719 900 - 900 FRINGES 589 900 - 900 - 900 OPERATING SUPPLIES 5 1,500 - 800 EQUIPMENT RENTAL 629 600 - 600 TOTAL 1,942 3,900 - 3,200 - 3,200 Dept 488-TRUNKLINE SWEEPING & FLUSHING WAGES 756 400 - 700 FRINGES 619 <td< td=""><td>PROFESSIONAL SERVICES: ADMIN</td><td>200</td><td>500</td><td>-</td><td>200</td></td<>	PROFESSIONAL SERVICES: ADMIN	200	500	-	200
Dept 484-TRUNKLINE SUPERVISOR SALARIES 4,371 5,900 383 4,500 TOTAL 4,371 5,900 383 4,500 Dept 485-LOCAL STREET TRANSFER 4,371 5,900 383 4,500 Dept 485-LOCAL STREET TRANSFER 198,514 65,800 34,699 252,650 TOTAL 198,514 65,800 34,699 252,650 Dept 486-TRUNKLINE SURFACE MAINTENANCE WAGES 719 900 - 900 FRINGES 589 900 - 900 900 OPERATING SUPPLIES 5 1,500 - 800 EQUIPMENT RENTAL 629 600 - 600 - 600 - 3,200 - 3,200 - 3,200 - 3,200 - 3,200 - 3,200 - 3,200 - 3,200 - 3,200 - 3,200 - 3,200 - 3,200 - 3,200 - 3,200 - 3,200 - <	CONTRIBUTION-GF ADMIN	75,000	96,000	56,000	81,500
SALARIES 4,371 5,900 383 4,500 TOTAL 4,371 5,900 383 4,500 Dept 485-LOCAL STREET TRANSFER 198,514 65,800 34,699 252,650 TOTAL 198,514 65,800 34,699 252,650 TOTAL 198,514 65,800 34,699 252,650 Dept 486-TRUNKLINE SURFACE MAINTENANCE WAGES 719 900 - 900 FRINGES 589 900 - 900 900 - 900 OPERATING SUPPLIES 5 1,500 - 800 - 600 - 600 - 600 - 3,200 - 3,200 - 3,200 - 3,200 - 3,200 - 3,200 - 3,200 - 3,200 - 3,200 - 3,200 - 3,200 - 3,200 - 3,200 - 3,200 - 3,200 - 3,200 - 3,200	TOTAL	150,284	167,500	103,056	171,375
SALARIES 4,371 5,900 383 4,500 TOTAL 4,371 5,900 383 4,500 Dept 485-LOCAL STREET TRANSFER 198,514 65,800 34,699 252,650 TOTAL 198,514 65,800 34,699 252,650 TOTAL 198,514 65,800 34,699 252,650 Dept 486-TRUNKLINE SURFACE MAINTENANCE WAGES 719 900 - 900 FRINGES 589 900 - 900 900 - 900 OPERATING SUPPLIES 5 1,500 - 800 - 600 - 600 - 600 - 3,200 - 3,200 - 3,200 - 3,200 - 3,200 - 3,200 - 3,200 - 3,200 - 3,200 - 3,200 - 3,200 - 3,200 - 3,200 - 3,200 - 3,200 - 3,200 - 3,200	Dept 484-TRUNKLINE SUPERVISOR				
TOTAL 4,371 5,900 383 4,500 Dept 485-LOCAL STREET TRANSFER TRANSFER TO LOCAL STREET 198,514 65,800 34,699 252,650 TOTAL 198,514 65,800 34,699 252,650 TOTAL 198,514 65,800 34,699 252,650 Dept 486-TRUNKLINE SURFACE MAINTENANCE WAGES 719 900 - 900 FRINGES 589 900 - 900 900 000 000 OPERATING SUPPLIES 5 1,500 - 800 8	•	4,371	5,900	383	4,500
TRANSFER TO LOCAL STREET 198,514 65,800 34,699 252,650 TOTAL 198,514 65,800 34,699 252,650 Dept 486-TRUNKLINE SURFACE MAINTENANCE 900 - 900 WAGES 719 900 - 900 900 - 900 FRINGES 589 900 - 900 - 900 - 900 OPERATING SUPPLIES 5 1,500 - 800 - 600 - 600 - 600 - 3,200 - 3,200 - 3,200 - 3,200 - 3,200 - 3,200 - 3,200 - 3,200 - 3,200 - 3,200 - 3,200 - 3,200 - 3,200 - 3,200 - 3,200 - 3,200 - 3,200 - 3,200 - 3,200 - - 700 - 1,600 - 700 </td <td>TOTAL –</td> <td></td> <td>5,900</td> <td>383</td> <td>4,500</td>	TOTAL –		5,900	383	4,500
TRANSFER TO LOCAL STREET 198,514 65,800 34,699 252,650 TOTAL 198,514 65,800 34,699 252,650 Dept 486-TRUNKLINE SURFACE MAINTENANCE 900 - 900 WAGES 719 900 - 900 900 - 900 FRINGES 589 900 - 900 - 900 - 900 OPERATING SUPPLIES 5 1,500 - 800 - 600 - 600 - 600 - 3,200 - 3,200 - 3,200 - 3,200 - 3,200 - 3,200 - 3,200 - 3,200 - 3,200 - 3,200 - 3,200 - 3,200 - 3,200 - 3,200 - 3,200 - 3,200 - 3,200 - 3,200 - 3,200 - - 700 - 1,600 - 700 </td <td>Dept 485-LOCAL STREET TRANSFER</td> <td></td> <td></td> <td></td> <td></td>	Dept 485-LOCAL STREET TRANSFER				
Dept 486-TRUNKLINE SURFACE MAINTENANCE WAGES 719 900 - 900 FRINGES 589 900 - 900 OPERATING SUPPLIES 5 1,500 - 800 EQUIPMENT RENTAL 629 600 - 600 TOTAL 1,942 3,900 - 3,200 Dept 488-TRUNKLINE SWEEPING & FLUSHING VAGES 756 400 - 700 FRINGES 619 400 - 700 2	•		65,800	34,699	252,650
WAGES 719 900 - 900 FRINGES 589 900 - 900 OPERATING SUPPLIES 5 1,500 - 800 EQUIPMENT RENTAL 629 600 - 600 TOTAL 1,942 3,900 - 3,200 Dept 488-TRUNKLINE SWEEPING & FLUSHING - - 700 FRINGES 619 400 - 700 FRINGES 619 400 - 1,600	TOTAL		65,800	34,699	252,650
WAGES 719 900 - 900 FRINGES 589 900 - 900 OPERATING SUPPLIES 5 1,500 - 800 EQUIPMENT RENTAL 629 600 - 600 TOTAL 1,942 3,900 - 3,200 Dept 488-TRUNKLINE SWEEPING & FLUSHING - - 700 FRINGES 619 400 - 700 FRINGES 619 400 - 1,600	Dept 486-TRUNKLINE SURFACE MA	INTENANCE			
FRINGES 589 900 - 900 OPERATING SUPPLIES 5 1,500 - 800 EQUIPMENT RENTAL 629 600 - 600 TOTAL 1,942 3,900 - 3,200 Dept 488-TRUNKLINE SWEEPING & FLUSHING - - 700 FRINGES 619 400 - 700 FRINGES 619 400 - 1,600	•		900	-	900
OPERATING SUPPLIES 5 1,500 - 800 EQUIPMENT RENTAL 629 600 - 600 TOTAL 1,942 3,900 - 3,200 Dept 488-TRUNKLINE SWEEPING & FLUSHING - - 700 KAGES 756 400 - 700 FRINGES 619 400 - 700 EQUIPMENT RENTAL 1,398 1,600 - 1,600				-	900
EQUIPMENT RENTAL 629 600 - 600 TOTAL 1,942 3,900 - 3,200 Dept 488-TRUNKLINE SWEEPING & FLUSHING - - 700 WAGES 756 400 - 700 FRINGES 619 400 - 700 EQUIPMENT RENTAL 1,398 1,600 - 1,600				-	800
TOTAL 1,942 3,900 - 3,200 Dept 488-TRUNKLINE SWEEPING & FLUSHING 3,200 3,200 3,200 3,200 3,200 3,200 3,200 3,200 3,200 3,200 3,200 3,200 3,200 3,200 3,200 3,200			-	-	600
WAGES 756 400 - 700 FRINGES 619 400 - 700 EQUIPMENT RENTAL 1,398 1,600 - 1,600	• –		· · · · · · · · · · · · · · · · · · ·		3,200
WAGES 756 400 - 700 FRINGES 619 400 - 700 EQUIPMENT RENTAL 1,398 1,600 - 1,600	Dept 488-TRUNKLINE SWEEPING &	FLUSHING			
FRINGES 619 400 - 700 EQUIPMENT RENTAL 1,398 1,600 - 1,600	•		400	-	700
EQUIPMENT RENTAL 1,398 1,600 - 1,600				-	
				-	1,600
				-	

	2015-16	2016-17	2016-17	2017-18
DESCRIPTION	ACTIVITY	ORIGINAL BUDGET	ACTIVITY THRU 01/31/17	REQUESTED BUDGET
Dept 490-TRUNKLINE TREE TRIIM	& RFMOVAI	BODOLI	1111001/31/17	DODGLI
WAGES	55	100	-	150
FRINGES	45	100	-	150
EQUIPMENT RENTAL	200	100	-	200
TOTAL	300	300	_	500
Dept 491-TRUNKLINE STORM DRA	IN, CURBS			
WAGES	72	500	-	500
FRINGES	59	500	-	500
CONTRACTUAL SERVICES	3,300	-	-	3,000
EQUIPMENT RENTAL	-	500	-	500
TOTAL	3,431	1,500		4,500
Dept 492-TRUNKLINE ROADSIDE C	LEANUP			
WAGES	-	75	-	50
FRINGES	-	75	-	50
EQUIPMENT RENTAL	-	75	-	100
TOTAL	-	225	-	200
Dept 494-TRUNKLINE TRAFFIC SIG	NS			
WAGES	161	100	-	200
FRINGES	132	100	-	200
OPERATING SUPPLIES	-	-	102	400
EQUIPMENT RENTAL	191	100		200
TOTAL	484	300	102	1,000
Dept 496-TRUNKLINE TRAFFIC SIG				50
WAGES	111	50	-	50
FRINGES	91	50	-	50
ELECTRICITY	1,266	1,300	634	1,300
EQUIPMENT RENTAL	124	100	-	100
TOTAL	1,592	1,500	634	1,500
Dept 497-TRUNKLINE SNOW & ICE		2 000		2 065
WAGES	3,750	3,000	-	2,065
FRINGES	3,070	3,000	-	1,652
OPERATING SUPPLIES	15,178	8,000	-	10,000 3,600
EQUIPMENT RENTAL	8,528	8,500		17,317
TOTAL	30,526	22,500	-	11,511
Dept 502-TRUNKLINE LEAVE & INS	BENEFITS			
WAGES	6,454	9,000	490	6,423
TOTAL	6,454	9,000	490	6,423
TOTAL MAJOR ROADS	885,313	1,495,825	780,320	1,241,465
		_,,		

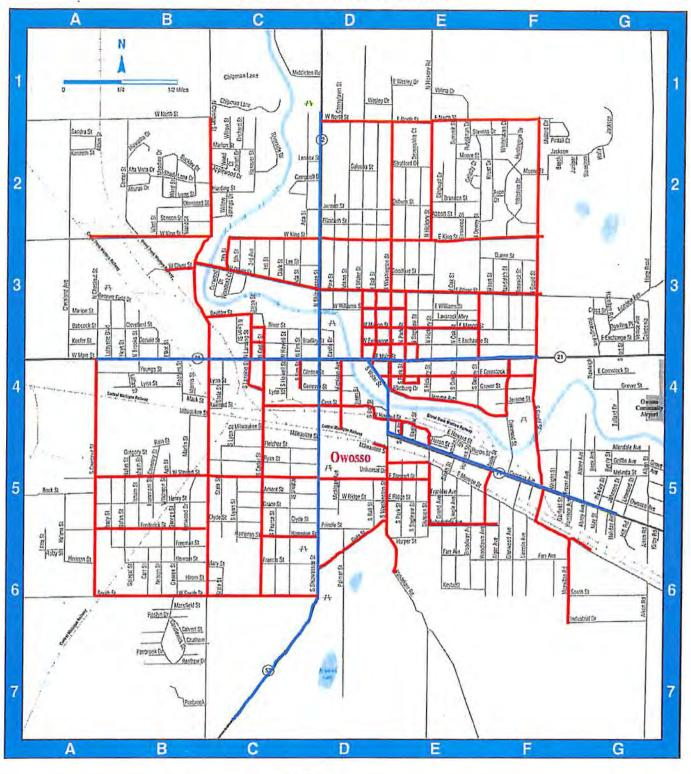
	SERVI	CE DESCRIP	TION	
	* Storm	sewer & catch	basin	
		intenance - 47		
	*	Traffic control		
	* Sne	ow and ice cont	rol	
		* Trees		
	* Sidewalk ma	aintenance on c	ity property	
	STREET IN	IPROVEMEN	T PLAN	
		2017-18	2018-19	2019-20
			-	-
et Improvements now ac	counted for			
Streets Capital Improve	ment Fund 411			
	Total	10+3	+	-
	STAF	FING SUMMA	ARY	
	CURRENT		PROPOSED	
	2016-17		2017-18	
Contract of the				
ENGINEER, SU	PERVISOR, CA	AD OPERATOR	R, SUPPORT	AS ASSIGNE
	ODVO A DUDI	IC UTILITIES (CREWS AS A	SSIGNED
PUBLIC W	ORKS & PUBL	i o o manina o		
PUBLIC W	29992-10-1979		DV	
PUBLIC W	BUD	GET SUMMA	and in case of the local division of the loc	DDODOCE
PUBLIC W	BUD	GET SUMMA ADOPTED	AMENDED	PROPOSED
	BUD ACTUAL 2015-16	GET SUMMA	and in case of the local division of the loc	<u>2017-18</u>
Construction	BUD ACTUAL <u>2015-16</u> 18,913	GET SUMMA ADOPTED <u>2016-17</u>	AMENDED	<u>2017-18</u> 100,000
Construction Maintenance	BUD ACTUAL <u>2015-16</u> 18,913 481,277	GET SUMMA ADOPTED <u>2016-17</u> - 348,700	AMENDED	<u>2017-18</u> 100,000 397,800
Construction Maintenance Engineering	BUD ACTUAL 2015-16 18,913 481,277 91,551	GET SUMMA ADOPTED <u>2016-17</u> - 348,700 90,800	AMENDED	2017-18 100,000 397,800 102,150
Construction Maintenance	BUD ACTUAL <u>2015-16</u> 18,913 481,277	GET SUMMA ADOPTED <u>2016-17</u> - 348,700	AMENDED	<u>2017-18</u> 100,000 397,800
Construction Maintenance Engineering	BUD ACTUAL 2015-16 18,913 481,277 91,551	GET SUMMA ADOPTED <u>2016-17</u> - 348,700 90,800	AMENDED	2017-18 100,000 397,800 102,150

	2015-16	2016-17	2016-17	2017-18
	ACTIVITY	ORIGINAL	ACTIVITY	REQUESTED
DESCRIPTION		BUDGET	THRU 01/31/17	BUDGET
Fund 203 - LOCAL STREET FUND				
FEDERAL GRANTS	-	-	-	-
STATE SOURCES	14,046	10,400	-	10,400
GAS & WEIGHT TAX	289,636	351,400	120,711	299,000
MISCELLANEOUS	42,244	-	37,616	42,000
MAJOR STREET TRANSFER	198,514	65,800	50,842	252,650
SPECIAL ASSESSMENT	80,414	46,050	-	46,050
APPROPRIATION OF FUND BALANCE	-	850	-	
-				
ESTIMATED REVENUES	624,854	474,500	209,169	650,100

•

	2015-16	2016-17	2016-17	2017-18
	ACTIVITY	ORIGINAL	ACTIVITY	REQUESTED
DESCRIPTION		BUDGET	THRU 01/31/17	BUDGET
Fund 203 - LOCAL STREET FUND		,, 202 , 202 , 20		
CONTRACTUAL SERVICES	18,913	-	100,389	100,000
TOTAL	18,913		100,389	100,000
Dept 463-STREET MAINTENANCE				
WAGES	43,971	34,000	22 622	20.000
FRINGES	35,111	34,000	23,633	38,000
OPERATING SUPPLIES	27,306	20,000	-	38,000
CONTRACTUAL SERVICES	150,700	93,000	11,294	20,000
EQUIPMENT RENTAL	79,770	48,000	79,927	100,000
TOTAL	336,858	229,000	<u> </u>	73,500 269,500
				,
Dept 474-TRAFFIC SERVICES-MAINT				
	3,360	1,500	193	1,000
FRINGES	2,747	1,500	-	1,000
OPERATING SUPPLIES	6,186	900	-	1,000
EQUIPMENT RENTAL	1,159	800	179	800
TOTAL	13,452	4,700	372	3,800
Dept 478-SNOW & ICE CONTROL				
WAGES	11,134	7,500	-	7,500
FRINGES	9,113	7,500	-	7,500
OPERATING SUPPLIES	20,209	25,000	-	23,500
EQUIPMENT RENTAL	25,071	22,000	-	22,000
TOTAL	65,527	62,000	-	60,500
Dept 480-TREE TRIMMING				
WAGES	17,578	20,000	9,607	20,000
FRINGES	14,388	20,000	-	20,000
OPERATING SUPPLIES	100	2,000	2,933	4,000
EQUIPMENT RENTAL	33,374	11,000	18,413	20,000
TOTAL	65,440	53,000	30,953	64,000
Dept 482-ADMINISTRATION & ENGIN				
SALARIES	64,260	65 100	20.000	
SOCIAL SECURITY (FICA)	4,916	65,100 5 100	39,968	72,800
HEALTH INSURANCE	4,910 8,349	5,100	3,052	5,700
DENTAL INSURANCE	6,54 <i>5</i> 421	11,200	2,105	9,000
OPTICAL INSURANCE	421 52	900	237	900
LIFE INSURANCE	204	75	29	100
DISABILITY INSURANCE	397	200	110	250
RETIREMENT	12,500	425	256	500
WORKERS' COMPENSATION	352	6,900	8,060	12,000
PROFESSIONAL SERVICES: ADMINIST	100	700	195	700
CONTRIBUTION-GF ADMIN	27,300	200	-	200
TOTAL	118,851	35,000 125,800	<u>20,415</u> 74,427	29,900 132,050
TOTAL LOCAL ROADS	640.000			
	619,041	474,500	365,074	629,850

MAJOR & LOCAL STREETS



State Trunklines

Major Streets

Local Streets

	BG FUNL			
SERVICE DESCRIPTION	OP	ERATIONAL	PLAN 2017-18	
Use CDBG and UDAG economic development loan funds in accordance with HUD grant agreements for business district improvements and retail expansion Use CDBG housing loan revenues to enhance housing rehabilitation programs	C	loan guidelines ity Council revi bllowing morato		for
		CAPITAL		
		2017-18	2018-19	2019-20
		-	-	-
	Total	÷	-	-
STA	FFING SUMMAR			
CURRENT <u>2016-17</u>		ADOPTED 2017-18		
Suppor	rt from General Fu	nd Staff		
BU	DGET SUMMAR			
ACTUAL	ADOPTED	AMENDED	PROPOSED	
<u>2015-16</u>	<u>2016-17</u>	2016-17	2017-18	
Other 950	21,000		1,000	
Loans -	-	-		
COL	-			
Transfers 37,400			1,000	
Total 38,350) 21,000		1,000	

	2015-16	2016-17	2016-17	2017-18
	ACTIVITY	ORIGINAL	ACTIVITY	REQUESTED
DESCRIPTION		BUDGET	THRU 01/31/17	BUDGET
Fund 273 - CDBG REVOLVING LOAN FU	ND			
INTEREST INCOME	50	-	15	
LOAN REPAYMENTS	4,910	4,700	12,501	4,700
OTHER FINANCING SOURCES	-	-	-	
APPROPRIATION OF FUND BALANCE	-	16,300	-	
ESTIMATED REVENUES	4,960	21,000	12,516	4,700

•

	2015-16	2016-17	2016-17	2017-18 REQUESTED
	ACTIVITY	ORIGINAL	ACTIVITY	-
DESCRIPTION		BUDGET	THRU 01/31/17	BUDGET
Fund 273 - CDBG REVOLVING LOAN FUND				
Dept 200-GEN SERVICES				
PROFESSIONAL SERVICES: ADMINISTRATIVE	*	-	-	-
PROFESSIONAL SERVICES: AUDIT COSTS	950	1,000	-	1,000
REHABILITATION	-	20,000		
TOTAL	950	21,000	-	1,000
Dept 966-TRANSFERS OUT				
TRANSFER TO FACADE PROGRAM	3,500	-	-	-
TRANSFER TO HOUSING/RDEVLPMT	33,900	-	-	
TOTAL	37,400	-	-	-
TOTAL CDBG	38,350	21,000		1,000

SERVICE DESCRIPTION	0	PERATIONAL	PLAN 2017-18	
Use MEDC grant funds and owner escrow contributions in accordance with grant agreements for façade renovations within the business district	Pro	Review potential f Apply for MEDC Bid construction bvide oversight for plete all reports re	grant funding on work out or façade project	
		CAPITAL	OUTLAY	
		2017-18	2018-19	2019-20
	VARIOUS	1,040,000		
	Total	1,040,000	÷	-
STA	FFING SUMMA			
CURRENT <u>2016-17</u>		ADOPTED <u>2017-18</u>		
Suppo	rt from General F	und Staff		
	DGET SUMMA	and the second se		
ACTUAL	ADOPTED	AMENDED	PROPOSED	
<u>2015-16</u>	2016-17	2016-17	2017-18	
Other -				
Loans -			1,040,000	
	-	-	1,040,000	
COL - Transfers -			-	

	2015-16	201 6-17	2016-17	2017-18
	ACTIVITY	ORIGINAL	ACTIVITY	REQUESTED
DESCRIPTION		BUDGET	THRU 01/31/17	BUDGET
Fund 248 - DOWNTOWN FACADE PROG	iRAM	1		
GRANT-FEDERAL	-	-	-	520,000
DONATIONS-PRIVATE	-	-	-	520,000
TRANSFER FROM CDBG (ADVANCE)	3,500	-	-	-
APPROPRIATION OF FUND BALANCE	-	-	-	
_				
ESTIMATED REVENUES	3,500	-	-	1,040,000

.

í

	2015-16	2016-17	2016-17	2017-18
	ACTIVITY	ORIGINAL	ACTIVITY	REQUESTED
DESCRIPTION		BUDGET	THRU 01/31/17	BUDGET
Fund 248 - DOWNTOWN FACADE P	Rogram			
Dept 901-CAPITAL OUTLAY				
CAPITAL CONTRIBUTIONS-FACADE	-	-	_	1,040,000
TOTAL		-	-	1,040,000
TOTAL DOWNTOWN FAÇADE		-		1,040,000

		IOUSING	ERATIONAL P	AN 2017-18	
SERVICE DESCRIP	HON	UPI	ERATIONAL P	LAN 2017-10	
*Actively pursue grant funding for housing redevelopment *Coordinate housing programs to assist low-to-moderate income households *Assist homeowners at risk of foreclosure		*Coordir institu *Coordinat	nate housing pro tions, nonprofits	on housing progr ogram with financ , and businesse of affordable hou wn Owosso	cial s
Assist nomeowners at lisk of h	oreclosure	CAPITAL OUTLAY			
*Coordinate state and federal housing programs		Rental rehab Single family	<u>2017-18</u>	<u>2018-19</u>	<u>2019-20</u>
		- Total		•	
	STA	AFFING SUMMA	RY		
	CURRENT		ADOPTED		
	2016-17		<u>2017-18</u>		
Housing Specialist	-		-		
Total			-		
	BI	JDGET SUMMAR	RY		
	ACTUAL 2015-16	ADOPTED <u>2016-17</u>	AMENDED 2016-17	PROPOSED 2017-18	
Personnel	41,654	-	42	-	
Operating	6,518	283,200	54,133	283,200	
COL		÷	-	-	
	48,172	283,200	54,175	283,200	

	2015-16 ACTIVITY	2016-17 ORIGINAL	2016-17 ACTIVITY	2017-18 REQUESTED				
DESCRIPTION		BUDGET	THRU 01/31/17	BUDGET				
Fund 275 - HOUSING & REDEVELOPMENT								
GRANT-MSHDA:RR	5,000	240,000	79,165	240,000				
CHARGE FOR SERVICES RENDERED	9,432	-	-					
CHARGES FOR ADMIN SERVICES	-	43,200	-	43,200				
TRANSFER FROM CDBG (ADVANCE)	33,900	-	-					
ESTIMATED REVENUES	48,332	283,200	79,165	283,200				

	2015-16	2016-17	2016-17	2017-18
	ACTIVITY	ORIGINAL	ACTIVITY	REQUESTED
DESCRIPTION		BUDGET	THRU 01/31/17	BUDGET
Fund 275 - HOUSING & REDEVELOPMENT				
Dept 690-GENERAL SERVICES				
SALARIES	32,258	-	-	
SOCIAL SECURITY (FICA)	2,469	-	-	
HEALTH INSURANCE	5,893	-	-	
DENTAL INSURANCE	261	-	-	
OPTICAL INSURANCE	30	-	-	
LIFE INSURANCE	263	-	-	
DISABILITY INSURANCE	347	-	-	
UNEMPLOYMENT INSURANCE	21	-	-	
DEFINED CONTRIBUTION	(19)	-	-	
WORKERS' COMPENSATION	60	-	42	
OPERATING SUPPLIES	71	-	-	
PROFESSIONAL SERVICES: ADMINISTRATIVE	-	43,200	-	43,200
HOUSING REHABILITATION	6,518	-	48,792	
RENTAL REHABILITATION	-	240,000	5,341	240,000
TOTAL HOUSING	48,331	283,200	54,175	283,200

RVICE DESCR	RIPTION	OPE	RATIONAL PL	AN 2017-18
er board that ove	rsees the			
n and maintenan	ce of			
d Castle, Gould H	louse,			
ck Cabin and Pay	/master	N	IAJOR MAINT	
			2017-18	<u>2018-19</u>
stewardship of an	lifacte		-	
nt to preserving t				
and history of O				
		otal		
	_a		18.4	MUNE M
			the the	a halford of
Sterry L				
WEL T		A Start Barrier	CONTRACT A	
	····		1	
	1	A A III	8/2/201	
				and the second se
منتقد <u>الملا</u> ر م		III II	具 吗 一 人名	ALTER AND
	S		ARY ARY	
	CURRENT	D Joint Contraction	PROPOSED	
	and the second se	D Joint Contraction		
	CURRENT 2016-17	D Joint Contraction	PROPOSED 2017-18	
Part time	CURRENT	D Joint Contraction	PROPOSED	
	CURRENT <u>2016-17</u> 2	D Januar L and	PROPOSED <u>2017-18</u> 2	
Part time Commission	CURRENT 2016-17	D Januar L and	PROPOSED 2017-18	
	CURRENT <u>2016-17</u> 2	D Januar L and	PROPOSED <u>2017-18</u> 2	
	CURRENT <u>2016-17</u> 2	D Januar L and	PROPOSED <u>2017-18</u> 2	
	CURRENT <u>2016-17</u> 2 11	D Januar L and	PROPOSED <u>2017-18</u> 2 11	
	CURRENT <u>2016-17</u> 2	D Januar L and	PROPOSED <u>2017-18</u> 2	
Commission	CURRENT 2016-17 2 11 11	D Januar L and	PROPOSED 2017-18 2 11 13	
Commission	CURRENT 2016-17 2 11 11	TAFFING SUMMA	PROPOSED 2017-18 2 11 13	PROPOSED
Commission	CURRENT 2016-17 2 11 13	TAFFING SUMMA	PROPOSED <u>2017-18</u> 2 11 13 RY	PROPOSED 2017-18
Commission	CURRENT <u>2016-17</u> 2 11 13 ACTUAL	TAFFING SUMMA TAFFING SUMMA ADOPTED	PROPOSED <u>2017-18</u> 2 11 13 RY AMENDED	
Commission Total	CURRENT <u>2016-17</u> 2 11 13 ACTUAL <u>2015-16</u>	TAFFING SUMMA TAFFING SUMMA ADOPTED 2016-17	PROPOSED <u>2017-18</u> 2 11 13 RY AMENDED	2017-18
Commission Total	CURRENT <u>2016-17</u> 2 11 13 13 ACTUAL <u>2015-16</u> 38,251	TAFFING SUMMA TAFFING SUMMA SUDGET SUMMA ADOPTED 2016-17 38,700	PROPOSED <u>2017-18</u> 2 11 13 RY AMENDED	<u>2017-18</u> 56,100

	2015-16	2016-17	2016-17	2017-18
	ACTIVITY	ORIGINAL	ACTIVITY	REQUESTED
DESCRIPTION		BUDGET	THRU 01/31/17	BUDGET
HISTORICAL FUND				
				•.
SALES	3,187	5,000	1,339	5,000
INTEREST INCOME	110	50	41	50
RENTS & DEPOSITS	1,684	2,000	-	2,000
RENTAL INCOME	12,100	13,200	7,150	13,200
DONATIONS-PRIVATE	13,943	-	13,628	20,000
FUNDRAISER/MEMBERSHIPS	4,167	1,000	-	10,000
DONATIONS:HOME TOUR	7,636	5,000	-	5,000
GENERAL FUND TRANSFER	44,070	43,850	25,580	33,000
APPROPRIATION OF FUND BALANCE	-	11,550	-	10,000
ESTIMATED REVENUES	86,897	81,650	47,738	98,250

,

.

	2015-16 ACTIVITY	2016-17 ORIGINAL BUDGET	2016-17 ACTIVITY THRU 01/31/17	2017-18 REQUESTED BUDGET
DESCRIPTION				
Fund 297 - HISTORICAL FUND				
SUPPLIES-HISTORIC COLLECTION	38	5,000	-	1,000
INSURANCE & BONDS	1,179	1,700	-	1,250
BUILDING MAINTENANCE	2,781	-	84	2,000
MISCELLANEOUS	1,509	-	470	6,000
PROMOTION	1,944		1,512	5,000
TOTAL	15,797	14,300	3,206	15,250
Dept 798-CASTLE				
WAGES	26,593	29,000	19,533	40,000
WAGES - SEASONAL-DOCENTS	8,858	6,500	5,910	12,000
SOCIAL SECURITY (FICA)	2,712	2,750	1,946	3,978
UNEMPLOYMENT INSURANCE	36	300	12	42
WORKERS' COMPENSATION	52	150	141	80
OPERATING SUPPLIES	924	1,500	20	1,500
INSURANCE & BONDS	530	1,200	-	700
UTILITIES	4,346	7,000	2,410	4,000
BUILDING MAINTENANCE	4,757	4,000	2,036	7,000
MISCELLANEOUS	112	1,000	780	1,000
PROMOTION	530		250	
TOTAL	49,450	53,400	33,038	70,300
Dept 799-GOULD HOUSE				
OPERATING SUPPLIES	-	-	-	
INSURANCE & BONDS	622	700	-	700
UTILITIES	3,724	6,500	2,006	4,000
BUILDING MAINTENANCE	2,596	4,750	1,645	5,000
BLDG MAINTENANCE-RENTAL	-	-	520	1,000
MISCELLANEOUS	622	2,000	984	2,000
TOTAL	7,564	13,950	5,155	12,700
	72,811	81,650	41,399	98,250
TOTAL HISTORICAL COMMISSION	/2,011			

DESCRIPTION	2015-16 ACTIVITY	2016-17 ORIGINAL BUDGET	2016-17 ACTIVITY THRU 01/31/17	2017-18 REQUESTED BUDGET
REVENUE				***
2009 LTGO DEBT				
DDA CONTRIBUTION	79,188	76,825	18,034	80,118
APPROPRIATION OF FUND BALANCE	-	-	-	-
ESTIMATED REVENUES	79,188	76,825	18,034	80,118
2010 GO BONDS				
GENERAL PROPERTY TAX	56,353	65,211	-	74,134
INDUSTRIAL/COMMERCIAL FACILITIES TAX	257	535	-	535
OBSOLETE PROPERTY REHAB TAXES(OPRA)	32	204	-	204
ESTIMATED REVENUES	56,642	65,950	-	74,873
2013 UTGO				
GENERAL PROPERTY TAX	62,013	66,273	-	65,815
INDUSTRIAL/COMMERCIAL FACILITIES TAX	283	544	-	545
OBSOLETE PROPERTY REHAB TAXES(OPRA)	35	208	-	208
ESTIMATED REVENUES	62,331	67,025	-	66,568
2017 UTGO				
GENERAL PROPERTY TAX	-	-	-	421,548
INDUSTRIAL/COMMERCIAL FACILITIES TAX	-	-	-	3,042
OBSOLETE PROPERTY REHAB TAXES(OPRA)	-	-	-	1,160
ESTIMATED REVENUES				425,750
	198,161	209,800	18,034	647,309
TOTAL DEBT SERVICE REVENUE	190,101	203,300	10,004	

	2015-16	2016-17	2016-17	2017-18
DECONDITION	ACTIVITY	ORIGINAL	ACTIVITY	REQUESTED
DESCRIPTION		BUDGET	THRU 01/31/17	BUDGET
APPROPRIATIONS				
2009 LTGO DEBT				
PRINCIPAL	40,000	40,000	-	45,000
INTEREST	37,688	36,075	18,034	34,368
DEBT SERVICE	1,500	750	-	750
TOTAL 2009 BONDS	79,188	76,825	18,034	80,118
2010 GO BONDS				
PRINCIPAL	20,000	30,000	30,000	40,000
INTEREST	36,643	35,950	18,191	34,873
DEBT SERVICE	50,045		10,171	54,075
TOTAL 2010 BONDS	56,643	65,950	48,191	74,873
TOTAL 2010 BOINDS		05,550	40,191	74,075
2013 UTGO BONDS				
PRINCIPAL	25,000	30,000	30,000	30,000
INTEREST	37,081	36,775	18,481	36,318
DEBT SERVICE	250	250	250	250
TOTAL 2013 BONDS	62,331	67,025	48,731	66,568
2017 UTGO BONDS				
PRINCIPAL	-	-	-	212,500
INTEREST	-	-	-	212,500
DEBT SERVICE	-	-	-	750
TOTAL 2017 BONDS		-	-	425,750
TOTAL DEBT SERVICE	198,162	209,800	114,956	647,309

SERVICE DESCRI	PTION			
Operates under a joint powe with other local u Provide public transpo citizens of Owoss subsidizing user fares property tax millage	nits tation to o by s with a e levy			
	STAF	FING LEVELS	5	
	CURRENT 2016-17		PROPOSED 2017-18	
	N	lot applicable		
	BUD		V	
	BUDU	GET SUMMAR	AMENDED	PROPOSED
	and the second se	ADOPTED		
	ACTUAL	ADOPTED 2016-17	2016-17	2017-18
Operating	and the second se	ADOPTED <u>2016-17</u> 72,225	2016-17	

	2015-16 ACTIVITY	2016-17 ORIGINAL	2016-17 ACTIVITY	2017-18 REQUESTED
DESCRIPTION		BUDGET	THRU 01/31/17	BUDGET
Fund 588 - TRANSPORTATION FUND				
GENERAL PROPERTY TAX	71,221	72,225	74,939	34,960
APPROPRIATION OF FUND BALANCE	-	-	-	10,158
ESTIMATED REVENUE	71,221	72,225	74,939	45,118

.

		2015-16	2016-17	2016-17	2017-18
		ACTIVITY	ORIGINAL	ACTIVITY	REQUESTED
GL NUMBER	DESCRIPTION		BUDGET	THRU 01/31/17	BUDGET

Fund 588 - TRANSP	ORTATION FUND				
Dept 200-GEN SER	/ICES				
588-200-818.000	CONTRACTUAL SERVICES	71,264	72,225	64,190	45,118
APPROPRIATIONS -	FUND 588	71,264	72,225	64,190	45,118

SEWER FUND

SERVICE DESCRIPTION

- * Maintain 75 miles of wastewater collector sewers including more than 1,000 manholes, over 5,500 sewer connections and three pumping stations
- * Collect user charges for City share of Mid-County Wastewater Treatment Plant



OPERATIONAL PLAN 2017-18

Completion of MDEQ SAW grant tasks to include: 1. Modeling of collection system

- Development of collection system GIS mapping and database
 Completion of collection system condition analysis
- 4. Commence development of repair & maintenance program Develop consent order corrective plan from SAW tasks Address capacity management with municipal customers Begin development of short & long-term CIP (6 yr & 20 yr)

CAPITAL OUTLAY						
	<u>2017-18</u>	<u>2018-19</u>	2019-20			
Sewer Upgrades	400,000	300,000	300,000			
Lift Station Upgrd	20,000	20,000	20,000			
Portable Generator	35,000					
SSO Monitoring	239,310	0	0			
– Total	694,310	320,000	320,000			

	STAFFING	SUMMARY	
C	URRENT	PROPOSED	
	2016-17	<u>2017-18</u>	
Director	0.30	0.30	
Supervisory	0.25	0.25	
Technical	0.40	0.40	
Clerical	0.40	0.40	
Part-time Clerical		-	
Skilled Operator	1.00	2.00	
Laborer	1.00		
Temporary		Sector and the sector of the s	
Total	3.35	3.35	

	BU	JDGET SUMMA	RY	
	ACTUAL	ADOPTED	AMENDED	PROPOSED
	2015-16	2016-17	2016-17	2017-18
Personnel	146,600	214,875	-	218,712
Operating	1,603,670	2,085,450	÷	1,426,350
COL	(4,250)	964,500		694,310
Debt	14,201	48,550	÷.	46,670
Total	1,760,221	3,313,375		2,386,042

DESCRIPTION	2015-16 ACTIVITY	2016-17 ORIGINAL BUDGET	2016-17 ACTIVITY THRU 01/31/17	2017-18 REQUESTED BUDGET
Fund 590 - SEWER FUND				
PENALTIES - LATE CHARGES	28,200	30,000	14,757	30,000
SWR:PERMITS/INSPECTION F	(420)	1,000	2,170	1,000
STATE SOURCES	437,363	-	-	239,310
METERED SALES	1,579,954	1,621,950	729,887	1,621,950
INTEREST INCOME	6,038	1,000	1,678	1,700
SALE OF FIXED ASSETS	(54,925)	-	-	-
MISCELLANEOUS	78	-	-	
ESTIMATED REVENUES	1,996,288	1,653,950	748,492	1,893,960

	2015-16	2016-17	2016-17	2017-18
	ACTIVITY	ORIGINAL	ACTIVITY	REQUESTED
DESCRIPTION		BUDGET	THRU 01/31/17	BUDGET
Fund 590 - SEWER FUND				
Dept 200-GEN SERVICES				
SALARIES	26,810	33,800	19,344	34,000
SOCIAL SECURITY (FICA)	1,969	2,600	1,487	2,601
HEALTH INSURANCE	2,215	3,700	572	2,200
DENTAL INSURANCE	98	375	52	100
OPTICAL INSURANCE	12	75	7	12
LIFE INSURANCE	145	225	128	249
DISABILITY INSURANCE	215	400	220	400
UNEMPLOYMENT INSURANCE	22	150	-	36
RETIREMENT	4,000	-	-	
DEFINED CONTRIBUTION	704	800	774	1,200
WORKERS' COMPENSATION	180	150	141	150
OPERATING SUPPLIES	842	1,500	192	1,500
PROFESSIONAL SERVICES: ADMINISTRATI	2,850	2, 9 00	-	2,900
INSURANCE & BONDS	7,981	10,000	-	10,000
CONTRACTUAL SERVICES	10,615	12,000	5,870	12,000
BAD DEBT EXPENSE	142	150	-	150
MISCELLANEOUS	170	1,100	-	1,000
OPERATION & MAINTENANCE	962,626	999,375	333,768	965,000
REPLACEMENT	140,122	144,625	35,503	145,000
GF CONTRIBUTION	40,000	100,800	58,800	100,800
DEPRECIATION EXPENSE	48,468	47,000	27,940	-
TOTAL	1,250,186	1,361,725	484,798	1,279,298
Dept 549-SEWER OPERATIONS				
WAGES	42,944	84,000	29,835	84,000
OVERTIME	5,731	4,000	4,298	5,800
WAGES - TEMPORARY	(156)		-,250	5,000
OTHER COMPENSATION	12,737	21,150	20,052	21,000
SOCIAL SECURITY (FICA)	6,754	6,400	4,130	8,476
HEALTH INSURANCE	24,893	25,500	5,181	25,500
DENTAL INSURANCE	979	1,100	366	1,100
OPTICAL INSURANCE	121	150	45	1,100
	158	200	73	200
	41	200	,5 1	41
RETIREMENT	15,000	200	15,783	30,000
DEFINED CONTRIBUTION	-	20,000	13,785	400
WORKERS' COMPENSATION	1,028	1,900	1,107	400 1,107
OPERATING SUPPLIES	4,523	5,000	1,338	5,000
GAS & OIL	4,627	6,000	2,715	6,000
CONTRACTUAL SERVICES	2,061	10,000	602	10,000
CONTRACTORE SERVICES	2,001	10,000	002	10,000

	2015-16	2016-17	2016-17	2017-18
	ACTIVITY	ORIGINAL	ACTIVITY	REQUESTED
DESCRIPTION		BUDGET	THRU 01/31/17	BUDGET
SAW GRANT- SEWER	327,130	680,000	150,236	-
CONTRACTUAL SERVICES-SSO	-	-	-	80,000
EQUIPMENT MAINTENANCE	1,723	1,000	122	1,000
SEWER REPAIR	-	10,000	4,125	10,000
EQUIPMENT MAINT-SANITARY SEWER O'	108	-	-	500
SERVICE LINE REPAIR SEPARATION-SSO	-	25,000	4,950	15,000
EQUIP MAINT. METER & SERV	-	-	-	1,000
LIFT STATION MAINTENANCE	3,528	5,000	2,774	15,000
LIFT STATION UTILITIES	2,306	3,000	1,201	3,000
EQUIPMENT RENTAL	43,848	20,000	26,313	40,000
EDUCATION & TRAINING	-	1,000	-	1,000
SAFETY TRAINING				500
TOTAL	500,084	938,600	275,388	365,764
Dept 901-CAPITAL OUTLAY				
CAPITAL OUTLAY - SEWERS	-	300,000	-	400,000
CAPITAL OUTLAY - SEWERS	-	-	-	239,310
COL - EQUIPMENT	(4,250)	664,500	686	55,000
COL - EQUIPMENT	-		9,901	-
TOTAL	(4,250)	964,500	10,587	694,310
			ł	
Dept 905-DEBT SERVICE				
PRINCIPAL	-	35,000	-	35,000
INTEREST	14,201	13,550	6,772	11,670
TOTAL	14,201	48,550	6,772	46,670
TOTAL APPROPRIATIONS	1,760,221	3,313,375	777,545	2,386,042

		WATER FUND			
SERVICE DESCRIP	TION	OPERA	TIONAL PL	AN 2017-18	
* Provide a reliable, high quality supply meeting all applicable		maximu	um efficiency		
Federal and State drinking wa				al replacement pla	
standards and requirements for		* Continue to implen			
residential, commercial, indus	trial			ng system & mete	rs
and fire protection uses				m geodatabase	
				agement Plan	
* Treat and distribute over		C	APITAL OU	and the second second	
1,600,000 gallons per day of v	the second states and	<u>2017-18</u>	<u>2018-19</u>	2019-20	
		Oth Water Main Repl	927,000	598,000	800,00
and the City of Corunna		Oliver St.WM Phase I&II	715,000		
		Oliver St.WM Repl Phase II		275,000	
		Booster Station Upgrade	20,000		340,94
		West Elevated Tank Rehab		275,700	
		VFD at WTP	16,000		
	N- A A	Hopkins Lake Well Field Stud	dy		20,00
		SCADA Monitoring Sys	235,000		
- MILLER THREE BELLET	*******	Hintz Well Replacement	125,000		
	1.0	Shiawassee Co. Landfill	30,000		
		Clean & Insp Clear Wells		8,000	
		Total STAFFING SUMMARY	2,068,000	1,156,700	1,160,94
	CURRENT		PROPOSED		
	2016-17		2017-18		
Director	0.20		0.15		
Supervisory	1.25		1.25		
	1.20				
GIS Coordinator					
GIS Coordinator			0.50		
Clerical	0.75				
Clerical Part-time Clerical	0.75		0.75		
Clerical Part-time Clerical Hourly	11.50		0.75 11.50		
Clerical Part-time Clerical			0.75		
Clerical Part-time Clerical Hourly	11.50	_	0.75 11.50		
Clerical Part-time Clerical Hourly Seasonal	11.50 2.00 15.70	BUDGET SUMMARY	0.75 11.50 2.00		
Clerical Part-time Clerical Hourly Seasonal	11.50 2.00 15.70 ACTUAL	BUDGET SUMMARY ADOPTED	0.75 11.50 2.00	PROPOSED	
Clerical Part-time Clerical Hourly Seasonal Total	11.50 2.00 15.70	ADOPTED <u>2016-17</u>	0.75 11.50 2.00 16.15	PROPOSED 2017-18	
Clerical Part-time Clerical Hourly Seasonal Total Personnel	11.50 2.00 15.70 ACTUAL <u>2016-17</u> 868,376	ADOPTED <u>2016-17</u> 1,043,375	0.75 11.50 2.00 16.15 AMENDED	<u>2017-18</u> 970,858	
Clerical Part-time Clerical Hourly Seasonal Total Personnel Operating	11.50 2.00 15.70 ACTUAL <u>2016-17</u> 868,376 1,363,420	ADOPTED <u>2016-17</u>	0.75 11.50 2.00 16.15 AMENDED	<u>2017-18</u>	
Clerical Part-time Clerical Hourly Seasonal Total Personnel	11.50 2.00 15.70 ACTUAL <u>2016-17</u> 868,376	ADOPTED <u>2016-17</u> 1,043,375	0.75 11.50 2.00 16.15 AMENDED	<u>2017-18</u> 970,858	
Clerical Part-time Clerical Hourly Seasonal Total Personnel Operating	11.50 2.00 15.70 ACTUAL <u>2016-17</u> 868,376 1,363,420	ADOPTED <u>2016-17</u> 1,043,375 1,415,700	0.75 11.50 2.00 16.15 AMENDED	<u>2017-18</u> 970,858 1,164,220	

	2015-16	2016-17	2016-17	2017-18
	ACTIVITY	ORIGINAL	ACTIVITY	REQUESTED
DESCRIPTION		BUDGET	THRU 01/31/17	BUDGET
Fund 591 - WATER FUND				
PENALTIES - LATE CHARGES	39,637	43,000	20,895	43,000
WTR:PERMITS/INSPECTION FEE	31,745	22,000	4,861	20,000
METERED SALES	2,082,171	2,204,200	1,023,464	2,180,000
METERED SALES-WHOLESALE-USAGE	261,526	230,050	126,625	220,000
WATER MAIN REPLACEMENT CHARGE	324,283	320,000	176,580	320,000
MATERIAL & SERVICE	13,502	10,000	15,3 16	10,000
CHARGE FOR SERVICES - SALES	1,759	1,000	74	-
INTEREST INCOME	11,054	6,000	5,015	6,000
MISCELLANEOUS	1,987	5,000	1,274	5,000
MISCELLANEOUS WATER CHARGES	15,435	12,000	6,029	10,000
ESTIMATED REVENUES	2,783,099	2,853,250	1,380,133	2,814,000

	2015-16 ACTIVITY	2016-17 ORIGINAL	2016-17 ACTIVITY	2017-18 REQUESTED
DESCRIPTION		BUDGET	THRU 01/31/17	BUDGET
Fund 591 - WATER FUND				
Dept 200-GEN SERVICES				
SALARIES	41,301	50,500	28,782	50,90
SOCIAL SECURITY (FICA)	3,166	3,900	2,210	3,97
HEALTH INSURANCE	5,595	6,000	1,030	8,60
DENTAL INSURANCE	176	525	93	29
OPTICAL INSURANCE	21	75	12	3
LIFE INSURANCE	216	350	185	27
DISABILITY INSURANCE	345	550	325	58
UNEMPLOYMENT INSURANCE	21	350	-	2
DEFINED CONTRIBUTION	1,066	1,200	1,151	2,20
WORKERS' COMPENSATION	240	225	378	13
OPERATING SUPPLIES	2,319	2,000	346	2,00
INSURANCE & BONDS	47,688	41,500	-	43,00
CONTRACTUAL SERVICES	15,087	21,000	9,258	21,00
LEASE	800	800	824	85
BAD DEBT EXPENSE	317	6,000	-	40
MISCELLANEOUS	5,476	500	-	50
GF CONTRIBUTION	200,000	234,100	136,560	234,10
DEPRECIATION EXPENSE	-	-	-	-
TOTAL	341,682	379,275	183,076	368,87
Dept 552-WATER UNDERGROUI	ND			
SALARIES	39,922	36,200	26,605	40,00
WAGES	121,065	227,800	80,189	227,00
OTHER COMPENSATION	36,092	54,675	22,792	55,00
SOCIAL SECURITY (FICA)	19,448	20,400	10,780	24,63
HEALTH INSURANCE	66,856	76,100	13,332	26,66
DENTAL INSURANCE	3,346	4,100	1,468	2,93
OPTICAL INSURANCE	456	600	204	50
LIFE INSURANCE	680	700	361	75
DISABILITY INSURANCE	1,375	1,800	745	1,80
UNEMPLOYMENT INSURANCE	104	175	30	10
RETIREMENT	37,000	47,000	20,001	47,00
DEFINED CONTRIBUTION	4,687	5,300	3,079	6,00
WORKERS' COMPENSATION	5,376	8,100	4,370	5,00
OPERATING SUPPLIES	4,012	5,000	4,802	7,00
GAS & OIL	11,609	17,000	7,411	17,00
CONTRACTUAL SERVICES	13,476	20,000	5,204	17,00
ELECTRICITY	2,398	3,600	1,282	3,60
GAS	3,098	4,400	1,056	4,40

	2015-16	2016-17	2016-17	2017-18
	ACTIVITY	ORIGINAL	ACTIVITY	REQUESTED
DESCRIPTION		BUDGET	THRU 01/31/17	BUDGET
TELEPHONE	1,595	2,500	1,001	2,500
EQUIPMENT MAINTENANCE	1,440	3,000	2,076	4,000
EQUIPMENT MAINT-HYDRAN1	149,692	175,000	140,142	195,000
EQUIP MAINT. METER & SERV	146,449	190,000	39,161	170,000
EQUIPMENT RENTAL	2,636	2,200	374	2,200
EDUCATION & TRAINING	2,743	2,500	569	4,000
DEPRECIATION EXPENSE	121,017	120,000	70,000	-
TOTAL	796,572	1,028,150	457,034	864,083
Dept 553-WATER FILTRATION				
SALARIES	65,654	67,000	39,143	72,000
WAGES	228,031	235,400	135,065	240,000
OVERTIME	20,464	32,000	20,520	23,000
WAGES - TEMPORARY	11,481	6,000	1,152	10,000
ACCRUED SICK LEAVE	1,380	1,600	1,258	1,400
SOCIAL SECURITY (FICA)	25,114	26,900	15,293	26,500
HEALTH INSURANCE	59,658	62,000	13,595	58,000
DENTAL INSURANCE	3,120	3,400	1,750	3,000
OPTICAL INSURANCE	358	500	222	400
LIFE INSURANCE	978	1,100	575	1,000
UNEMPLOYMENT INSURANCE	235	150	2	150
RETIREMENT	37,000	31,500	17,775	15,000
DEFINED CONTRIBUTION	9,041	10,400	5,734	11,000
WORKERS' COMPENSATION	3,408	11,600	4,351	5,000
OPERATING SUPPLIES	5,028	3,500	2,674	3,600
LAB SUPPLIES	15,747	13,000	11,145	16,500
CHEMICALS	129,877	137,000	71,876	135,000
GAS & OIL	988	1,250	813	1,500
CONTRACTUAL SERVICES	28,410	20,000	70,854	28,800
CONTRACTUAL SERVICES	-	-	-	20,000
ELECTRICITY	126,586	139,000	60,643	139,000
GAS	4,156	5,150	1,989	5,150
TELEPHONE	2,714	4,000	1,843	4,120
REFUSE	363	500	760	1,000
BUILDING MAINTENANCE	5,277	6,100	3,067	8,100
EQUIPMENT MAINTENANCE	-		25,000	35,000
EQUIPMENT MAINT-WELLS			34,400	34,400
MAINTENANCE	109,715	-	59	
EDUCATION & TRAINING	1,349	3,000	950	3,500
DEPRECIATION EXPENSE	154,989	155,000	89,841	
TOTAL	1,093,542	1,051,650	612,696	902,120
			·	-

	2015-16	2016-17	2016-17	2017-18
	ACTIVITY	ORIGINAL	ACTIVITY	REQUESTED
DESCRIPTION		BUDGET	THRU 01/31/17	BUDGET
Dept 901-CAPITAL OUTLAY				
MAINS & HYDRANTS	116	997,250	47,241	2,068,000
MAINS & HYDRANTS	-	-	5,501	
MAINS & HYDRANTS	-	-	6,404	
MAINS & HYDRANTS	-	-	5,501	
COL-SERVICE LINES	34	-	-	
COL - EQUIPMENT	-	365,500	32,134	
COL-EQUIPMENT	-	905,100	686	
TOTAL	150	2,267,850	91,966	2,068,000
Dept 905-DEBT SERVICE				
PRINCIPAL	-	330,000	330,000	355,000
INTEREST	87,928	79,950	42,431	80,000
DEBT SERVICE	-	-	-	
TOTAL	87,928	409,950	372,431	435,000
_				
APPROPRIATIONS WATER	2,319,874	5,136,875	1,717,203	4,638,078

WASTEWATER FUND

OPERATIONAL PLAN 2017-18

Completion of SAW grant asset management Implement MDEQ required asset management program Begin development of short & long-term CIP (6 yr & 20 yr) Identify and begin implementation of treatment optimization Complete renovation of primary clarifiers



	CAPITAL OUT	LAY		SERVICE DESCRIPTION		
	2017-18	2018-19	<u>2019-20</u>			
Primary Clarifier Rhb-Cont	410,000			Operate an	d maintain an advanced	
Other Pump & Motor Repl	20,000	20,000	20,000	Wastewater Treatment Plant		
Electrical Instrumentation	20,000	20,000	20,000	treating ov	er 4 million gallons per	
nfluent Sampler	5,500			average day	y of wastewater from the	
Replace 1996 Van	20,000			Mid-C	ounty service area	
O'Head Door Repl	6,500					
Sludge Thickener Rehab	125,000					
SCADA Monitoring	235,000					
Main Building Rehab	50,000					
Roughing Tower Pump	20,000	20,000	20,000			
Lawn Tractor	20,000					
Air Compressor Rplcmnt	20,000	20,000				
Centrifuge Rotating Eleme	20,000					
Total	972,000	80,000	60,000			
		and the second second	SUMMARY			
		CURRENT		PROPOSED		
		2016-17		<u>2017-18</u>		
	Director	0.30		0.30		
	Supervisory	1.00		1.00		
	Technical					
	Hourly	7.50		7.50		
	Temporary	1.30		1.25		
	Seasonal	1.00		1.00	÷	
	Total	10.80	SUMMARY	10.75		
					PROPOSED	
		ACTUAL	ADOPTED	AMENDED	2017-18	
		2016-17	2016-17	2016-17	653,956	
	Personnel	641,535	704,900		981,480	
	Operating	946,255	1,147,150		972,000	
	COL	96,655	1,470,000		372,000	
	Debt			1 miles		

DESCRIPTION	2015-16 ACTIVITY	2016-17 ORIGINAL BUDGET	2016-17 ACTIVITY THRU 01/31/17	2017-18 REQUESTED BUDGET
Fund 599 - WASTEWATER FUND				
STATE SOURCES	-	-	-	58,000
OP & MAINT CHRG - OWOSSO	962,376	999,375	415,616	989,700
OP & MAINT CHRG - OWOSSO TWP	120,720	145,550	80,663	135,000
OP & MAINT CHRG - CALEDONIA TWSP	123,887	100,450	60,876	111,000
OP & MAINT CHRG - CORUNNA	185,017	181,425	103,446	171,500
REPLACEMENT CHRG - OWOSSO	140,122	144,625	35,503	141,500
REPLACEMENT CHRG - OWOSSO TWP	32,402	35,375	16,907	33,350
REPLACEMENT CHRG - CALEDONIA TWSP	27,508	25,850	12,873	26,000
REPLACEMENT CHRG - CORUNNA	25,968	25,850	12,444	25,000
INTEREST INCOME	11,345	5,700	3,550	6,000
MISCELLANEOUS	3,154	3,000	11,630	3,000
ESTIMATED REVENUES	1,632,499	1,667,200	753,508	1,700,050

	2015-16	2016-17	2016-17	2017-18
	ACTIVITY	ORIGINAL	ACTIVITY	REQUESTED
DESCRIPTION	ACIMIT	BUDGET	THRU 01/31/17	BUDGET
Fund 599 - WASTEWATER FUND		BODGET	111K0 01/31/17	BODGET
Dept 548-WASTEWATER OPERATIONS				
SALARIES	80,480	68,500	51,492	95,529
WAGES	297,058	327,500	182,903	309,985
OVERTIME	27,241	43,000	13,437	21,500
WAGES - TEMPORARY	6,930	30,200	5,227	7,000
UNIFORMS	4,200	4,900	4,900	4,900
ACCRUED SICK LEAVE	2,196	2,800	1,926	2,000
SOCIAL SECURITY (FICA)	31,681	33,100	19,756	33,730
HEALTH INSURANCE	80,743	93,500	21,186	96,432
DENTAL INSURANCE	4,539	5,500	2,891	5,100
OPTICAL INSURANCE	666	800	416	830
LIFE INSURANCE	1,107	1,100	705	1,200
DISABILITY INSURANCE	1,955	2,600	1,663	3,350
PHYSICALS	355	500		500
	238	400	23	200
RETIREMENT	90,042	73,000	44,424	57,200
DEFINED CONTRIBUTION	6,952	7,500	4,554	9,500
WORKERS' COMPENSATION	5,152	10,000	3,258	5,000
OPERATING SUPPLIES	8,674	15,650	5,749	13,230
SUPPLIES	9,945	12,000	12,531	15,100
CHEMICALS - IRON	33,571	36,000	18,405	40,000
CHEMICALS - POLYMER	15,308	17,500	6,163	17,500
CHEMICALS - CHLORINE	32,566	36,000	16,448	38,500
GAS & OIL	3,403	6,000	2,218	5,500
PROFESSIONAL SERVICES: ADMINISTRATIVE	14,970	18,000	3,732	78,000
SAW GRANT-WASTEWATER	1,533	1,500	147	
PROFESSIONAL SERVICES-WAMP	-	90,000	29,246	-
INSURANCE & BONDS	42,382	40,000	· –	43,000
ELECTRICITY	202,638	230,000	74,075	220,000
GAS	10,349	15,500	3,127	15,500
TELEPHONE	3,496	4,000	2,066	4,000
WATER & SEWER	2,708	3,000	1,306	3,000
REFUSE	685	800	545	1,100
BUILDING MAINTENANCE	24,608	31,000	11,964	31,000
STATIONARY EQUIPMENT	6,610	5,875	6,114	6,500
EQUIPMENT MAINTENANCE	35,258	51,000	39,283	80,000
MAINTENANCE	84,531	85,600	56,748	110,000
HHW PROGRAM	9,200	9,600	4,600	9,600
LEASE	21,780	22,500	12,705	24,000

	2015-16	2016-17	2016-17	2017-18
	ΑCTIVITY	ORIGINAL	ACTIVITY	REQUESTED
DESCRIPTION		BUDGET	THRU 01/31/17	BUDGET
MISCELLANEOUS	-	-	9,280	10,000
MEMBERSHIPS & DUES	372	675	238	1,000
EDUCATION & TRAINING	1,733	2,500	1,113	3,000
SAFETY TRAINING	-	-	-	500
GF CONTRIBUTION	176,002	211,450	72,129	211,450
DEPRECIATION EXPENSE	203,933	201,000	119,060	
TOTAL	1,587,790	1,852,050	867,874	1,635,436
Dept 901-CAPITAL OUTLAY				
COL - BUILDING IMPROVEMENTS	10,350	95,000	5,268	56,500
COL - EQUIPMENT	47,535	1,375,000	87,093	915,500
COL - EQUIPMENT	38,770		-	
TOTAL	96,655	1,470,000	92,361	972,000
TOTAL APPROPRIATIONS	1,684,445	3,322,050	960,235	2,607,436

-

FL	EET MAIN	TENANC	E FUND)	
SERVICE DESCR	IPTION		CAPITAL OU	ITLAY	
			2017-18	2018-19	2019-20
* Repair and maintain a fleet vehicles, and 97 individual s equipments.		Vehicles & Equip	452,540	222,000	27,040
 Maintain computerized data of repair costs and preventa maintenance scheduling 	100 TO 100				
* Maintain an inventory of cor used parts	nmonly				
* Prepare bid specifications for equipments.	or replacement				
Maintain Fleet Motor Pool with original equipment r maintenance and operat	nanufacturers ing guidelines.				
		Total	452,540	222,000	27,040
	STAFF	ING SUMMARY			
	CURRENT 2016-17		PROPOSED 2017-18		
Mechanics	1		2		
Total	1		2		
	Public Works &	Public Utilities Cre	ews as assigne	ed	
	BUDG	ET SUMMARY			
	ACTUAL	ADOPTED	AMENDED	PROPOSED	
	2015-16	2016-17	2016-17	2017-18	
Personnel	107,801	117,525	- 1 - 1	187,910	
Operating	302,656	347,500	÷:	166,100	
COL	6,404	352,000	÷	452,540	
Transfer				-	
Total	416,861	817,025	-	806,550	

DESCRIPTION	2015-16 ACTIVITY	2016-17 ORIGINAL BUDGET	2016-17 ACTIVITY THRU 01/31/17	2017-18 REQUESTED BUDGET
Fund 661 - FLEET MAINTENANCE FUND)			
EQUIPMENT RENTAL	708,600	700,000	322,835	700,000
SALE OF FIXED ASSETS	-	-	580	-
APPROPRIATION OF FUND BALANCE	-	117,025	-	106,550
ESTIMATED REVENUES	708,600	817,025	323,415	806,550

	2015-16 ACTIVITY	2016-17 ORIGINAL	2016-17 ACTIVITY	2017-18 REQUESTED
DESCRIPTION	ACTIVITY	BUDGET	THRU 01/31/17	BUDGET
Fund 661 - FLEET MAINTENANCE	FUND			
Dept 891-FLEET MAINTENANCE				
WAGES	53,084	60,000	25,557	113,698
OTHER COMPENSATION	10,908	14,400	8,849	-
SOCIAL SECURITY (FICA)	4,763	4,300	2,369	8,698
HEALTH INSURANCE	20,151	16,900	4,054	37,750
DENTAL INSURANCE	647	875	285	1,760
OPTICAL INSURANCE	81	125	35	250
LIFE INSURANCE	115	100	46	200
DISABILITY INSURANCE	53	-	-	53
UNEMPLOYMENT INSURANCE	22	25	-	50
RETIREMENT	16,270	19,000	9,868	22,000
DEFINED CONTRIBUTION	-	-	-	1,951
WORKERS' COMPENSATION	1,707	1,800	723	1,500
OPERATING SUPPLIES	-	2,000	575	2,000
GAS & OIL	28,090	50,000	16,798	35,000
PROFESSIONAL SERVICES: ADN	1,500	1,500	-	1,500
INSURANCE & BONDS	24,908	22,000	-	26,100
EQUIPMENT MAINTENANCE	59,554	65,000	25,985	70,000
EDUCATION & TRAINING	100	1,000	-	500
GF CONTRIBUTION	28,500	31,000	18,085	31,000
DEPRECIATION EXPENSE	160,004	175,000	92,110	-
TOTAL	410,457	465,025	205,339	354,010
Dept 901-CAPITAL OUTLAY				
COL-EQUIPMENT	6,404	352,000	22,840	452,540
TOTAL	6,404	352,000	22,840	452,540
TOTAL APPROPRIATIONS	416,861	817,025	228,179	806,550

SERVICE DESCR	IPTION	C	PERATIONAL	L PLAN 2017-1	8
ConAgra/TiAl Site-Di	istrict #3				
es financing mechanisms		*(for Cass Street p	er
develop obsolete and conta			agreement with	h TiAl Products.	
dustrial and commercial pro	openies.	*Dava	loper reimburse	d for eligible exp	oneoe
		Deve		d for engine exp	chieco
T				OUTLAY	
			<u>2017-18</u>	<u>2018-19</u>	2019-20
	STAF	Total FING SUMMA	- ARY PROPOSED	-	
	and the second second second			-	-
	CURRENT <u>2016-17</u>		PROPOSED 2017-18	-	-
	CURRENT 2016-17 Assistance	FING SUMMA	PROPOSED 2017-18 und staff		-
	CURRENT 2016-17 Assistance BUD ACTUAL	FING SUMMA from general f GET SUMMA ADOPTED	PROPOSED 2017-18 und staff RY AMENDED	PROPOSED	
	CURRENT 2016-17 Assistance BUD ACTUAL 2015-16	FING SUMMA from general f GET SUMMA ADOPTED <u>2016-17</u>	PROPOSED 2017-18 und staff	2017-18	
Admin	CURRENT 2016-17 Assistance Acsistance ACTUAL 2015-16 750	FING SUMMA from general f GET SUMMA ADOPTED 2016-17 750	PROPOSED 2017-18 und staff RY AMENDED	<u>2017-18</u> 750	
Tax Reimb	CURRENT 2016-17 Assistance BUD ACTUAL 2015-16	FING SUMMA from general f GET SUMMA ADOPTED <u>2016-17</u>	PROPOSED 2017-18 und staff RY AMENDED	2017-18	
	CURRENT 2016-17 Assistance Acsistance ACTUAL 2015-16 750	FING SUMMA from general f GET SUMMA ADOPTED 2016-17 750	PROPOSED 2017-18 und staff RY AMENDED	<u>2017-18</u> 750	

Robbins Loft-District #9 Jses financing mechanisms to edevelop obsolete and contaminated * Tax increments distributed for city administration	SERVICE DESCRIPTION	T	OP	ERATIONAL	PLAN 2017-18	
BUDGET SUMMARY 2018-19 2019-20 CURRENT PROPOSED - - 2016-17 2017-18 - - Assistance from general fund staff - - - Actual ADOPTED AMENDED PROPOSED 2015-16 2016-17 2016-17 2017-18 Admin 1,075 1,100 - 1,100 Tax Reimb - 2,275 - 1,555 COL - - - -				nents distribute	d for city adminis	stration
Event PROPOSED 2016-17 2017-18 Assistance from general fund staff SUBJEET SUMMARY ASSIStance from general fund staff SUBJEET SUMMARY ASSIStance from general fund staff SUBJEET SUMMARY ACTUAL ADOPTED AMENDED PROPOSED 2015-16 2016-17 2016-17 2017-18 Admin 1,075 1,100 1,100 Tax Reimb 2,275 0 1,555 COL - - - Transfers - - -						
STAFFING SUMMARY CURRENT PROPOSED 2016-17 2017-18 Assistance from general fund staff BUDGET SUMMARY ACTUAL ADOPTED AMENDED PROPOSED 2015-16 2016-17 2017-18 Admin 1,075 1,100 - 1,100 Tax Reimb - 2,275 - 1,555 COL - - - - Transfers - - - -				<u>2017-18</u>	<u>2018-19</u>	2019-20
CURRENT PROPOSED 2016-17 2017-18 Assistance from general fund staff BUDGET SUMMARY ACTUAL ADOPTED AMENDED PROPOSED 2015-16 2016-17 2017-18 2017-18 Admin 1,075 1,100 - 1,100 Tax Reimb - 2,275 - 1,555 COL - - - - Transfers - - - -			oan.	-	-	
2016-17 2017-18 Assistance from general fund staff BUDGET SUMMARY ACTUAL ADOPTED AMENDED PROPOSED 2015-16 2016-17 2016-17 2017-18 Admin 1,075 1,100 - 1,100 Tax Reimb - 2,275 - 1,555 COL - - - - Transfers - - - -	CLIDDI		ING SUMIWAN			
Assistance from general fund staffBUDGET SUMMARYACTUALADOPTEDAMENDEDPROPOSED2015-162016-172016-172017-18Admin1,0751,100-1,100Tax Reimb-2,275-1,555COLTransfers						
ACTUAL ADOPTED AMENDED PROPOSED 2015-16 2016-17 2016-17 2017-18 Admin 1,075 1,100 - 1,100 Tax Reimb - 2,275 - 1,555 COL - - - - Transfers - - - -	As	sistance	from general fui	nd staff		
2015-162016-172016-172017-18Admin1,0751,100-1,100Tax Reimb-2,275-1,555COLTransfers						
Admin 1,075 1,100 - 1,100 Tax Reimb - 2,275 - 1,555 COL - - - - Transfers - - - -						
Tax Reimb - 2,275 - 1,555 COL - - - - Transfers - - - -				2016-17		
COL Transfers		,075				
Transfers			2,275	-	1,000	
		1.		-		
1.000		-				

SERVICE DESCRI	PTION	0	PERATIONAL	PLAN 2017-1	18	
Capitol Bowl-Distric	t #11					
219 S. Washingto		* Reimburse city for administration				
Uses financing mechanisms to	o					
redevelop obsolete and contar	minated	* Reimburse Capitol Bowl for advances made				
industrial and commercial prop	perties.	on eligible Brownfield expenses				
				Later and		
		^ I	Begin repaymei	nt to DDA for loa	an	
		1	CAPITAL	OUTLAY		
			2017-18	2018-19	2019-20	
		- Total	0	0		
		Total		0		
				0		
	STAFF		RY	0		
	STAFF CURRENT 2016-17		RY PROPOSED <u>2017-18</u>	0		
	STAFF CURRENT 2016-17 Assistance	FING SUMMA	RY PROPOSED 2017-18 and staff			
	STAFF CURRENT 2016-17 Assistance f Assistance f BUDC ACTUAL	FING SUMMA from general fu GET SUMMAI ADOPTED	RY PROPOSED 2017-18 and staff	PROPOSED		
	STAFF CURRENT 2016-17 Assistance	FING SUMMA from general fu GET SUMMAN ADOPTED 2016-17	RY PROPOSED 2017-18 and staff	PROPOSED 2017-18		
Admin	STAFF CURRENT 2016-17 Assistance f Assistance f BUDC ACTUAL 2015-16	FING SUMMA from general fu GET SUMMAI ADOPTED 2016-17 875	RY PROPOSED 2017-18 and staff	PROPOSED 2017-18 875		
Tax Reimb	STAFF CURRENT 2016-17 Assistance f Assistance f BUDC ACTUAL	FING SUMMA from general fu GET SUMMAN ADOPTED 2016-17	RY PROPOSED 2017-18 and staff	PROPOSED 2017-18		
	STAFF CURRENT 2016-17 Assistance f Assistance f BUDC ACTUAL 2015-16	FING SUMMA from general fu GET SUMMAI ADOPTED 2016-17 875	RY PROPOSED 2017-18 and staff	PROPOSED 2017-18 875		

SERVICE DESCRI	PTION	O	PERATIONAL	PLAN 2017-18	3	
Woodard Station Loft's-E Jses financing mechanisms t edevelop obsolete and conta ndustrial and commercial pro	o minated	* Reimburse Woodard for eligible expense related to redevelopment project.				
	Ħ		CAPITAL	ΟΠΤΙ Αλ		
			2017-18	2018-19	2019-20	
		Total	0	0		
		FING SUMMA				
	CURRENT 2016-17		PROPOSED 2017-18			
		from general fu				
		GET SUMMAR	the second life is a life in the second life in the second life in the second life is a life in the second life i			
-	ACTUAL	ADOPTED	AMENDED	PROPOSED		
Admin	<u>2015-16</u> 1,000	<u>2016-17</u> 1,000	2016-17	<u>2017-18</u> 1,000		
Tax Reimb	64,863	68,700	Ler.	67,998		
COL	-	-	-			
Transfers	-	-				
riditororo		69,700		68,998		

DACIAN	VFIELD	AUTHOR	TY FUN	D #17	
SERVICE DESCRIPT	and the second			PLAN 2017-18	
Cargill Site #17 Uses financing mechanisms to build new public street to support Cargill and other commercial and industrial developments				d for city adminis	
			CAPITAL	DUTLAY	
			2017-18	2018-19	2019-20
		Land Acquisition Street ROW to Cargill, and Water Mains & Services			
		Total	÷	•	×.
	ST	AFFING SUMMAR	RY.		and the second
	CURRENT		PROPOSED		
	2016-17		<u>2017-18</u>		
	Assistar	nce from general fu	nd staff		
			V		
		UDGET SUMMAR		PROPOSED	
	ACTUAL	ADOPTED	AMENDED	PROPOSED 2017-18	
Admin	ACTUAL <u>2015-16</u>	ADOPTED <u>2016-17</u>		PROPOSED 2017-18	
Admin Tax Reimb	ACTUAL	ADOPTED <u>2016-17</u>	AMENDED		
Tax Reimb	ACTUAL <u>2015-16</u> 70	ADOPTED <u>2016-17</u> 6,700 -	AMENDED		
	ACTUAL <u>2015-16</u>	ADOPTED <u>2016-17</u> 6,700 -	AMENDED		
Tax Reimb COL	ACTUAL <u>2015-16</u> 70	ADOPTED <u>2016-17</u> 6,700 -	AMENDED		

	2015-16 ACTIVITY	2016-17 ORIGINAL	2016-17 ACTIVĮTY	2017-18 REQUESTED
DESCRIPTION		BUDGET	THRU 01/31/17	BUDGET
BROWNFIELD TAX CAPTURE				
DISTRICT#3-ConAgra/TiAL	15,178	15,900	-	16,484
DISTRICT #9-ROBBIN'S LOFT	2,785	3,375	-	2,655
DISTRICT #11-CAPITOL BOWL	1,835	2,000	-	1,663
DISTRICT #12-WOODARD LOFT	68,865	69,700	-	68,998
DISTRICT #17-CARGILL	9,452	6,700	-	-
TOTAL TAX CAPTURE	98,115	97,675	-	89,800
DONATIONS - #11 CAPITOL BOWL	8,818	8,300	-	8,813
TAXES IN LIEU - #17 CARGILL	-	-	-	215,859
OTHER FINANCING SOURCES-#17 CARGILL	-	2,095,000		
ESTMATED REVENUE-BROWNFIELD FUND	106,933	2,200,975	_	314,472

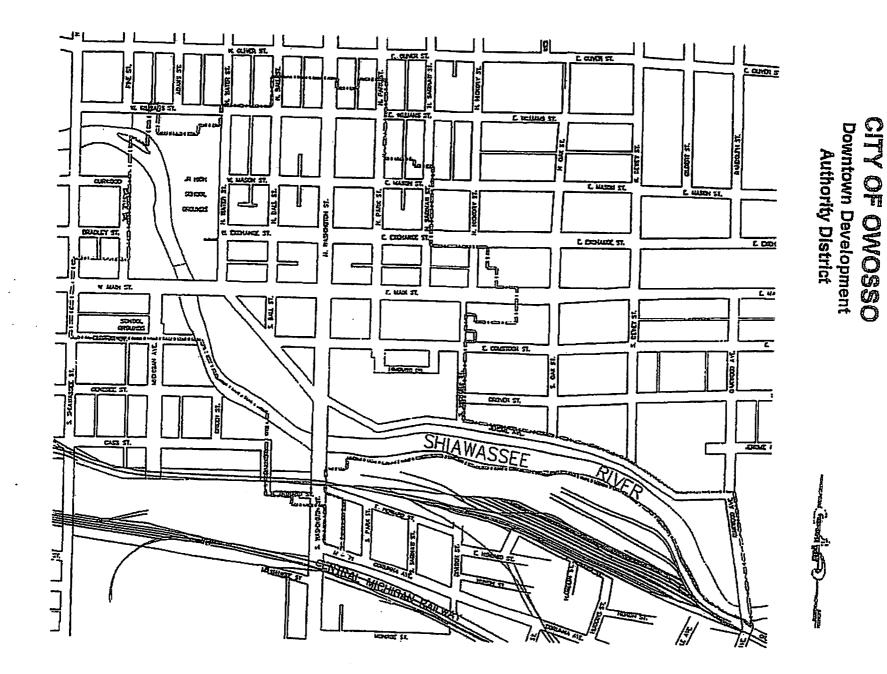
	2015-16 ACTIVITY	2016-17 ORIGINAL	2016-17 ACTIVITY	2017-18 REQUESTED
DESCRIPTION	ACHVIII	BUDGET	THRU 01/31/17	BUDGET
DISTRICT#3-ConAgra/TiAL				
PROFESSIONAL SERVICES: ADMINISTRATIVE	750	750	-	750
PRINCIPAL	10,900	14,000	-	14,000
DEVELOPER REIMBURSEMENT	1,147	1,150	-	1,734
APPROPRIATIONS - ConAgra/TiAl Site	12,797	15,900	-	16,484
DISTRICT #9-ROBBIN'S LOFT				
PROFESSIONAL SERVICES: ADMINISTRATIVE	1,075	1,100	-	1,100
DEVELOPER REIMBURSEMENT	-	2,275	-	1,555
APPROPRIATIONS-Robbins Loft	1,075	3,375		2,655
DISTRICT #11-CAPITOL BOWL				
PROFESSIONAL SERVICES: ADMINISTRATIVE	_	875	_	875
DEVELOPER REIMBURSEMENT	9,660	9,425	_	9,601
APPROPRIATIONS-Capitol Bowl	9,660	10,300		10,476
=				
DISTRICT #12-WOODARD LOFT				
PROFESSIONAL SERVICES: ADMINISTRATIVE	1,000	1,000	-	1,000
DEVELOPER REIMBURSEMENT	64,863	68,700	1	67,998
APPROPRIATIONS-Woodard Loft	65,863	69,700	1	68,998
DISTRICT #17-CARGILL				
PROFESSIONAL SERVICES: ADMINISTRATIVE	70	6,700	11,340	
CONTRACTUAL SERVICES	-	184,000	193	
LAND	-	98,000	6,285	
MAINS & HYDRANTS	23,745	717,600	278,703	
SYSTEM IMPROVEMENTS	-	1,095,400	-	
ROADS	36,617	-	104,896	
PRINCIPAL				119,859
INTEREST				96,000
DEVELOPER REIMBURSEMENT	-		-	-
=	60,432	2,101,700	401,417	215,859
TOTAL BROWNFIELD AUTH APPROPRIATIONS	149,827	2,200,975	401,418	314,472
1				(*************************************

DOWNTOWN DEVELOPMENT AUTHORITY

	the become	SERVICE DESCRIPTION			L PLAN 2017-18	
Downtown Development Authority Expenses Main Street Four Point Approach						
			goals as prioritie year beginning J 1.Revitalization a especially those 2.Design, develo	s for each of the uly 1, 2017 and and preservation which are vaca op, and impleme	anuary 20th and set the e four committees for ending June 30, 201 n of downtown proper nt. ent downtown hard-so	the fiscal 8: rties,
STAFFING SUMMARY		scape improvem			doumtou	
	CURRENT PROPOSED			communication a	and engagement with	downtow
	2016-17	2017-18	stakeholders.	teer participatio	n and engagement.	
			5.Comprehensiv			
loard	9	9				
Director	1	1				
Contractual	2	2	-			
otal	12	12		,		
		CA	PITAL OUTLAY	In the second second	0040.00	
			2017-18	2018-19	2019-20	
			<u>2017-18</u>	<u>2018-19</u>	2019-20	
			<u>2017-18</u>	<u>2018-19</u>	2019-20	
			<u>2017-18</u>			
		Total	0	0	2019-20	
		C. CALLER.	0 DGET SUMMAR	0 RY	0	
		C. CALLER.	0 DGET SUMMAR ADOPTED	0 RY AMENDED	0 PROPOSED	
		BUI	0 DGET SUMMAR ADOPTED 2016-17	0 RY	0 PROPOSED 2017-18	
		BUI Gen Services	0 DGET SUMMAF ADOPTED 2016-17 83,600	0 RY AMENDED	0 PROPOSED 2017-18 84,750	
		BUI Gen Services Organization	0 DGET SUMMAF ADOPTED 2016-17 83,600 2,500	0 RY AMENDED	0 PROPOSED <u>2017-18</u> 84,750 2,500	
		BUI Gen Services Organization Promotion	0 DGET SUMMAF ADOPTED 2016-17 83,600 2,500 8,500	0 RY AMENDED	0 PROPOSED 2017-18 84,750 2,500 8,500	
		BUI Gen Services Organization Promotion Design	0 DGET SUMMAR ADOPTED 2016-17 83,600 2,500 8,500 8,500 8,000	0 RY AMENDED	0 PROPOSED 2017-18 84,750 2,500 8,500 8,000	
		BUI Gen Services Organization Promotion Design Economic	0 DGET SUMMAR ADOPTED 2016-17 83,600 2,500 8,500 8,500 8,000 1,500	0 RY AMENDED	0 PROPOSED 2017-18 84,750 2,500 8,500 8,500 8,000 1,500	
		BUI Gen Services Organization Promotion Design Economic Transfers	0 DGET SUMMAF ADOPTED 2016-17 83,600 2,500 8,500 8,500 8,000 1,500 9,000	0 RY AMENDED	0 PROPOSED 2017-18 84,750 2,500 8,500 8,500 8,000 1,500 9,000	
		BUI Gen Services Organization Promotion Design Economic	0 DGET SUMMAR ADOPTED 2016-17 83,600 2,500 8,500 8,500 8,000 1,500	0 RY AMENDED	0 PROPOSED 2017-18 84,750 2,500 8,500 8,500 8,000 1,500	

	2016-17	2016-17	2017-18
	ORIGINAL	ACTIVITY	REQUESTED
DESCRIPTION	BUDGET	THRU 01/31/17	BUDGET
Fund 296 - DOWNTOWN DEVELOPMENT AU	THORITY		
GENERAL PROPERTY TAX	28,300	-	30,445
LOCAL COMMUNITY STABILZATION SHARE	19,550	-	19,550
TAX INCREMENTAL FINANCING	169,750	-	-
OTHER FINANCING SOURCES	-	-	
ESTIMATED REVENUE - CDBG	217,600	-	49,995

	2016-17 ORIGINAL	2016-17 ACTIVITY	2017-18 REQUESTED
DESCRIPTION	BUDGET	THRU 01/31/17	BUDGET
Fund 296 - DOWNTOWN DEVELOPME	NT AUTHORITY		0 0 0 0 0 0 0 0 0 0 0 0 0 0 0 0 0 0 0
Dept 200-GEN SERVICES			
OPERATING SUPPLIES	2,000	1,004	1,500
CONTRACTUAL SERVICES	3,100	3,000	3,100
MAINTENANCE	21,000	13,895	21,000
MEMBERSHIPS & DUES	1,000	489	1,000
EDUCATION & TRAINING	1,500	650	1,500
MANAGER WAGES	55,000	32,492	56,650
TOTAL GENERAL SERVICES	83,600	51,530	84,750
Dept 695-ORGANIZATION	2,500	-	2,500
Dept 696-PROMOTION	8,500	17,430	8,500
Dept 697-DESIGN	8,000	9,760	8,000
Dept 698-ER	1,500	370	1,500
Dept 901-CAPITAL OUTLAY	9,000	3,536	9,000
Dept 966-TRANSFERS OUT	75,400	18,034	75,400
TOTAL APPROPRIATIONS	188,500	100,660	189,650



SERVICE DESCRI		PROJECTS-STREETS OPERATIONAL PLAN 2017-18				
Account for the constructi		* Street and other ROW Improvements as outlined in the				
improvements funded by	Tel a construction	Capital Outlay				
				e recovered through		
that often occur over mu	lupie	*Approximately 40% of costs will be recovered through special assessments CAPITAL OUTLAY				
fiscal years						
MAJOR STREETS		2017-18	2018-19	2019-20		
	wort	1,080,000	2010-10	2010 20		
Chipman St South to Stev		714,400				
Stewart St. S.Chestnut to S		113,100				
N. Chipman - Oliver to King		93,800				
N. Chipman - Willow Sprng						
Oliver St N.Washington to	Oak	1,077,000	997,000			
Oliver St Oak to Gould	M 50					
W. Stewart St Cedar to S			397,800			
W. Howard St Washingto			297,000	276 000		
North St N.M-52 to Wash				276,000 350,700		
North St Hickory to Gould						
Dewey St Main to King				831,800		
Cedar St South to Hampt	The second s		1 001 000	351,000		
	Total-Major	3,078,300	1,691,800	276,000		
OGAL OTDEETC		2017-18	2018-19	2019-20		
LOCAL STREETS		178,000	2010-10	2010 20		
Center St King to North		178,000	104,000			
Olmstead St West to N.C			113,600			
Harding St N.Chipman to			116,000			
Hanover St Harding to N.			444,700			
W. Williams St N.M52 to						
Summit St Abbott to Rube	elman		143,200	201 200		
7th St Oliver to North				201,800		
Clark St Oliver to King				76,000		
Ryan St Chipman to Ceda				353,400		
Palmer St Gute to Prindle				49,100		
	Total-Local	178,000	921,500	680,300		
	Grand Total	3,256,300	2,613,300	956,300		
		TAFFING SUMM				
		General City Staff	ing			
	Ē	BUDGET SUMMA				
	ACTUAL	ADOPTED	AMENDED	PROPOSED		
	2015-16	2016-17	2016-17	2017-18		
Other	850	850		15,000		
CIP-Streets	-		-	3,256,300		
Total	-	⊂ i c	1997 - 19	-		
	850	850		3,271,300		

	2015-16	2016-17	2016-17	2017-18
	ACTIVITY	ORIGINAL	ACTIVITY	REQUESTED
DESCRIPTION		BUDGET	THRU 01/31/17	BUDGET
CAPITAL PROJECTS-STREET PROGRAM				
INTEREST INCOME	327	-	158	-
TRANSFER FROM MAJOR ROADS				375,000
OTHER FINANCING SOURCES	-	-	-	6,840,900
APPROPRIATION OF FUND BALANCE	-	850	-	-
ESTIMATED REVENUES	327	850	158	7,215,900

	2015-16 ACTIVITY	2016-17 ORIGINAL	2016-17 ACTIVITY	2017-18 REQUESTED
DESCRIPTION	*************	BUDGET	THRU 01/31/17	BUDGET
CAPITAL PROJECTS-STREETS Dept 270-ADMINISTRATIVE PROFESSIONAL SERVICES: ADMINISTRATIVE	850	850	-	15,000
TOTAL	850	850	-	15,000
Dept 901-CAPITAL OUTLAY				
STREET IMPROVEMENTS	-	-	-	3,256,300
TOTAL	-	-	-	3,256,300
ESTIMATED APPROPRIATIONS	850	850	-	3,271,300